Teen Motor Vehicle Accidents

Warren County, Tennessee



Between 2011 and 2015, Tennessee teens were involved in 205,326 motor vehicle crashes*. That's over 112 per day!

What happened with teens in Warren County from 2011 to 2015?



1233 crashes involving teens*



336 crash-related ED visits†



1/ crash-related hospitalizations†

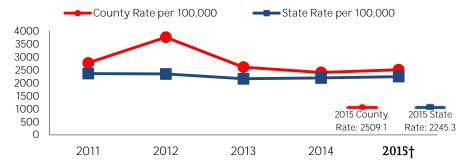


7
teen deaths due to
crashes†

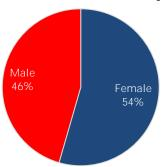
Warren County ranked 75th out of 95 counties for teen crashes and ranked 61st lowest for crash-related ED visits based on 5-year average rates

Teen crash-related emergency department statistics in Warren County†

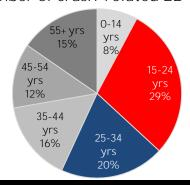




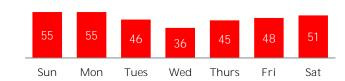
More teen females were seen in the ED for crash-related injuries



Teens and young adults have the greatest number of crash-related ED visits



ED Visits for Teen Crashes by Day of the Week in Warren County



Number of Warren County High Schools participating in ReduceTNCrashes.Org

What Can You Do?

- Get your school involved in ReduceTNCrashes.Org!
- Provide graduated drivers license (GDL) education to teen drivers and parents

- Display safe driving signs at your school
- Conduct a teen safe driving program such as Battle of the Belt or Checkpoints™

Data Sources:

*Tennessee Department of Safety and Homeland Secutiry, Research, Planning, & Development, TITAN Database; Data ages 15-20 †Tennessee Department of Health, Division of Policy, Planning, & Assessment, Office of Health Statistics; Data ages 15-19, 2015 data is partially ICD-10, thus codes may not translate perfectly



Tennessee Highway Safety Office, ReduceTNCrashes.Org