Teen Motor Vehicle Accidents

Marion County, Tennessee



Between 2011 and 2015, Tennessee teens were involved in 205,326 motor vehicle crashes*. That's over 112 per day!

What happened with teens in Marion County from 2011 to 2015?



teens*

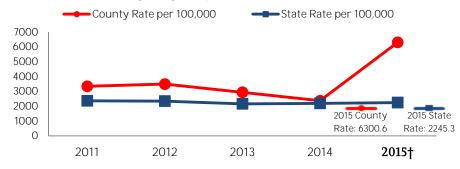
265 crash-related ED visits† 15 crash-related hospitalizations†



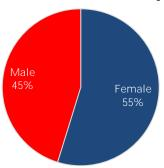
Marion County ranked 46th out of 95 counties for teen crashes and ranked 81st lowest for crash-related ED visits based on 5-year average rates

Teen crash-related emergency department statistics in Marion County†

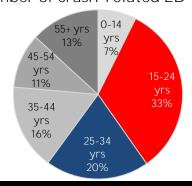




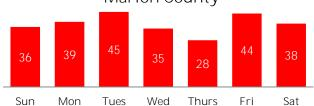
More teen females were seen in the ED for crash-related injuries



Teens and young adults have the greatest number of crash-related ED visits



ED Visits for Teen Crashes by Day of the Week in Marion County



Number of Marion County High Schools participating in ReduceTNCrashes.Org

What Can You Do?

- Get your school involved in ReduceTNCrashes.Org!
- Provide graduated drivers license (GDL) education to teen drivers and parents

- Display safe driving signs at your school
- Conduct a teen safe driving program such as Battle of the Belt or Checkpoints™

Data Sources:

*Tennessee Department of Safety and Homeland Secutiry, Research, Planning, & Development, TITAN Database; Data ages 15-20 †Tennessee Department of Health, Division of Policy, Planning, & Assessment, Office of Health Statistics; Data ages 15-19, 2015 data is partially ICD-10, thus codes may not translate perfectly

Tennessee Highway Safety Office, ReduceTNCrashes.Org

