Teen Motor Vehicle Accidents

Bradley County, Tennessee



Between 2011 and 2015, Tennessee teens were involved in 205,326 motor vehicle crashes*. That's over 112 per day!

What happened with teens in Bradley County from 2011 to 2015?



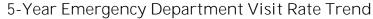


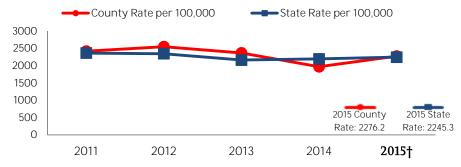




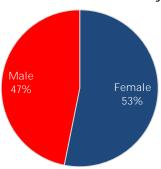
Bradley County ranked 90th out of 95 counties for teen crashes and ranked 26th lowest for crash-related ED visits based on 5-year average rates

Teen crash-related emergency department statistics in Bradley County†

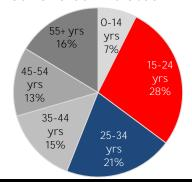




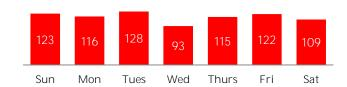
More teen females were seen in the ED for crash-related injuries



Teens and young adults have the greatest number of crash-related ED visits



ED Visits for Teen Crashes by Day of the Week in Bradley County



Number of Bradley County High Schools participating in ReduceTNCrashes.Org

What Can You Do?

- Get your school involved in ReduceTNCrashes.Org!
- Provide graduated drivers license (GDL) education to teen drivers and parents

- Display safe driving signs at your school
- Conduct a teen safe driving program such as Battle of the Belt or Checkpoints™

Data Sources:

*Tennessee Department of Safety and Homeland Secutiry, Research, Planning, & Development, TITAN Database; Data ages 15-20 †Tennessee Department of Health, Division of Policy, Planning, & Assessment, Office of Health Statistics; Data ages 15-19, 2015 data is partially ICD-10, thus codes may not translate perfectly Tennessee Highway Safety Office, ReduceTNCrashes.Org

