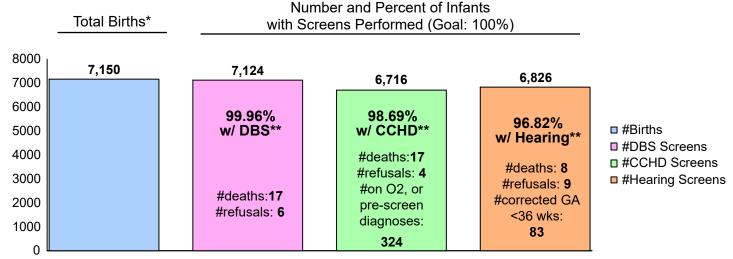
Tennessee Newborn Screening Program Report for STATE OF TENNESSEE (Hospitals Only)

Tennessee State Law (TCA 68-5-401) <u>requires</u> that all infants born in the State of Tennessee receive screening for certain conditions using a dried blood spot (DBS) screen, for critical congenital heart disease (CCHD) using pulse oximetry and for congenital hearing loss via hearing screening. Contact us with any questions: 615-532-8462.

Screens Performed for Date of BIRTH Range: 10/1/2022 - 10/31/2022

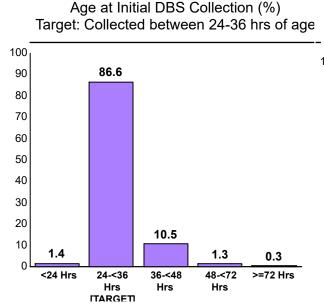


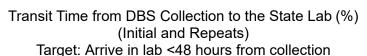
^{*}Total births include number of infants born in Tennessee hospitals. Screens could have been performed in a facility other than the birth hospital.

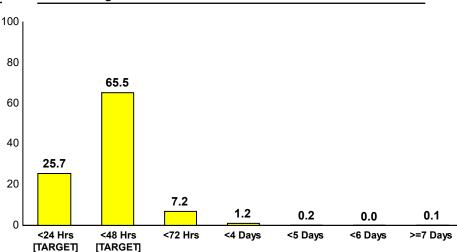
Unsatisfactory Specimen Rate for Date of COLLECTION Range: 10/1/2022 - 10/31/2022

The unsatisfactory specimen rate of the DBS submitted for the State (hospitals only): 2.27% (Goal <1%)

Age at Collection and Transit Time Rates for Date of COLLECTION Range: 10/1/2022 - 10/31/2022







Report Run: 12/1/2022

^{**}Excludes births without a screen due to death within two days of birth, refusal, on O2, echoed, or pre-screen diagnosis. Babies with

Tennessee Department of Health **Newborn Screening Program**

Performance Data by Facility 10/1/2022 - 10/31/2022

Name of Birthing or Submitting Facility	Number of Births*	Critical Congenital Heart Disease (CCHD) Screen (Target 100%)*	CCHD Screen Excluding Deaths, Refusals, Echoed, On O2 and Pre-screen Diagnosis	Hearing Screen (Target 100%)*	Hearing Screen Excluding Deaths, Refusals and Corrected Gestational Age <36 wks	Dried Blood Spot (DBS) Screen (Target 100%)*	DBS Screen Excluding Deaths and Refusals	Number of DBS Specimens**	Unsatisfactory DBS Specimen (Target <1%)**	DBS Collected 24-36 hrs of Age (Target 100%)+	DBS Transit Time <48 Hrs from Collection (Target 100%)++
All Tennessee Facilities	7,150	93.9%	98.7%	95.5%	96.8%	99.6%	100.0%	7,263	2.27%	86.6%	91.2%
Athens Reg. Med Ctr	24	100.0%	100.0%	95.8%	95.8%	95.8%	100.0%	25	0.00%	4.3%	100.0%
Ballad Health Bristol Reg. Med Ctr	120	97.5%	100.0%	100.0%	100.0%	100.0%	100.0%	114	0.00%	96.6%	62.7%
Baptist Mem Hosp-Union City	39	69.2%	69.2%	92.3%	92.3%	97.4%	97.4%	41	4.88%	95.0%	100.0%
Baptist Memorial Hosp Memphis	446	95.7%	100.0%	94.2%	95.9%	100.0%	100.0%	447	1.34%	94.0%	98.4%
Baptist Memorial Hosp-Tipton	31	100.0%	100.0%	100.0%	100.0%	100.0%	100.0%	27	0.00%	93.1%	69.0%
Blanchfield Army Community Hosp	119	96.6%	99.1%	100.0%	100.0%	100.0%	100.0%	126	1.59%	99.2%	89.8%
Blount Memorial Hosp	46	97.8%	100.0%	97.8%	97.8%	100.0%	100.0%	48	2.08%	96.0%	92.0%
Cookeville Reg. Medical	116	96.6%	100.0%	100.0%	100.0%	100.0%	100.0%	113	0.88%	96.5%	87.7%
Cumberland Med Ctr	60	95.0%	98.3%	98.3%	98.3%	100.0%	100.0%	56	0.00%	87.1%	98.4%
East Tn Children's Hosp								114	2.63%		90.4%
Erlanger East Women's Services	255	95.7%	98.0%	96.9%	96.9%	100.0%	100.0%	258	1.16%	95.3%	99.2%
Erlanger Med Ctr	197	86.3%	97.1%	87.8%	94.0%	100.0%	100.0%	200	1.00%	82.7%	91.7%
Franklin Woods Community Hosp	146	97.3%	100.0%	100.0%	100.0%	100.0%	100.0%	143	2.80%	98.6%	99.3%
Ft Sanders Reg. Med Ctr	270	94.8%	97.7%	85.9%	87.2%	99.6%	100.0%	242	0.00%	98.0%	99.2%
Greeneville Community Hosp East	31	87.1%	100.0%	100.0%	100.0%	100.0%	100.0%	28	0.00%	100.0%	100.0%
Hardin Med Ctr	23	100.0%	100.0%	100.0%	100.0%	100.0%	100.0%	21	0.00%	100.0%	76.2%
Hendersonville Med Ctr	77	98.7%	100.0%	100.0%	100.0%	100.0%	100.0%	78	1.28%	93.6%	98.7%
Henry County Med Ctr	36	97.2%	100.0%	97.2%	100.0%	100.0%	100.0%	36	2.78%	97.3%	70.3%
Indian Path Community Hosp	78	100.0%	100.0%	100.0%	100.0%	100.0%	100.0%	79	1.27%	97.5%	65.0%
Jackson-Madison Co Gen Hosp	292	85.3%	92.6%	96.2%	98.3%	99.3%	100.0%	281	1.42%	97.9%	93.7%
Johnson City Med Ctr	110	71.8%	100.0%	91.8%	97.1%	98.2%	100.0%	67	2.99%	100.0%	83.6%
Johnson City Med Ctr-Nicu								60	3.33%		55.0%
Lebonheur Children's Hosp								11	9.09%		90.9%
Leconte Med Ctr	51	100.0%	100.0%	100.0%	100.0%	100.0%	100.0%	47	0.00%	90.0%	96.0%
Lincoln Med Ctr	25	100.0%	100.0%	100.0%	100.0%	100.0%	100.0%	24	4.17%	100.0%	87.5%
Livingston Reg. Hosp	34	91.2%	100.0%	94.1%	94.1%	100.0%	100.0%	28	7.14%	86.7%	96.9%

^{*}Reported by birthing facility based on date of BIRTH. Screens could have been performed in a facility other than the birth hospital.

**Reported by submitting facility based on date of COLLECTION of the specimen submitted. Excluded specimens collected < 24 hours of age.

+Reported by submitting facility based on date of COLLECTION of the 1st specimen submitted for an infant. Excluded records missing information on age at collection.

++Reported by submitting facility based on date of COLLECTION. Included initial specimen and repeats. Excluded records missing information on transit time.

⁻⁻ No births reported. Vanderbilt NICU births were listed under Vanderbilt University Medical Center, Johnson City Medical Center NICU births were listed under Johnson City Medical Center. East Tennessee Children's Hospital and LeBonheur Children's Hospital are not birthing hospitals, therefore, no births were reported.

[^] No specimens collected.

Tennessee Department of Health **Newborn Screening Program**

Performance Data by Facility 10/1/2022 - 10/31/2022

Name of Birthing or Submitting Facility	Number of Births*	Critical Congenital Heart Disease (CCHD) Screen (Target 100%)*	CCHD Screen Excluding Deaths, Refusals, Echoed, On O2 and Pre-screen Diagnosis	Hearing Screen (Target 100%)*	Hearing Screen Excluding Deaths, Refusals and Corrected Gestational Age <36 wks	Dried Blood Spot (DBS) Screen (Target 100%)*	DBS Screen Excluding Deaths and Refusals	Number of DBS Specimens**	Unsatisfactory DBS Specimen (Target <1%)**	DBS Collected 24-36 hrs of Age (Target 100%)+	DBS Transit Time <48 Hrs from Collection (Target 100%)++
Maury Reg. Hosp	124	96.8%	99.2%	99.2%	99.2%	100.0%	100.0%	130	0.77%	74.4%	99.2%
Methodist Healthcare-Germantown	371	96.0%	99.4%	97.0%	99.4%	100.0%	100.0%	377	0.80%	94.4%	96.6%
Methodist Hosp-South	58	96.6%	98.2%	98.3%	100.0%	98.3%	100.0%	58	3.45%	98.3%	82.8%
Methodist Med Ctr Oak Ridge	35	100.0%	100.0%	100.0%	100.0%	100.0%	100.0%	35	2.86%	97.2%	97.2%
Metro Nashville General Hosp	34	97.1%	97.1%	100.0%	100.0%	100.0%	100.0%	36	2.78%	94.6%	86.5%
Morristown-Hamblen Healthcare	68	95.6%	95.6%	98.5%	98.5%	97.1%	98.5%	61	0.00%	96.7%	98.4%
Northcrest Med Ctr	5	80.0%	100.0%	100.0%	100.0%	100.0%	100.0%	4	0.00%	80.0%	80.0%
Park Ridge East Hosp	174	97.7%	100.0%	97.7%	98.8%	100.0%	100.0%	174	1.15%	93.6%	65.3%
Parkwest Med Ctr	170	98.8%	98.8%	98.2%	98.2%	100.0%	100.0%	164	0.61%	97.6%	99.4%
Reg. Med Ctr At Memphis	191	85.3%	100.0%	84.8%	91.5%	99.0%	100.0%	199	7.04%	81.7%	69.6%
Riverview Reg. Med Ctr	10	100.0%	100.0%	100.0%	100.0%	100.0%	100.0%	10	0.00%	100.0%	100.0%
Southern Tn Reg. Health - Lawrenceburg	20	95.0%	100.0%	100.0%	100.0%	100.0%	100.0%	18	0.00%	100.0%	66.7%
Southern Tn Reg. Health - Pulaski	15	93.3%	93.3%	93.3%	93.3%	100.0%	100.0%	15	0.00%	100.0%	80.0%
Southern Tn Reg. Health - Winchester	65	96.9%	98.4%	96.9%	96.9%	100.0%	100.0%	65	1.54%	98.5%	54.5%
St Francis Hosp	161	95.0%	96.8%	99.4%	100.0%	100.0%	100.0%	156	1.92%	96.8%	98.7%
St Francis Hosp - Bartlett	1	0.0%		0.0%		100.0%	100.0%	۸	٨		^
St. Thomas Midtown	593	96.8%	99.3%	97.8%	99.1%	100.0%	100.0%	602	2.66%	55.8%	95.4%
St. Thomas River Park Hosp	38	97.4%	100.0%	97.4%	100.0%	97.4%	100.0%	38	0.00%	97.4%	100.0%
St. Thomas Rutherford Hosp	271	97.4%	98.9%	96.3%	96.7%	100.0%	100.0%	268	1.87%	84.0%	97.8%
Stonecrest Med Ctr	136	89.7%	99.2%	94.9%	96.3%	96.3%	100.0%	129	1.55%	61.5%	74.6%
Sumner Reg. Med Ctr	49	95.9%	100.0%	100.0%	100.0%	100.0%	100.0%	47	2.13%	100.0%	89.4%
Sweetwater Hosp Assoc	33	100.0%	100.0%	97.0%	97.0%	100.0%	100.0%	33	0.00%	97.1%	94.1%
Tennova Healthcare Newport Med Ctr	13	100.0%	100.0%	100.0%	100.0%	100.0%	100.0%	14	0.00%	100.0%	78.6%
Tennova Healthcare-Clarksville	177	96.0%	100.0%	99.4%	100.0%	100.0%	100.0%	182	3.30%	98.4%	89.1%
Tennova Healthcare-Cleveland	53	96.2%	100.0%	98.1%	100.0%	98.1%	100.0%	54	0.00%	25.9%	96.3%
Tennova North Knoxville Med Ctr	55	98.2%	98.2%	90.9%	90.9%	100.0%	100.0%	48	2.08%	90.6%	79.2%
The Farm Midwifery Center	3	66.7%	66.7%	33.3%	33.3%	66.7%	66.7%	۸	۸		۸

^{*}Reported by birthing facility based on date of BIRTH. Screens could have been performed in a facility other than the birth hospital.

**Reported by submitting facility based on date of COLLECTION of the specimen submitted. Excluded specimens collected < 24 hours of age.

+Reported by submitting facility based on date of COLLECTION of the 1st specimen submitted for an infant. Excluded records missing information on age at collection.

++Reported by submitting facility based on date of COLLECTION. Included initial specimen and repeats. Excluded records missing information on transit time.

⁻⁻ No births reported. Vanderbilt NICU births were listed under Vanderbilt University Medical Center, Johnson City Medical Center NICU births were listed under Johnson City Medical Center. East Tennessee Children's Hospital and LeBonheur Children's Hospital are not birthing hospitals, therefore, no births were reported.

[^] No specimens collected.

Tennessee Department of Health **Newborn Screening Program**

Performance Data by Facility 10/1/2022 - 10/31/2022

Name of Birthing or Submitting Facility	Number of Births*	Critical Congenital Heart Disease (CCHD) Screen (Target 100%)*	CCHD Screen Excluding Deaths, Refusals, Echoed, On O2 and Pre-screen Diagnosis	Hearing Screen (Target 100%)*	Hearing Screen Excluding Deaths, Refusals and Corrected Gestational Age <36 wks	Dried Blood Spot (DBS) Screen (Target 100%)*	DBS Screen Excluding Deaths and Refusals	Number of DBS Specimens**	Unsatisfactory DBS Specimen (Target <1%)**	DBS Collected 24-36 hrs of Age (Target 100%)+	DBS Transit Time <48 Hrs from Collection (Target 100%)++
Tristar Centennial Med Ctr	296	90.2%	100.0%	92.9%	95.8%	99.3%	100.0%	312	5.13%	50.3%	95.6%
Tristar Horizon Med Ctr	54	92.6%	100.0%	38.9%	38.9%	100.0%	100.0%	52	0.00%	90.4%	71.7%
Tristar Summit Med Ctr	104	97.1%	100.0%	90.4%	91.3%	100.0%	100.0%	104	1.92%	92.2%	97.1%
Ut Med Ctr	382	92.1%	98.3%	96.6%	98.7%	99.2%	100.0%	384	9.38%	87.9%	93.3%
Vanderbilt Birth Center	28	100.0%	100.0%	100.0%	100.0%	100.0%	100.0%	26	0.00%	52.0%	100.0%
Vanderbilt Tullahoma Harton Hospital	50	100.0%	100.0%	98.0%	98.0%	100.0%	100.0%	50	4.00%	98.0%	94.0%
Vanderbilt University Hosp	448	89.1%	98.8%	98.9%	99.3%	99.8%	100.0%	380	0.53%	99.7%	93.4%
Vanderbilt University Hosp-Nicu								85	3.53%		96.6%
Vanderbilt Wilson County Hosp	41	90.2%	97.4%	100.0%	100.0%	100.0%	100.0%	46	2.17%	97.8%	68.8%
West Tn Healthcare Dyersburg Hosp	33	97.0%	100.0%	100.0%	100.0%	100.0%	100.0%	33	9.09%	100.0%	100.0%
West Tn Healthcare Volunteer Hosp	23	100.0%	100.0%	100.0%	100.0%	100.0%	100.0%	23	4.35%	65.2%	91.3%
Williamson Med Ctr	142	98.6%	100.0%	85.9%	85.9%	100.0%	100.0%	137	0.00%	89.9%	98.6%

^{*}Reported by birthing facility based on date of BIRTH. Screens could have been performed in a facility other than the birth hospital.

**Reported by submitting facility based on date of COLLECTION of the specimen submitted. Excluded specimens collected < 24 hours of age.

+Reported by submitting facility based on date of COLLECTION of the 1st specimen submitted for an infant. Excluded records missing information on age at collection.

++Reported by submitting facility based on date of COLLECTION. Included initial specimen and repeats. Excluded records missing information on transit time.

⁻⁻ No births reported. Vanderbilt NICU births were listed under Vanderbilt University Medical Center, Johnson City Medical Center NICU births were listed under Johnson City Medical Center. East Tennessee Children's Hospital and LeBonheur Children's Hospital are not birthing hospitals, therefore, no births were reported.

[^] No specimens collected.