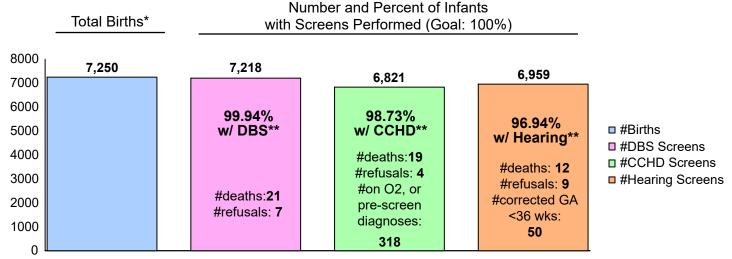
# Tennessee Newborn Screening Program Report for STATE OF TENNESSEE (Hospitals Only)

Tennessee State Law (TCA 68-5-401) <u>requires</u> that all infants born in the State of Tennessee receive screening for certain conditions using a dried blood spot (DBS) screen, for critical congenital heart disease (CCHD) using pulse oximetry and for congenital hearing loss via hearing screening. Contact us with any questions: 615-532-8462.

#### Screens Performed for Date of BIRTH Range: 11/1/2022 - 11/30/2022

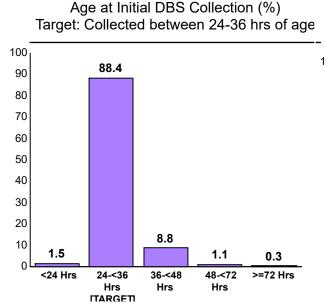


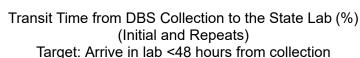
<sup>\*</sup>Total births include number of infants born in Tennessee hospitals. Screens could have been performed in a facility other than the birth hospital.

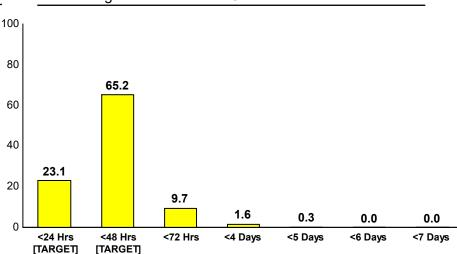
#### Unsatisfactory Specimen Rate for Date of COLLECTION Range: 11/1/2022 - 11/30/2022

The unsatisfactory specimen rate of the DBS submitted for the State (hospitals only): 1.75% (Goal <1%)

#### Age at Collection and Transit Time Rates for Date of COLLECTION Range: 11/1/2022 - 11/30/2022







Report Run: 1/5/2023

<sup>\*\*</sup>Excludes births without a screen due to death within two days of birth, refusal, on O2, echoed, or pre-screen diagnosis. Babies with

# Tennessee Department of Health **Newborn Screening Program**

#### Performance Data by Facility 11/1/2022 - 11/30/2022

Name of Birthing or Submitting Facility	Number of Births*	Critical Congenital Heart Disease (CCHD) Screen (Target 100%)*	CCHD Screen Excluding Deaths, Refusals, Echoed, On O2 and Pre-screen Diagnosis	Hearing Screen (Target 100%)*	Hearing Screen Excluding Deaths, Refusals and Corrected Gestational Age <36 wks	Dried Blood Spot (DBS) Screen (Target 100%)*	DBS Screen Excluding Deaths and Refusals	Number of DBS Specimens**	Unsatisfactory DBS Specimen (Target <1%)**	DBS Collected 24-36 hrs of Age (Target 100%)+	DBS Transit Time <48 Hrs from Collection (Target 100%)++
All Tennessee Facilities	7,250	94.1%	98.7%	96.0%	96.9%	99.6%	99.9%	7,216	1.75%	88.4%	88.3%
Athens Reg. Med Ctr	26	96.2%	96.2%	96.2%	96.2%	100.0%	100.0%	24	4.17%	64.0%	92.0%
Ballad Health Bristol Reg. Med Ctr	126	96.0%	100.0%	100.0%	100.0%	100.0%	100.0%	120	4.17%	96.8%	56.5%
Baptist Mem Hosp-Union City	47	93.6%	93.6%	89.4%	89.4%	100.0%	100.0%	46	0.00%	93.3%	97.8%
Baptist Memorial Hosp Memphis	429	95.1%	99.8%	97.0%	97.7%	100.0%	100.0%	424	0.94%	93.2%	94.4%
Baptist Memorial Hosp-Tipton	29	100.0%	100.0%	100.0%	100.0%	100.0%	100.0%	29	0.00%	93.5%	80.6%
Blanchfield Army Community Hosp	105	97.1%	99.0%	100.0%	100.0%	100.0%	100.0%	103	0.00%	100.0%	92.2%
Blount Memorial Hosp	48	100.0%	100.0%	100.0%	100.0%	100.0%	100.0%	45	2.22%	100.0%	86.7%
Cookeville Reg. Medical	108	99.1%	100.0%	100.0%	100.0%	100.0%	100.0%	103	0.97%	96.2%	71.2%
Cumberland Med Ctr	60	100.0%	100.0%	100.0%	100.0%	100.0%	100.0%	59	0.00%	100.0%	91.5%
East Tn Children's Hosp								97	1.03%		81.4%
Erlanger East Women's Services	245	97.6%	98.8%	96.7%	96.7%	100.0%	100.0%	237	0.84%	94.9%	97.5%
Erlanger Med Ctr	193	80.3%	91.7%	91.7%	94.7%	97.9%	100.0%	208	1.92%	77.7%	85.3%
Franklin Woods Community Hosp	124	97.6%	99.2%	100.0%	100.0%	100.0%	100.0%	124	2.42%	100.0%	87.1%
Ft Sanders Reg. Med Ctr	278	94.2%	97.4%	91.7%	92.7%	100.0%	100.0%	254	1.97%	91.7%	94.6%
Greeneville Community Hosp East	25	96.0%	100.0%	100.0%	100.0%	100.0%	100.0%	22	4.55%	100.0%	100.0%
Hardin Med Ctr	25	96.0%	96.0%	100.0%	100.0%	100.0%	100.0%	26	3.85%	96.2%	70.4%
Hendersonville Med Ctr	88	96.6%	100.0%	100.0%	100.0%	100.0%	100.0%	89	3.37%	96.6%	97.8%
Henry County Med Ctr	42	97.6%	100.0%	97.6%	97.6%	100.0%	100.0%	43	2.33%	100.0%	88.6%
Indian Path Community Hosp	68	95.6%	100.0%	100.0%	100.0%	100.0%	100.0%	61	0.00%	95.3%	76.6%
Jackson-Madison Co Gen Hosp	297	89.6%	96.7%	96.0%	97.3%	100.0%	100.0%	294	1.70%	98.6%	85.5%
Johnson City Med Ctr	99	87.9%	98.9%	97.0%	98.0%	100.0%	100.0%	70	2.86%	100.0%	85.7%
Johnson City Med Ctr-Nicu								45	0.00%		47.8%
Lebonheur Children's Hosp								9	0.00%		88.9%
Leconte Med Ctr	63	100.0%	100.0%	98.4%	98.4%	100.0%	100.0%	63	1.59%	95.2%	88.9%
Lincoln Med Ctr	27	92.6%	96.2%	92.6%	96.2%	100.0%	100.0%	25	8.00%	88.5%	89.7%
Livingston Reg. Hosp	28	89.3%	100.0%	89.3%	100.0%	89.3%	100.0%	24	8.33%	100.0%	83.3%

<sup>\*</sup>Reported by birthing facility based on date of BIRTH. Screens could have been performed in a facility other than the birth hospital.

\*\*Reported by submitting facility based on date of COLLECTION of the specimen submitted. Excluded specimens collected < 24 hours of age.

+Reported by submitting facility based on date of COLLECTION of the 1st specimen submitted for an infant. Excluded records missing information on age at collection.

++Reported by submitting facility based on date of COLLECTION. Included initial specimen and repeats. Excluded records missing information on transit time.

<sup>--</sup> No births reported. Vanderbilt NICU births were listed under Vanderbilt University Medical Center, Johnson City Medical Center NICU births were listed under Johnson City Medical Center. East Tennessee Children's Hospital and LeBonheur Children's Hospital are not birthing hospitals, therefore, no births were reported.

<sup>^</sup> No specimens collected.

# Tennessee Department of Health **Newborn Screening Program**

Performance Data by Facility 11/1/2022 - 11/30/2022

Name of Birthing or Submitting Facility	Number of Births*	Critical Congenital Heart Disease (CCHD) Screen (Target 100%)*	CCHD Screen Excluding Deaths, Refusals, Echoed, On O2 and Pre-screen Diagnosis	Hearing Screen (Target 100%)*	Hearing Screen Excluding Deaths, Refusals and Corrected Gestational Age <36 wks	Dried Blood Spot (DBS) Screen (Target 100%)*	DBS Screen Excluding Deaths and Refusals	Number of DBS Specimens**	Unsatisfactory DBS Specimen (Target <1%)**	DBS Collected 24-36 hrs of Age (Target 100%)+	DBS Transit Time <48 Hrs from Collection (Target 100%)++
Maury Reg. Hosp	141	90.8%	100.0%	100.0%	100.0%	100.0%	100.0%	134	0.00%	85.9%	96.3%
Methodist Healthcare-Germantown	371	93.3%	100.0%	98.1%	98.9%	99.2%	100.0%	372	0.54%	89.3%	93.6%
Methodist Hosp-South	58	96.6%	96.6%	100.0%	100.0%	100.0%	100.0%	51	1.96%	100.0%	88.2%
Methodist Med Ctr Oak Ridge	42	97.6%	100.0%	97.6%	97.6%	100.0%	100.0%	36	8.33%	92.1%	94.7%
Metro Nashville General Hosp	36	97.2%	97.2%	100.0%	100.0%	100.0%	100.0%	37	5.41%	100.0%	86.5%
Morristown-Hamblen Healthcare	71	95.8%	95.8%	95.8%	95.8%	98.6%	100.0%	70	1.43%	98.6%	100.0%
Northcrest Med Ctr	5	80.0%	100.0%	100.0%	100.0%	100.0%	100.0%	4	0.00%	80.0%	80.0%
Other Non-Birthing Hosps	3	100.0%	100.0%	100.0%	100.0%	100.0%	100.0%	۸	۸		٨
Park Ridge East Hosp	201	97.0%	99.5%	99.0%	100.0%	100.0%	100.0%	200	1.50%	95.5%	72.5%
Parkwest Med Ctr	178	97.8%	99.4%	93.8%	93.8%	100.0%	100.0%	166	0.00%	94.3%	97.1%
Reg. Med Ctr At Memphis	218	88.5%	99.0%	86.7%	89.2%	98.6%	100.0%	217	1.38%	86.2%	41.8%
Riverview Reg. Med Ctr	6	100.0%	100.0%	100.0%	100.0%	100.0%	100.0%	6	0.00%	100.0%	66.7%
Southern Tn Reg. Health - Lawrenceburg	23	91.3%	95.5%	91.3%	91.3%	95.7%	95.7%	23	4.35%	100.0%	73.9%
Southern Tn Reg. Health - Pulaski	19	100.0%	100.0%	100.0%	100.0%	100.0%	100.0%	17	0.00%	89.5%	89.5%
Southern Tn Reg. Health - Winchester	68	91.2%	95.4%	86.8%	86.8%	97.1%	98.5%	60	0.00%	95.1%	69.4%
St Francis Hosp	190	97.4%	100.0%	99.5%	99.5%	100.0%	100.0%	190	0.53%	97.4%	98.4%
St. Thomas Midtown	574	94.8%	98.4%	99.1%	99.5%	99.8%	100.0%	553	3.25%	65.5%	95.9%
St. Thomas River Park Hosp	32	93.8%	96.8%	96.9%	96.9%	100.0%	100.0%	28	0.00%	90.0%	96.7%
St. Thomas Rutherford Hosp	274	97.8%	98.9%	96.4%	97.4%	99.3%	100.0%	269	0.74%	88.5%	90.4%
Stonecrest Med Ctr	132	94.7%	98.4%	98.5%	98.5%	100.0%	100.0%	130	0.77%	58.3%	87.9%
Sumner Reg. Med Ctr	56	96.4%	100.0%	98.2%	98.2%	100.0%	100.0%	55	3.64%	100.0%	76.4%
Sweetwater Hosp Assoc	28	96.4%	100.0%	89.3%	89.3%	100.0%	100.0%	30	0.00%	89.7%	75.0%
Tennova Healthcare Newport Med Ctr	10	100.0%	100.0%	100.0%	100.0%	100.0%	100.0%	10	0.00%	100.0%	50.0%
Tennova Healthcare-Clarksville	212	93.4%	99.5%	97.6%	99.0%	98.6%	100.0%	198	2.53%	98.5%	92.5%
Tennova Healthcare-Cleveland	67	98.5%	98.5%	97.0%	97.0%	100.0%	100.0%	59	1.69%	37.3%	91.5%
Tennova North Knoxville Med Ctr	57	94.7%	94.7%	96.5%	96.5%	100.0%	100.0%	54	0.00%	98.2%	70.9%
The Farm Midwifery Center	1	0.0%	0.0%	0.0%	0.0%	0.0%	0.0%	۸	۸		۸

<sup>\*</sup>Reported by birthing facility based on date of BIRTH. Screens could have been performed in a facility other than the birth hospital.

\*\*Reported by submitting facility based on date of COLLECTION of the specimen submitted. Excluded specimens collected < 24 hours of age.

+Reported by submitting facility based on date of COLLECTION of the 1st specimen submitted for an infant. Excluded records missing information on age at collection.

++Reported by submitting facility based on date of COLLECTION. Included initial specimen and repeats. Excluded records missing information on transit time.

<sup>--</sup> No births reported. Vanderbilt NICU births were listed under Vanderbilt University Medical Center, Johnson City Medical Center NICU births were listed under Johnson City Medical Center. East Tennessee Children's Hospital and LeBonheur Children's Hospital are not birthing hospitals, therefore, no births were reported.

<sup>^</sup> No specimens collected.

# Tennessee Department of Health **Newborn Screening Program**

Performance Data by Facility 11/1/2022 - 11/30/2022

Name of Birthing or Submitting Facility	Number of Births*	Critical Congenital Heart Disease (CCHD) Screen (Target 100%)*	CCHD Screen Excluding Deaths, Refusals, Echoed, On O2 and Pre-screen Diagnosis	Hearing Screen (Target 100%)*	Hearing Screen Excluding Deaths, Refusals and Corrected Gestational Age <36 wks	Dried Blood Spot (DBS) Screen (Target 100%)*	DBS Screen Excluding Deaths and Refusals	Number of DBS Specimens**	Unsatisfactory DBS Specimen (Target <1%)**	DBS Collected 24-36 hrs of Age (Target 100%)+	DBS Transit Time <48 Hrs from Collection (Target 100%)++
Tristar Centennial Med Ctr	285	94.7%	99.6%	95.1%	98.2%	100.0%	100.0%	283	3.18%	58.6%	96.2%
Tristar Horizon Med Ctr	58	82.8%	98.0%	58.6%	58.6%	98.3%	98.3%	52	1.92%	85.7%	73.2%
Tristar Summit Med Ctr	122	95.1%	100.0%	77.9%	80.5%	99.2%	100.0%	118	0.00%	94.1%	97.5%
Ut Med Ctr	362	94.8%	100.0%	97.2%	99.2%	99.7%	100.0%	373	4.02%	86.6%	90.4%
Vanderbilt Birth Center	16	100.0%	100.0%	100.0%	100.0%	100.0%	100.0%	15	0.00%	46.7%	66.7%
Vanderbilt Tullahoma Harton Hospital	44	93.2%	97.6%	88.6%	88.6%	100.0%	100.0%	44	2.27%	100.0%	63.6%
Vanderbilt University Hosp	449	88.4%	98.8%	97.1%	99.3%	98.9%	100.0%	358	1.40%	99.7%	97.2%
Vanderbilt University Hosp-Nicu								98	2.04%		97.1%
Vanderbilt Wilson County Hosp	52	92.3%	100.0%	98.1%	98.1%	100.0%	100.0%	50	0.00%	96.1%	73.1%
West Tn Healthcare Dyersburg Hosp	43	97.7%	97.7%	100.0%	100.0%	100.0%	100.0%	41	2.44%	97.6%	97.6%
West Tn Healthcare Volunteer Hosp	23	95.7%	95.7%	100.0%	100.0%	100.0%	100.0%	27	3.70%	84.6%	92.6%
Williamson Med Ctr	143	97.9%	100.0%	91.6%	92.3%	100.0%	100.0%	144	0.00%	93.8%	97.3%

<sup>\*</sup>Reported by birthing facility based on date of BIRTH. Screens could have been performed in a facility other than the birth hospital.

\*\*Reported by submitting facility based on date of COLLECTION of the specimen submitted. Excluded specimens collected < 24 hours of age.

+Reported by submitting facility based on date of COLLECTION of the 1st specimen submitted for an infant. Excluded records missing information on age at collection.

++Reported by submitting facility based on date of COLLECTION. Included initial specimen and repeats. Excluded records missing information on transit time.

<sup>--</sup> No births reported. Vanderbilt NICU births were listed under Vanderbilt University Medical Center, Johnson City Medical Center NICU births were listed under Johnson City Medical Center. East Tennessee Children's Hospital and LeBonheur Children's Hospital are not birthing hospitals, therefore, no births were reported.

<sup>^</sup> No specimens collected.