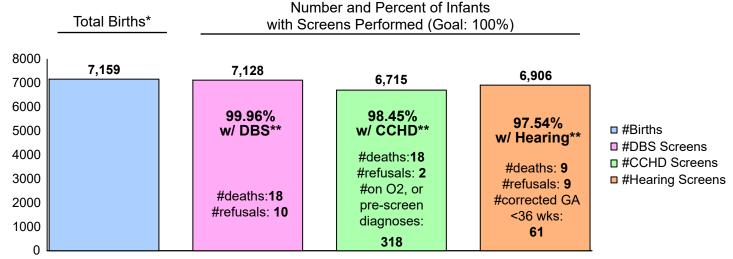
Tennessee Newborn Screening Program Report for STATE OF TENNESSEE (Hospitals Only)

Tennessee State Law (TCA 68-5-401) <u>requires</u> that all infants born in the State of Tennessee receive screening for certain conditions using a dried blood spot (DBS) screen, for critical congenital heart disease (CCHD) using pulse oximetry and for congenital hearing loss via hearing screening. Contact us with any questions: 615-532-8462.

Screens Performed for Date of BIRTH Range: 3/1/2023 - 3/31/2023

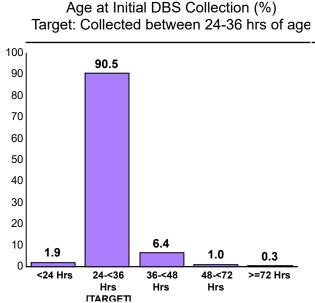


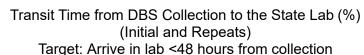
^{*}Total births include number of infants born in Tennessee hospitals. Screens could have been performed in a facility other than the birth hospital.

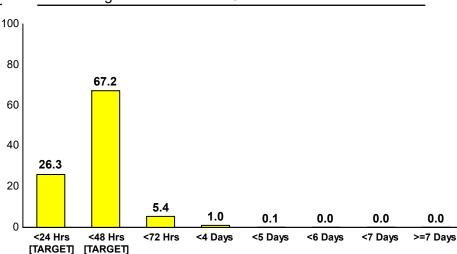
Unsatisfactory Specimen Rate for Date of COLLECTION Range: 3/1/2023 - 3/31/2023

The unsatisfactory specimen rate of the DBS submitted for the State (hospitals only): 1.96% (Goal <1%)

Age at Collection and Transit Time Rates for Date of COLLECTION Range: 3/1/2023 - 3/31/2023







Report Run: 4/26/2023

^{**}Excludes births without a screen due to death within two days of birth, refusal, on O2, echoed, or pre-screen diagnosis. Babies with

Tennessee Department of Health **Newborn Screening Program**

Performance Data by Facility 3/1/2023 - 3/31/2023

Name of Birthing or Submitting Facility	Number of Births*	Critical Congenital Heart Disease (CCHD) Screen (Target 100%)*	CCHD Screen Excluding Deaths, Refusals, Echoed, On O2 and Pre-screen Diagnosis	Hearing Screen (Target 100%)*	Hearing Screen Excluding Deaths, Refusals and Corrected Gestational Age <36 wks	Dried Blood Spot (DBS) Screen (Target 100%)*	DBS Screen Excluding Deaths and Refusals	Number of DBS Specimens**	Unsatisfactory DBS Specimen (Target <1%)**	DBS Collected 24-36 hrs of Age (Target 100%)+	DBS Transit Time <48 Hrs from Collection (Target 100%)++
All Tennessee Facilities	7,159	93.8%	98.4%	96.5%	97.5%	99.6%	100.0%	7,258	1.96%	90.5%	93.5%
Athens Reg. Med Ctr	26	100.0%	100.0%	100.0%	100.0%	100.0%	100.0%	29	6.90%	81.5%	96.6%
Ballad Health Bristol Reg. Med Ctr	128	96.9%	100.0%	99.2%	99.2%	99.2%	100.0%	120	1.67%	96.8%	78.2%
Baptist Mem Hosp-Union City	58	98.3%	98.3%	98.3%	98.3%	100.0%	100.0%	60	0.00%	78.7%	98.4%
Baptist Memorial Hosp Memphis	455	96.9%	100.0%	96.3%	98.0%	100.0%	100.0%	461	0.00%	93.7%	98.5%
Baptist Memorial Hosp-Tipton	21	95.2%	95.2%	100.0%	100.0%	100.0%	100.0%	19	5.26%	100.0%	68.4%
Blanchfield Army Community Hosp	114	97.4%	99.1%	100.0%	100.0%	100.0%	100.0%	117	0.85%	100.0%	95.7%
Blount Memorial Hosp	45	97.8%	100.0%	100.0%	100.0%	100.0%	100.0%	41	0.00%	95.3%	97.7%
Cookeville Reg. Medical	133	97.7%	100.0%	100.0%	100.0%	100.0%	100.0%	137	7.30%	97.1%	87.9%
Cumberland Med Ctr	57	96.5%	100.0%	96.5%	98.2%	98.2%	100.0%	51	1.96%	90.9%	98.2%
East Tn Children's Hosp								130	0.00%		85.9%
Erlanger East Women's Services	281	95.7%	97.8%	97.5%	97.9%	99.3%	100.0%	273	0.73%	92.7%	91.9%
Erlanger Med Ctr	167	85.0%	95.9%	88.0%	90.2%	98.2%	100.0%	173	4.05%	78.8%	97.2%
Franklin Woods Community Hosp	141	97.2%	100.0%	99.3%	99.3%	100.0%	100.0%	137	0.00%	99.3%	92.0%
Ft Sanders Reg. Med Ctr	291	93.1%	95.8%	90.4%	91.6%	100.0%	100.0%	247	0.00%	88.5%	92.1%
Greeneville Community Hosp East	38	94.7%	100.0%	100.0%	100.0%	100.0%	100.0%	32	6.25%	96.9%	100.0%
Hardin Med Ctr	26	92.3%	100.0%	100.0%	100.0%	100.0%	100.0%	24	0.00%	96.0%	76.0%
Hendersonville Med Ctr	94	94.7%	100.0%	98.9%	98.9%	100.0%	100.0%	95	2.11%	96.8%	96.9%
Henry County Med Ctr	25	96.0%	96.0%	96.0%	96.0%	96.0%	100.0%	24	12.50%	100.0%	87.5%
Indian Path Community Hosp	59	98.3%	98.3%	100.0%	100.0%	100.0%	100.0%	55	1.82%	98.2%	92.9%
Jackson-Madison Co Gen Hosp	304	88.8%	95.7%	97.4%	99.3%	100.0%	100.0%	294	2.38%	96.0%	96.7%
Johnson City Med Ctr	121	68.6%	98.8%	90.9%	93.2%	99.2%	100.0%	69	2.90%	100.0%	100.0%
Johnson City Med Ctr-Nicu								62	0.00%		76.6%
Lebonheur Children's Hosp								13	0.00%		71.4%
Leconte Med Ctr	67	94.0%	96.9%	100.0%	100.0%	100.0%	100.0%	61	1.64%	93.8%	96.9%
Lincoln Med Ctr	24	100.0%	100.0%	100.0%	100.0%	100.0%	100.0%	25	4.00%	100.0%	88.0%
Livingston Reg. Hosp	43	88.4%	97.4%	93.0%	97.6%	93.0%	100.0%	39	12.82%	95.0%	95.0%

^{*}Reported by birthing facility based on date of BIRTH. Screens could have been performed in a facility other than the birth hospital.

**Reported by submitting facility based on date of COLLECTION of the specimen submitted. Excluded specimens collected < 24 hours of age.

+Reported by submitting facility based on date of COLLECTION of the 1st specimen submitted for an infant. Excluded records missing information on age at collection.

++Reported by submitting facility based on date of COLLECTION. Included initial specimen and repeats. Excluded records missing information on transit time.

⁻⁻ No births reported. Vanderbilt NICU births were listed under Vanderbilt University Medical Center, Johnson City Medical Center NICU births were listed under Johnson City Medical Center. East Tennessee Children's Hospital and LeBonheur Children's Hospital are not birthing hospitals, therefore, no births were reported.

[^] No specimens collected.

Tennessee Department of Health **Newborn Screening Program**

Performance Data by Facility 3/1/2023 - 3/31/2023

Name of Birthing or Submitting Facility	Number of Births*	Critical Congenital Heart Disease (CCHD) Screen (Target 100%)*	CCHD Screen Excluding Deaths, Refusals, Echoed, On O2 and Pre-screen Diagnosis	Hearing Screen (Target 100%)*	Hearing Screen Excluding Deaths, Refusals and Corrected Gestational Age <36 wks	Dried Blood Spot (DBS) Screen (Target 100%)*	DBS Screen Excluding Deaths and Refusals	Number of DBS Specimens**	Unsatisfactory DBS Specimen (Target <1%)**	DBS Collected 24-36 hrs of Age (Target 100%)+	DBS Transit Time <48 Hrs from Collection (Target 100%)++
Maury Reg. Hosp	147	95.2%	100.0%	98.6%	99.3%	100.0%	100.0%	149	0.00%	87.4%	94.0%
Methodist Healthcare-Germantown	292	94.2%	100.0%	97.3%	99.3%	99.7%	100.0%	301	0.66%	89.4%	96.1%
Methodist Hosp-South	56	92.9%	96.3%	98.2%	100.0%	100.0%	100.0%	55	1.82%	98.2%	87.5%
Methodist Med Ctr Oak Ridge	42	100.0%	100.0%	100.0%	100.0%	100.0%	100.0%	36	0.00%	87.8%	97.6%
Metro Nashville General Hosp	32	93.8%	96.8%	100.0%	100.0%	100.0%	100.0%	30	0.00%	96.8%	71.0%
Morristown-Hamblen Healthcare	70	98.6%	98.6%	95.7%	95.7%	100.0%	100.0%	60	0.00%	98.4%	100.0%
Northcrest Med Ctr	1	100.0%	100.0%	100.0%	100.0%	100.0%	100.0%	۸	۸		^
Park Ridge East Hosp	182	96.7%	100.0%	96.7%	97.8%	100.0%	100.0%	188	4.26%	94.6%	87.3%
Parkwest Med Ctr	157	98.7%	99.4%	91.7%	91.7%	100.0%	100.0%	151	1.32%	96.8%	100.0%
Reg. Med Ctr At Memphis	230	86.1%	92.1%	87.0%	89.3%	99.1%	100.0%	216	6.02%	83.9%	85.4%
Riverview Reg. Med Ctr	2	100.0%	100.0%	100.0%	100.0%	100.0%	100.0%	1	0.00%	100.0%	100.0%
Southern Tn Reg. Health - Lawrenceburg	25	96.0%	96.0%	96.0%	96.0%	96.0%	96.0%	26	7.69%	96.0%	65.4%
Southern Tn Reg. Health - Pulaski	16	87.5%	87.5%	100.0%	100.0%	100.0%	100.0%	15	6.67%	87.5%	93.8%
Southern Tn Reg. Health - Winchester	52	100.0%	100.0%	98.1%	98.1%	100.0%	100.0%	56	3.57%	98.1%	75.0%
St Francis Hosp	177	97.2%	97.7%	100.0%	100.0%	100.0%	100.0%	180	6.11%	96.1%	100.0%
St. Thomas Midtown	560	95.9%	99.1%	98.2%	99.3%	100.0%	100.0%	563	2.49%	97.7%	97.0%
St. Thomas River Park Hosp	23	100.0%	100.0%	100.0%	100.0%	100.0%	100.0%	22	4.55%	95.5%	100.0%
St. Thomas Rutherford Hosp	304	96.4%	98.0%	92.1%	92.1%	99.7%	99.7%	314	0.64%	83.4%	99.7%
Stonecrest Med Ctr	130	94.6%	99.2%	98.5%	99.2%	99.2%	99.2%	135	1.48%	62.5%	86.0%
Sumner Reg. Med Ctr	47	93.6%	100.0%	100.0%	100.0%	100.0%	100.0%	48	8.33%	98.0%	89.8%
Sweetwater Hosp Assoc	31	100.0%	100.0%	100.0%	100.0%	100.0%	100.0%	32	0.00%	100.0%	81.3%
Tennova Healthcare Newport Med Ctr	22	100.0%	100.0%	100.0%	100.0%	100.0%	100.0%	20	5.00%	100.0%	80.0%
Tennova Healthcare-Clarksville	158	96.2%	100.0%	100.0%	100.0%	100.0%	100.0%	164	0.61%	99.4%	89.6%
Tennova Healthcare-Cleveland	60	98.3%	98.3%	98.3%	98.3%	98.3%	100.0%	62	0.00%	45.2%	91.9%
Tennova North Knoxville Med Ctr	61	98.4%	98.4%	100.0%	100.0%	100.0%	100.0%	57	0.00%	98.3%	79.3%
The Farm Midwifery Center	1	100.0%	100.0%	100.0%	100.0%	100.0%	100.0%	۸	۸	-	۸
Tristar Centennial Med Ctr	265	94.3%	99.6%	96.2%	98.8%	98.1%	100.0%	277	1.44%	59.6%	95.0%

^{*}Reported by birthing facility based on date of BIRTH. Screens could have been performed in a facility other than the birth hospital.

**Reported by submitting facility based on date of COLLECTION of the specimen submitted. Excluded specimens collected < 24 hours of age.

+Reported by submitting facility based on date of COLLECTION of the 1st specimen submitted for an infant. Excluded records missing information on age at collection.

++Reported by submitting facility based on date of COLLECTION. Included initial specimen and repeats. Excluded records missing information on transit time.

⁻⁻ No births reported. Vanderbilt NICU births were listed under Vanderbilt University Medical Center, Johnson City Medical Center NICU births were listed under Johnson City Medical Center. East Tennessee Children's Hospital and LeBonheur Children's Hospital are not birthing hospitals, therefore, no births were reported.

[^] No specimens collected.

Tennessee Department of Health **Newborn Screening Program**

Performance Data by Facility 3/1/2023 - 3/31/2023

Name of Birthing or Submitting Facility	Number of Births*	Critical Congenital Heart Disease (CCHD) Screen (Target 100%)*	Deaths,	Hearing Screen (Target 100%)*	Hearing Screen Excluding Deaths, Refusals and Corrected Gestational Age <36 wks	Dried Blood Spot (DBS) Screen (Target 100%)*	DBS Screen Excluding Deaths and Refusals	Number of DBS Specimens**	Unsatisfactory DBS Specimen (Target <1%)**	DBS Collected 24-36 hrs of Age (Target 100%)+	DBS Transit Time <48 Hrs from Collection (Target 100%)++
Tristar Horizon Med Ctr	69	88.4%	96.8%	94.2%	97.0%	95.7%	100.0%	67	0.00%	97.0%	92.5%
Tristar Summit Med Ctr	114	94.7%	100.0%	91.2%	91.2%	100.0%	100.0%	112	0.89%	95.6%	100.0%
Ut Med Ctr	378	90.2%	98.0%	97.9%	99.5%	99.7%	100.0%	377	3.98%	84.0%	93.7%
Vanderbilt Birth Center	19	100.0%	100.0%	100.0%	100.0%	100.0%	100.0%	17	0.00%	52.9%	94.1%
Vanderbilt Tullahoma Harton Hospital	28	100.0%	100.0%	100.0%	100.0%	100.0%	100.0%	27	3.70%	100.0%	81.5%
Vanderbilt University Hosp	425	87.8%	98.7%	96.7%	99.3%	99.5%	100.0%	372	0.27%	98.7%	98.1%
Vanderbilt University Hosp-Nicu								71	1.41%		98.7%
Vanderbilt Wilson County Hosp	65	93.8%	98.4%	98.5%	98.5%	100.0%	100.0%	64	1.56%	95.5%	80.6%
West Tn Healthcare Dyersburg Hosp	45	91.1%	95.3%	97.8%	100.0%	97.8%	100.0%	44	0.00%	95.7%	91.3%
West Tn Healthcare Volunteer Hosp	11	100.0%	100.0%	100.0%	100.0%	100.0%	100.0%	14	0.00%	50.0%	78.6%
Williamson Med Ctr	144	96.5%	100.0%	98.6%	98.6%	100.0%	100.0%	147	0.68%	92.5%	98.0%

^{*}Reported by birthing facility based on date of BIRTH. Screens could have been performed in a facility other than the birth hospital.

**Reported by submitting facility based on date of COLLECTION of the specimen submitted. Excluded specimens collected < 24 hours of age.

+Reported by submitting facility based on date of COLLECTION of the 1st specimen submitted for an infant. Excluded records missing information on age at collection.

++Reported by submitting facility based on date of COLLECTION. Included initial specimen and repeats. Excluded records missing information on transit time.

⁻⁻ No births reported. Vanderbilt NICU births were listed under Vanderbilt University Medical Center, Johnson City Medical Center NICU births were listed under Johnson City Medical Center. East Tennessee Children's Hospital and LeBonheur Children's Hospital are not birthing hospitals, therefore, no births were reported.
^ No specimens collected.