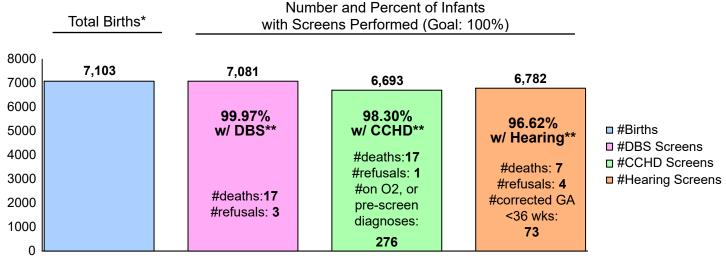
Tennessee Newborn Screening Program Report for STATE OF TENNESSEE (Hospitals Only)

Tennessee State Law (TCA 68-5-401) <u>requires</u> that all infants born in the State of Tennessee receive screening for certain conditions using a dried blood spot (DBS) screen, for critical congenital heart disease (CCHD) using pulse oximetry and for congenital hearing loss via hearing screening. Contact us with any questions: 615-532-8462.

Screens Performed for Date of BIRTH Range: 6/1/2022 - 6/30/2022

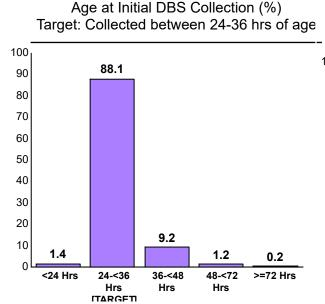


^{*}Total births include number of infants born in Tennessee hospitals. Screens could have been performed in a facility other than the birth hospital.

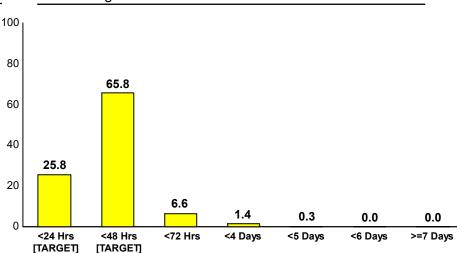
Unsatisfactory Specimen Rate for Date of COLLECTION Range: 6/1/2022 - 6/30/2022

The unsatisfactory specimen rate of the DBS submitted for the State (hospitals only): 1.64% (Goal <1%)

Age at Collection and Transit Time Rates for Date of COLLECTION Range: 6/1/2022 - 6/30/2022



Transit Time from DBS Collection to the State Lab (%)
(Initial and Repeats)
Target: Arrive in lab <48 hours from collection



Report Run: 7/27/2022

^{**}Excludes births without a screen due to death within two days of birth, refusal, on O2, echoed, or pre-screen diagnosis. Babies with

Tennessee Department of Health **Newborn Screening Program**

Performance Data by Facility 6/1/2022 - 6/30/2022

Name of Birthing or Submitting Facility	Number of Births*	Critical Congenital Heart Disease (CCHD) Screen (Target 100%)*	CCHD Screen Excluding Deaths, Refusals, Echoed, On O2 and Pre-screen Diagnosis	Hearing Screen (Target 100%)*	Hearing Screen Excluding Deaths, Refusals and Corrected Gestational Age <36 wks	Dried Blood Spot (DBS) Screen (Target 100%)*	DBS Screen Excluding Deaths and Refusals	Number of DBS Specimens**	Unsatisfactory DBS Specimen (Target <1%)**	DBS Collected 24-36 hrs of Age (Target 100%)+	DBS Transit Time <48 Hrs from Collection (Target 100%)++
All Tennessee Facilities	7,103	94.2%	98.3%	95.5%	96.6%	99.7%	100.0%	7,088	1.64%	88.1%	91.5%
Athens Reg. Med Ctr	29	100.0%	100.0%	100.0%	100.0%	100.0%	100.0%	27	3.70%	3.7%	96.3%
Ballad Health Bristol Reg. Med Ctr	132	96.2%	98.4%	100.0%	100.0%	100.0%	100.0%	123	0.81%	97.6%	76.4%
Baptist Mem Hosp-Union City	47	91.5%	91.5%	95.7%	95.7%	100.0%	100.0%	46	8.70%	89.1%	93.5%
Baptist Memorial Hosp Memphis	418	94.5%	100.0%	91.1%	93.2%	100.0%	100.0%	420	2.14%	92.6%	99.8%
Baptist Memorial Hosp-Tipton	22	95.5%	100.0%	95.5%	95.5%	100.0%	100.0%	19	0.00%	86.4%	90.9%
Blanchfield Army Community Hosp	107	99.1%	100.0%	99.1%	100.0%	100.0%	100.0%	105	1.90%	96.3%	99.1%
Blount Memorial Hosp	67	95.5%	97.0%	98.5%	98.5%	100.0%	100.0%	64	1.56%	97.0%	92.5%
Cookeville Reg. Medical	111	99.1%	100.0%	99.1%	99.1%	99.1%	100.0%	108	0.00%	99.1%	90.0%
Cumberland Med Ctr	45	97.8%	97.8%	97.8%	97.8%	100.0%	100.0%	39	0.00%	92.9%	97.6%
East Tn Children's Hosp								118	2.54%		70.8%
Erlanger East Women's Services	240	94.6%	96.2%	96.7%	96.7%	100.0%	100.0%	239	0.42%	95.8%	92.5%
Erlanger Med Ctr	158	84.8%	94.4%	92.4%	95.4%	100.0%	100.0%	165	0.00%	76.4%	95.3%
Franklin Woods Community Hosp	165	94.5%	98.1%	100.0%	100.0%	100.0%	100.0%	153	1.31%	100.0%	96.7%
Ft Sanders Reg. Med Ctr	271	92.6%	96.2%	87.5%	89.4%	99.6%	100.0%	229	0.44%	100.0%	95.2%
Greeneville Community Hosp East	34	97.1%	100.0%	100.0%	100.0%	100.0%	100.0%	35	0.00%	100.0%	97.1%
Hardin Med Ctr	14	92.9%	92.9%	100.0%	100.0%	100.0%	100.0%	16	6.25%	93.8%	64.7%
Hendersonville Med Ctr	124	92.7%	98.3%	99.2%	100.0%	100.0%	100.0%	121	1.65%	89.4%	96.8%
Henry County Med Ctr	51	88.2%	95.7%	96.1%	96.1%	100.0%	100.0%	47	6.38%	93.9%	91.8%
Indian Path Community Hosp	84	94.0%	96.3%	100.0%	100.0%	100.0%	100.0%	80	0.00%	98.8%	45.1%
Jackson-Madison Co Gen Hosp	280	87.9%	93.9%	93.2%	94.6%	99.6%	100.0%	275	0.00%	97.5%	97.1%
Johnson City Med Ctr	93	86.0%	98.8%	96.8%	97.8%	100.0%	100.0%	69	8.70%	97.1%	72.5%
Johnson City Med Ctr-Nicu								49	6.12%		68.6%
Lebonheur Children's Hosp	1	100.0%	100.0%	100.0%	100.0%	100.0%	100.0%	15	6.67%		80.0%
Leconte Med Ctr	71	100.0%	100.0%	100.0%	100.0%	100.0%	100.0%	70	4.29%	97.2%	100.0%
Lincoln Med Ctr	18	100.0%	100.0%	100.0%	100.0%	100.0%	100.0%	17	0.00%	94.1%	88.2%
Livingston Reg. Hosp	21	85.7%	94.7%	90.5%	95.0%	95.2%	100.0%	19	10.53%	90.0%	100.0%

^{*}Reported by birthing facility based on date of BIRTH. Screens could have been performed in a facility other than the birth hospital.

**Reported by submitting facility based on date of COLLECTION of the specimen submitted. Excluded specimens collected < 24 hours of age.

+Reported by submitting facility based on date of COLLECTION of the 1st specimen submitted for an infant. Excluded records missing information on age at collection.

++Reported by submitting facility based on date of COLLECTION. Included initial specimen and repeats. Excluded records missing information on transit time.

⁻⁻ No births reported. Vanderbilt NICU births were listed under Vanderbilt University Medical Center, Johnson City Medical Center NICU births were listed under Johnson City Medical Center. East Tennessee Children's Hospital and LeBonheur Children's Hospital are not birthing hospitals, therefore, no births were reported.

[^] No specimens collected.

Tennessee Department of Health **Newborn Screening Program**

Performance Data by Facility 6/1/2022 - 6/30/2022

Name of Birthing or Submitting Facility	Number of Births*	Critical Congenital Heart Disease (CCHD) Screen (Target 100%)*	CCHD Screen Excluding Deaths, Refusals, Echoed, On O2 and Pre-screen Diagnosis	Hearing Screen (Target 100%)*	Hearing Screen Excluding Deaths, Refusals and Corrected Gestational Age <36 wks	Dried Blood Spot (DBS) Screen (Target 100%)*	DBS Screen Excluding Deaths and Refusals	Number of DBS Specimens**	Unsatisfactory DBS Specimen (Target <1%)**	DBS Collected 24-36 hrs of Age (Target 100%)+	DBS Transit Time <48 Hrs from Collection (Target 100%)++
Maury Reg. Hosp	139	95.0%	99.2%	97.8%	99.3%	100.0%	100.0%	136	0.00%	81.2%	94.2%
Methodist Healthcare-Germantown	361	96.4%	99.4%	98.1%	99.2%	100.0%	100.0%	361	0.00%	95.6%	97.8%
Methodist Hosp-South	68	97.1%	98.5%	98.5%	98.5%	98.5%	100.0%	68	0.00%	95.5%	98.5%
Methodist Med Ctr Oak Ridge	51	98.0%	100.0%	96.1%	98.0%	100.0%	100.0%	49	0.00%	96.0%	100.0%
Metro Nashville General Hosp	38	89.5%	91.9%	97.4%	97.4%	97.4%	97.4%	38	0.00%	100.0%	94.9%
Morristown-Hamblen Healthcare	61	98.4%	100.0%	100.0%	100.0%	100.0%	100.0%	59	1.69%	100.0%	100.0%
Northcrest Med Ctr	42	95.2%	100.0%	52.4%	52.4%	100.0%	100.0%	42	0.00%	97.7%	100.0%
Park Ridge East Hosp	203	97.0%	99.0%	98.0%	99.0%	100.0%	100.0%	202	0.50%	96.0%	62.4%
Parkwest Med Ctr	168	99.4%	99.4%	95.8%	96.4%	100.0%	100.0%	165	0.61%	95.9%	99.4%
Reg. Med Ctr At Memphis	222	91.4%	98.1%	92.3%	94.9%	98.6%	100.0%	215	0.47%	88.1%	87.3%
Riverview Reg. Med Ctr	2	100.0%	100.0%	100.0%	100.0%	100.0%	100.0%	2	0.00%	100.0%	50.0%
Southern Tn Reg. Health - Lawrenceburg	16	100.0%	100.0%	100.0%	100.0%	100.0%	100.0%	17	5.88%	100.0%	52.9%
Southern Tn Reg. Health - Pulaski	11	100.0%	100.0%	100.0%	100.0%	100.0%	100.0%	12	0.00%	100.0%	91.7%
Southern Tn Reg. Health - Winchester	57	98.2%	100.0%	98.2%	100.0%	98.2%	100.0%	55	3.64%	96.5%	61.4%
St Francis Hosp	155	96.8%	97.4%	99.4%	99.4%	100.0%	100.0%	151	6.62%	96.7%	100.0%
St. Thomas Midtown	512	96.5%	98.4%	99.4%	100.0%	99.8%	100.0%	501	4.99%	59.9%	95.0%
St. Thomas River Park Hosp	29	96.6%	100.0%	100.0%	100.0%	100.0%	100.0%	26	0.00%	96.3%	100.0%
St. Thomas Rutherford Hosp	308	95.1%	98.7%	99.0%	99.7%	99.7%	100.0%	291	0.69%	89.0%	99.0%
Stonecrest Med Ctr	87	97.7%	100.0%	97.7%	97.7%	98.9%	100.0%	85	0.00%	62.4%	76.5%
Sumner Reg. Med Ctr	66	100.0%	100.0%	100.0%	100.0%	100.0%	100.0%	64	0.00%	97.0%	75.8%
Sweetwater Hosp Assoc	23	95.7%	100.0%	95.7%	95.7%	100.0%	100.0%	21	4.76%	87.5%	91.7%
Tennova Healthcare Newport Med Ctr	23	100.0%	100.0%	100.0%	100.0%	100.0%	100.0%	23	0.00%	100.0%	82.6%
Tennova Healthcare-Clarksville	157	95.5%	98.7%	99.4%	100.0%	100.0%	100.0%	153	0.00%	98.1%	95.5%
Tennova Healthcare-Cleveland	59	98.3%	98.3%	100.0%	100.0%	100.0%	100.0%	59	0.00%	27.6%	96.6%
Tennova North Knoxville Med Ctr	43	90.7%	92.9%	95.3%	95.3%	100.0%	100.0%	39	0.00%	97.5%	87.8%
The Farm Midwifery Center	1	100.0%	100.0%	0.0%	0.0%	100.0%	100.0%	1	0.00%		۸
Tristar Centennial Med Ctr	270	90.0%	99.2%	95.6%	99.2%	99.6%	100.0%	278	3.24%	53.8%	90.4%

^{*}Reported by birthing facility based on date of BIRTH. Screens could have been performed in a facility other than the birth hospital.

**Reported by submitting facility based on date of COLLECTION of the specimen submitted. Excluded specimens collected < 24 hours of age.

+Reported by submitting facility based on date of COLLECTION of the 1st specimen submitted for an infant. Excluded records missing information on age at collection.

++Reported by submitting facility based on date of COLLECTION. Included initial specimen and repeats. Excluded records missing information on transit time.

⁻⁻ No births reported. Vanderbilt NICU births were listed under Vanderbilt University Medical Center, Johnson City Medical Center NICU births were listed under Johnson City Medical Center. East Tennessee Children's Hospital and LeBonheur Children's Hospital are not birthing hospitals, therefore, no births were reported.

[^] No specimens collected.

Tennessee Department of Health **Newborn Screening Program**

Performance Data by Facility 6/1/2022 - 6/30/2022

Name of Birthing or Submitting Facility	Number of Births*	Critical Congenital Heart Disease (CCHD) Screen (Target 100%)*	Refusals, Echoed, On O2 and Pre-screen Diagnosis	Hearing Screen (Target 100%)*	Hearing Screen Excluding Deaths, Refusals and Corrected Gestational Age <36 wks	Dried Blood Spot (DBS) Screen (Target 100%)*	DBS Screen Excluding Deaths and Refusals	Number of DBS Specimens**	Unsatisfactory DBS Specimen (Target <1%)**	DBS Collected 24-36 hrs of Age (Target 100%)+	DBS Transit Time <48 Hrs from Collection (Target 100%)++
Tristar Horizon Med Ctr	50	94.0%	100.0%	100.0%	100.0%	100.0%	100.0%	49	0.00%	91.7%	76.0%
Tristar Southern Hills Medical Center	1	100.0%	100.0%	100.0%	100.0%	100.0%	100.0%	۸	۸		۸
Tristar Summit Med Ctr	125	97.6%	100.0%	76.0%	76.6%	100.0%	100.0%	120	1.67%	92.7%	96.7%
Ut Med Ctr	345	93.3%	99.1%	97.1%	99.4%	99.4%	100.0%	345	0.87%	89.7%	96.5%
Vanderbilt Birth Center	22	100.0%	100.0%	100.0%	100.0%	100.0%	100.0%	22	4.55%	65.0%	81.8%
Vanderbilt Tullahoma Harton Hospital	36	94.4%	100.0%	94.4%	94.4%	100.0%	100.0%	32	0.00%	94.1%	85.3%
Vanderbilt University Hosp	478	87.9%	98.4%	93.5%	96.1%	99.0%	99.8%	389	1.03%	99.0%	93.3%
Vanderbilt University Hosp-Nicu								93	2.15%		87.0%
Vanderbilt Wilson County Hosp	47	100.0%	100.0%	100.0%	100.0%	100.0%	100.0%	44	2.27%	100.0%	52.3%
West Tn Healthcare Dyersburg Hosp	46	93.5%	95.6%	97.8%	100.0%	97.8%	100.0%	43	2.33%	95.6%	100.0%
West Tn Healthcare Volunteer Hosp	20	95.0%	100.0%	100.0%	100.0%	100.0%	100.0%	17	5.88%	77.8%	94.4%
Williamson Med Ctr	158	98.7%	99.4%	79.1%	79.1%	100.0%	100.0%	153	0.65%	86.5%	97.4%

^{*}Reported by birthing facility based on date of BIRTH. Screens could have been performed in a facility other than the birth hospital.

**Reported by submitting facility based on date of COLLECTION of the specimen submitted. Excluded specimens collected < 24 hours of age.

+Reported by submitting facility based on date of COLLECTION of the 1st specimen submitted for an infant. Excluded records missing information on age at collection.

++Reported by submitting facility based on date of COLLECTION. Included initial specimen and repeats. Excluded records missing information on transit time.

⁻⁻ No births reported. Vanderbilt NICU births were listed under Vanderbilt University Medical Center, Johnson City Medical Center NICU births were listed under Johnson City Medical Center. East Tennessee Children's Hospital and LeBonheur Children's Hospital are not birthing hospitals, therefore, no births were reported.

[^] No specimens collected.