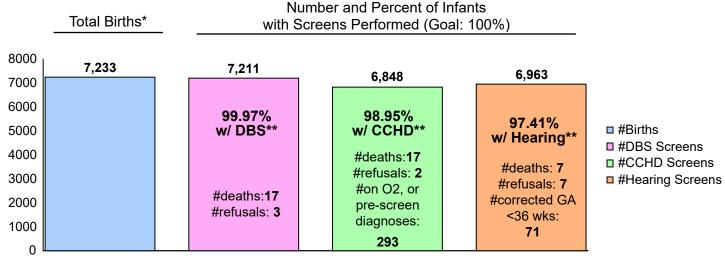
# Tennessee Newborn Screening Program Report for STATE OF TENNESSEE (Hospitals Only)

Tennessee State Law (TCA 68-5-401) <u>requires</u> that all infants born in the State of Tennessee receive screening for certain conditions using a dried blood spot (DBS) screen, for critical congenital heart disease (CCHD) using pulse oximetry and for congenital hearing loss via hearing screening. Contact us with any questions: 615-532-8462.

#### Screens Performed for Date of BIRTH Range: 1/1/2023 - 1/31/2023

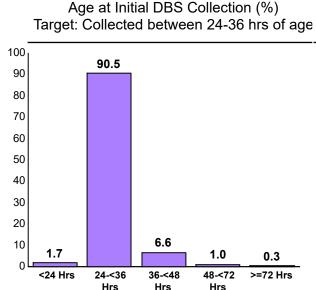


<sup>\*</sup>Total births include number of infants born in Tennessee hospitals. Screens could have been performed in a facility other than the birth hospital.

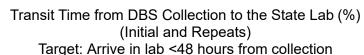
### Unsatisfactory Specimen Rate for Date of COLLECTION Range: 1/1/2023 - 1/31/2023

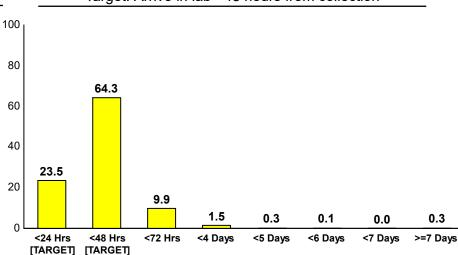
The unsatisfactory specimen rate of the DBS submitted for the State (hospitals only): 2.16% (Goal <1%)

#### Age at Collection and Transit Time Rates for Date of COLLECTION Range: 1/1/2023 - 1/31/2023



**ITARGETI** 





<sup>\*\*</sup>Excludes births without a screen due to death within two days of birth, refusal, on O2, echoed, or pre-screen diagnosis. Babies with

# Tennessee Department of Health **Newborn Screening Program**

#### Performance Data by Facility 1/1/2023 - 1/31/2023

Name of Birthing or Submitting Facility	Number of Births*	Critical Congenital Heart Disease (CCHD) Screen (Target 100%)*	CCHD Screen Excluding Deaths, Refusals, Echoed, On O2 and Pre-screen Diagnosis	Hearing Screen (Target 100%)*	Hearing Screen Excluding Deaths, Refusals and Corrected Gestational Age <36 wks	Dried Blood Spot (DBS) Screen (Target 100%)*	DBS Screen Excluding Deaths and Refusals	Number of DBS Specimens**	Unsatisfactory DBS Specimen (Target <1%)**	DBS Collected 24-36 hrs of Age (Target 100%)+	DBS Transit Time <48 Hrs from Collection (Target 100%)++
All Tennessee Facilities	7,233	94.7%	98.9%	96.3%	97.4%	99.7%	100.0%	7,225	2.16%	90.5%	87.8%
Athens Reg. Med Ctr	20	100.0%	100.0%	100.0%	100.0%	100.0%	100.0%	22	0.00%	100.0%	87.0%
Ballad Health Bristol Reg. Med Ctr	113	99.1%	100.0%	99.1%	99.1%	100.0%	100.0%	108	0.00%	97.3%	48.6%
Baptist Mem Hosp-Union City	66	93.9%	95.4%	98.5%	98.5%	98.5%	100.0%	64	3.13%	78.1%	82.8%
Baptist Memorial Hosp Memphis	488	93.0%	100.0%	94.5%	96.4%	99.8%	100.0%	485	4.95%	92.9%	84.8%
Baptist Memorial Hosp-Tipton	24	100.0%	100.0%	100.0%	100.0%	100.0%	100.0%	21	0.00%	87.5%	62.5%
Blanchfield Army Community Hosp	102	97.1%	99.0%	100.0%	100.0%	100.0%	100.0%	102	0.98%	94.3%	50.9%
Blount Memorial Hosp	45	100.0%	100.0%	100.0%	100.0%	100.0%	100.0%	46	0.00%	100.0%	89.1%
Cookeville Reg. Medical	109	98.2%	100.0%	100.0%	100.0%	100.0%	100.0%	107	2.80%	97.2%	92.6%
Cumberland Med Ctr	62	95.2%	98.3%	98.4%	100.0%	98.4%	100.0%	57	1.75%	93.2%	91.7%
East Tn Children's Hosp								116	1.72%		86.2%
Erlanger East Women's Services	287	94.1%	96.8%	97.6%	97.6%	100.0%	100.0%	285	0.35%	91.9%	90.6%
Erlanger Med Ctr	205	84.4%	95.1%	89.3%	92.0%	99.5%	100.0%	206	0.97%	78.6%	95.3%
Franklin Woods Community Hosp	124	99.2%	100.0%	100.0%	100.0%	100.0%	100.0%	124	2.42%	100.0%	96.0%
Ft Sanders Reg. Med Ctr	322	94.1%	95.9%	88.2%	89.3%	99.7%	100.0%	283	0.00%	91.3%	90.3%
Greeneville Community Hosp East	37	91.9%	100.0%	97.3%	97.3%	100.0%	100.0%	32	0.00%	100.0%	100.0%
Hardin Med Ctr	30	100.0%	100.0%	100.0%	100.0%	100.0%	100.0%	30	0.00%	100.0%	76.7%
Hendersonville Med Ctr	110	94.5%	100.0%	98.2%	99.1%	100.0%	100.0%	112	0.89%	96.5%	91.2%
Henry County Med Ctr	26	100.0%	100.0%	100.0%	100.0%	100.0%	100.0%	24	0.00%	92.0%	84.0%
Indian Path Community Hosp	71	97.2%	98.6%	100.0%	100.0%	100.0%	100.0%	69	1.45%	95.7%	87.0%
Jackson-Madison Co Gen Hosp	300	91.3%	97.9%	97.0%	99.3%	100.0%	100.0%	290	0.69%	98.3%	79.6%
Johnson City Med Ctr	90	84.4%	100.0%	96.7%	98.9%	100.0%	100.0%	60	0.00%	100.0%	86.7%
Johnson City Med Ctr-Nicu								42	2.38%		76.2%
Lebonheur Children's Hosp								10	0.00%		90.9%
Leconte Med Ctr	69	97.1%	98.5%	97.1%	97.1%	100.0%	100.0%	63	1.59%	91.3%	98.6%
Lincoln Med Ctr	24	100.0%	100.0%	100.0%	100.0%	100.0%	100.0%	24	4.17%	100.0%	79.2%
Livingston Reg. Hosp	39	89.7%	94.6%	92.3%	97.3%	94.9%	100.0%	36	5.56%	97.2%	94.6%

<sup>\*</sup>Reported by birthing facility based on date of BIRTH. Screens could have been performed in a facility other than the birth hospital.

\*\*Reported by submitting facility based on date of COLLECTION of the specimen submitted. Excluded specimens collected < 24 hours of age.

+Reported by submitting facility based on date of COLLECTION of the 1st specimen submitted for an infant. Excluded records missing information on age at collection.

++Reported by submitting facility based on date of COLLECTION. Included initial specimen and repeats. Excluded records missing information on transit time.

<sup>--</sup> No births reported. Vanderbilt NICU births were listed under Vanderbilt University Medical Center, Johnson City Medical Center NICU births were listed under Johnson City Medical Center. East Tennessee Children's Hospital and LeBonheur Children's Hospital are not birthing hospitals, therefore, no births were reported.

<sup>^</sup> No specimens collected.

# Tennessee Department of Health **Newborn Screening Program**

Performance Data by Facility 1/1/2023 - 1/31/2023

Name of Birthing or Submitting Facility	Number of Births*	Critical Congenital Heart Disease (CCHD) Screen (Target 100%)*	CCHD Screen Excluding Deaths, Refusals, Echoed, On O2 and Pre-screen Diagnosis	Hearing Screen (Target 100%)*	Hearing Screen Excluding Deaths, Refusals and Corrected Gestational Age <36 wks	Dried Blood Spot (DBS) Screen (Target 100%)*	DBS Screen Excluding Deaths and Refusals	Number of DBS Specimens**	Unsatisfactory DBS Specimen (Target <1%)**	DBS Collected 24-36 hrs of Age (Target 100%)+	DBS Transit Time <48 Hrs from Collection (Target 100%)++
Maury Reg. Hosp	155	96.1%	98.7%	98.7%	98.7%	99.4%	99.4%	159	0.63%	85.4%	93.7%
Methodist Healthcare-Germantown	279	95.7%	100.0%	97.8%	99.6%	100.0%	100.0%	286	0.35%	92.7%	88.5%
Methodist Hosp-South	57	98.2%	100.0%	100.0%	100.0%	100.0%	100.0%	56	1.79%	94.7%	91.2%
Methodist Med Ctr Oak Ridge	51	100.0%	100.0%	98.0%	98.0%	100.0%	100.0%	48	2.08%	95.9%	94.1%
Metro Nashville General Hosp	35	100.0%	100.0%	100.0%	100.0%	100.0%	100.0%	35	2.86%	100.0%	82.9%
Morristown-Hamblen Healthcare	77	96.1%	96.1%	98.7%	98.7%	100.0%	100.0%	70	0.00%	100.0%	98.6%
Other Non-Birthing Hosps	2	100.0%	100.0%	100.0%	100.0%	100.0%	100.0%	۸	Λ		^
Park Ridge East Hosp	198	96.5%	100.0%	99.0%	99.0%	100.0%	100.0%	199	0.00%	92.0%	79.0%
Parkwest Med Ctr	154	100.0%	100.0%	96.1%	96.1%	100.0%	100.0%	146	0.68%	98.0%	90.6%
Reg. Med Ctr At Memphis	224	87.5%	99.0%	88.8%	92.1%	97.8%	100.0%	209	7.66%	86.3%	51.6%
Riverview Reg. Med Ctr	8	87.5%	100.0%	100.0%	100.0%	100.0%	100.0%	7	0.00%	100.0%	100.0%
Southern Tn Reg. Health - Lawrenceburg	20	100.0%	100.0%	100.0%	100.0%	100.0%	100.0%	18	0.00%	94.7%	47.4%
Southern Tn Reg. Health - Pulaski	16	100.0%	100.0%	100.0%	100.0%	100.0%	100.0%	13	7.69%	92.9%	71.4%
Southern Tn Reg. Health - Winchester	61	100.0%	100.0%	88.5%	88.5%	100.0%	100.0%	57	0.00%	100.0%	71.9%
St Francis Hosp	192	97.4%	98.9%	98.4%	99.5%	100.0%	100.0%	190	5.26%	96.9%	90.2%
St Francis Hosp - Bartlett	2	100.0%	100.0%	100.0%	100.0%	100.0%	100.0%	۸	٨		^
St. Thomas Midtown	543	98.5%	99.6%	99.4%	99.8%	99.8%	100.0%	549	5.28%	96.4%	96.9%
St. Thomas River Park Hosp	21	100.0%	100.0%	100.0%	100.0%	100.0%	100.0%	20	0.00%	90.9%	100.0%
St. Thomas Rutherford Hosp	308	98.4%	99.7%	96.4%	96.7%	100.0%	100.0%	298	1.01%	87.4%	98.7%
Stonecrest Med Ctr	148	91.9%	97.1%	96.6%	97.3%	99.3%	100.0%	141	0.00%	60.3%	86.5%
Sumner Reg. Med Ctr	60	98.3%	100.0%	100.0%	100.0%	100.0%	100.0%	58	5.17%	98.3%	77.6%
Sweetwater Hosp Assoc	23	95.7%	100.0%	95.7%	100.0%	100.0%	100.0%	18	0.00%	90.0%	80.0%
Tennova Healthcare Newport Med Ctr	19	100.0%	100.0%	100.0%	100.0%	100.0%	100.0%	20	0.00%	100.0%	85.0%
Tennova Healthcare-Clarksville	166	94.0%	98.7%	100.0%	100.0%	100.0%	100.0%	165	4.24%	97.6%	94.6%
Tennova Healthcare-Cleveland	80	98.8%	100.0%	100.0%	100.0%	100.0%	100.0%	82	7.32%	35.4%	95.1%
Tennova North Knoxville Med Ctr	52	98.1%	98.1%	100.0%	100.0%	100.0%	100.0%	52	0.00%	96.3%	87.0%
Tristar Centennial Med Ctr	271	91.5%	100.0%	97.0%	98.9%	98.9%	100.0%	265	0.75%	55.4%	88.8%

<sup>\*</sup>Reported by birthing facility based on date of BIRTH. Screens could have been performed in a facility other than the birth hospital.

\*\*Reported by submitting facility based on date of COLLECTION of the specimen submitted. Excluded specimens collected < 24 hours of age.

+Reported by submitting facility based on date of COLLECTION of the 1st specimen submitted for an infant. Excluded records missing information on age at collection.

++Reported by submitting facility based on date of COLLECTION. Included initial specimen and repeats. Excluded records missing information on transit time.

<sup>--</sup> No births reported. Vanderbilt NICU births were listed under Vanderbilt University Medical Center, Johnson City Medical Center NICU births were listed under Johnson City Medical Center. East Tennessee Children's Hospital and LeBonheur Children's Hospital are not birthing hospitals, therefore, no births were reported.

<sup>^</sup> No specimens collected.

# Tennessee Department of Health **Newborn Screening Program**

Performance Data by Facility 1/1/2023 - 1/31/2023

Name of Birthing or Submitting Facility	Number of Births*	Critical Congenital Heart Disease (CCHD) Screen (Target 100%)*	Deaths,	Hearing Screen (Target 100%)*	Hearing Screen Excluding Deaths, Refusals and Corrected Gestational Age <36 wks	Dried Blood Spot (DBS) Screen (Target 100%)*	DBS Screen Excluding Deaths and Refusals	Number of DBS Specimens**	Unsatisfactory DBS Specimen (Target <1%)**	DBS Collected 24-36 hrs of Age (Target 100%)+	DBS Transit Time <48 Hrs from Collection (Target 100%)++
Tristar Horizon Med Ctr	64	90.6%	98.3%	98.4%	98.4%	98.4%	98.4%	59	0.00%	93.2%	89.8%
Tristar Summit Med Ctr	105	97.1%	100.0%	76.2%	78.4%	100.0%	100.0%	103	0.00%	97.0%	96.1%
Ut Med Ctr	376	93.9%	98.3%	97.1%	98.9%	99.7%	100.0%	371	3.77%	90.6%	94.1%
Vanderbilt Birth Center	14	100.0%	100.0%	100.0%	100.0%	100.0%	100.0%	11	0.00%	45.5%	90.9%
Vanderbilt Tullahoma Harton Hospital	36	100.0%	100.0%	100.0%	100.0%	100.0%	100.0%	37	0.00%	100.0%	83.8%
Vanderbilt University Hosp	406	87.9%	100.0%	93.1%	96.9%	99.5%	100.0%	332	0.60%	99.7%	93.4%
Vanderbilt University Hosp-Nicu								97	4.12%		94.4%
Vanderbilt Wilson County Hosp	45	97.8%	100.0%	97.8%	97.8%	100.0%	100.0%	43	4.65%	93.5%	80.9%
West Tn Healthcare Dyersburg Hosp	40	97.5%	100.0%	100.0%	100.0%	100.0%	100.0%	36	8.33%	97.3%	89.2%
West Tn Healthcare Volunteer Hosp	16	93.8%	93.8%	100.0%	100.0%	100.0%	100.0%	15	0.00%	46.7%	93.3%
Williamson Med Ctr	146	97.9%	100.0%	95.9%	96.6%	100.0%	100.0%	142	0.00%	89.6%	93.8%

<sup>\*</sup>Reported by birthing facility based on date of BIRTH. Screens could have been performed in a facility other than the birth hospital.

\*\*Reported by submitting facility based on date of COLLECTION of the specimen submitted. Excluded specimens collected < 24 hours of age.

+Reported by submitting facility based on date of COLLECTION of the 1st specimen submitted for an infant. Excluded records missing information on age at collection.

++Reported by submitting facility based on date of COLLECTION. Included initial specimen and repeats. Excluded records missing information on transit time.

<sup>--</sup> No births reported. Vanderbilt NICU births were listed under Vanderbilt University Medical Center, Johnson City Medical Center NICU births were listed under Johnson City Medical Center. East Tennessee Children's Hospital and LeBonheur Children's Hospital are not birthing hospitals, therefore, no births were reported.

<sup>^</sup> No specimens collected.