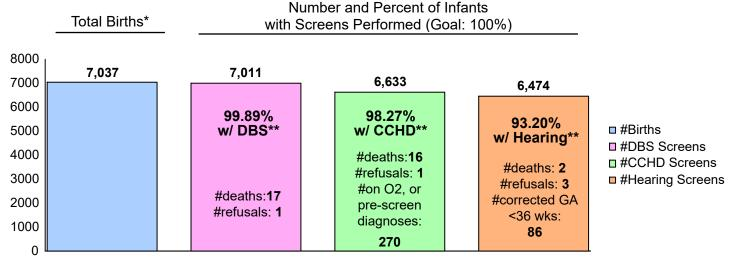
Tennessee Newborn Screening Program Report for STATE OF TENNESSEE (Hospitals Only)

Tennessee State Law (TCA 68-5-401) <u>requires</u> that all infants born in the State of Tennessee receive screening for certain conditions using a dried blood spot (DBS) screen, for critical congenital heart disease (CCHD) using pulse oximetry and for congenital hearing loss via hearing screening. Contact us with any questions: 615-532-8462.

Screens Performed for Date of BIRTH Range: 1/1/2022 - 1/31/2022

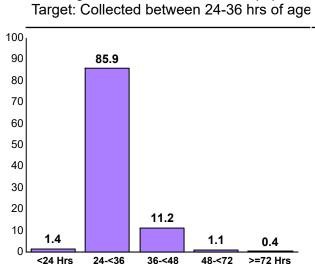


^{*}Total births include number of infants born in Tennessee hospitals. Screens could have been performed in a facility other than the birth hospital.

Unsatisfactory Specimen Rate for Date of COLLECTION Range: 1/1/2022 - 1/31/2022

The unsatisfactory specimen rate of the DBS submitted for the State (hospitals only): 2.47% (Goal <1%)

Age at Collection and Transit Time Rates for Date of COLLECTION Range: 1/1/2022 - 1/31/2022



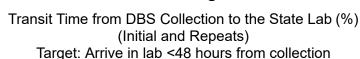
Hrs

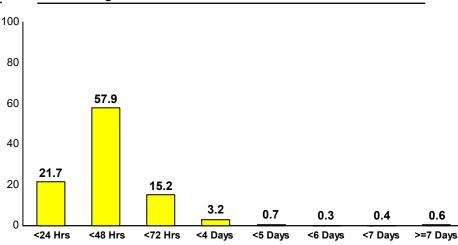
Hrs

Hrs

ITARGETI

Age at Initial DBS Collection (%)





Report Run: 2/24/2022

^{**}Excludes births without a screen due to death within two days of birth, refusal, on O2, echoed, or pre-screen diagnosis. Babies with

Tennessee Department of Health **Newborn Screening Program**

Performance Data by Facility 1/1/2022 - 1/31/2022

Name of Birthing or Submitting Facility	Number of Births*	Critical Congenital Heart Disease (CCHD) Screen (Target 100%)*	CCHD Screen Excluding Deaths, Refusals, Echoed, On O2 and Pre-screen Diagnosis	Hearing Screen (Target 100%)*	Hearing Screen Excluding Deaths, Refusals and Corrected Gestational Age <36 wks	Dried Blood Spot (DBS) Screen (Target 100%)*	DBS Screen Excluding Deaths and Refusals	Number of DBS Specimens**	Unsatisfactory DBS Specimen (Target <1%)**	DBS Collected 24-36 hrs of Age (Target 100%)+	DBS Transit Time <48 Hrs from Collection (Target 100%)++
All Tennessee Hospitals	7,037	94.3%	98.3%	92.0%	93.2%	99.6%	99.9%	7,366	2.47%	85.9%	79.6%
Athens Reg. Med Ctr	24	100.0%	100.0%	100.0%	100.0%	100.0%	100.0%	26	3.85%	0.0%	82.1%
Baby & Co Nashville								16	6.25%	62.5%	93.8%
Ballad Health Bristol Reg. Med Ctr	118	95.8%	97.4%	99.2%	100.0%	99.2%	100.0%	109	0.92%	96.5%	84.1%
Baptist Mem Hosp-Union City	42	100.0%	100.0%	100.0%	100.0%	100.0%	100.0%	42	4.76%	83.3%	83.3%
Baptist Memorial Hosp Memphis	462	93.3%	99.3%	82.9%	85.1%	99.8%	99.8%	465	2.80%	91.9%	88.3%
Baptist Memorial Hosp-Tipton	39	97.4%	100.0%	97.4%	97.4%	97.4%	100.0%	35	0.00%	97.2%	80.6%
Blanchfield Army Community Hosp	124	97.6%	100.0%	97.6%	97.6%	100.0%	100.0%	119	2.52%	95.9%	84.7%
Blount Memorial Hosp	54	100.0%	100.0%	100.0%	100.0%	100.0%	100.0%	52	0.00%	96.3%	85.2%
Cookeville Reg. Medical								141	1.42%	97.2%	71.5%
Cumberland Med Ctr	56	96.4%	96.4%	98.2%	98.2%	100.0%	100.0%	53	1.89%	90.9%	89.3%
East Tn Children's Hosp								95	1.05%		75.2%
Erlanger East Women's Services	242	97.5%	99.2%	89.3%	89.3%	100.0%	100.0%	239	0.42%	71.6%	80.8%
Erlanger Med Ctr	236	86.9%	97.2%	78.0%	80.7%	99.2%	99.2%	254	2.36%	75.6%	75.5%
Franklin Woods Community Hosp	123	88.6%	90.8%	95.9%	95.9%	100.0%	100.0%	111	0.90%	100.0%	76.6%
Ft Sanders Reg. Med Ctr	250	98.0%	99.2%	96.0%	96.8%	99.6%	100.0%	221	0.45%	100.0%	82.8%
Greeneville Community Hosp East	43	95.3%	97.6%	95.3%	95.3%	100.0%	100.0%	43	2.33%	100.0%	93.0%
Hardin Med Ctr	20	100.0%	100.0%	100.0%	100.0%	100.0%	100.0%	19	10.53%	95.0%	80.0%
Hendersonville Med Ctr	107	92.5%	100.0%	98.1%	98.1%	100.0%	100.0%	107	1.87%	53.3%	85.0%
Henry County Med Ctr	39	89.7%	100.0%	89.7%	89.7%	100.0%	100.0%	39	7.69%	97.4%	66.7%
Indian Path Community Hosp	66	89.4%	93.7%	97.0%	97.0%	100.0%	100.0%	58	0.00%	92.1%	61.9%
Jackson-Madison Co Gen Hosp	251	92.4%	96.3%	94.4%	96.0%	100.0%	100.0%	255	0.00%	93.0%	22.4%
Johnson City Med Ctr	115	81.7%	93.1%	92.2%	98.1%	99.1%	100.0%	85	2.35%	98.8%	67.1%
Johnson City Med Ctr-Nicu								64	7.81%		40.0%
Lebonheur Children's Hosp								25	4.00%		82.8%
Leconte Med Ctr	85	97.6%	97.6%	96.5%	96.5%	100.0%	100.0%	79	1.27%	92.9%	84.5%
Lincoln Med Ctr	25	100.0%	100.0%	88.0%	88.0%	100.0%	100.0%	26	11.54%	96.2%	88.9%

^{*}Reported by birthing facility based on date of BIRTH. Screens could have been performed in a facility other than the birth hospital.

**Reported by submitting facility based on date of COLLECTION of the specimen submitted. Excluded specimens collected < 24 hours of age.

+Reported by submitting facility based on date of COLLECTION of the 1st specimen submitted for an infant. Excluded records missing information on age at collection.

++Reported by submitting facility based on date of COLLECTION. Included initial specimen and repeats. Excluded records missing information on transit time.

⁻⁻ No births reported. Vanderbilt NICU births were listed under Vanderbilt University Medical Center, Johnson City Medical Center NICU births were listed under Johnson City Medical Center. East Tennessee Children's Hospital and LeBonheur Children's Hospital are not birthing hospitals, therefore, no births were reported.

[^] No specimens collected.

Tennessee Department of Health **Newborn Screening Program**

Performance Data by Facility 1/1/2022 - 1/31/2022

Name of Birthing or Submitting Facility	Number of Births*	Critical Congenital Heart Disease (CCHD) Screen (Target 100%)*	CCHD Screen Excluding Deaths, Refusals, Echoed, On O2 and Pre-screen Diagnosis	Hearing Screen (Target 100%)*	Hearing Screen Excluding Deaths, Refusals and Corrected Gestational Age <36 wks	Dried Blood Spot (DBS) Screen (Target 100%)*	DBS Screen Excluding Deaths and Refusals	Number of DBS Specimens**	Unsatisfactory DBS Specimen (Target <1%)**	DBS Collected 24-36 hrs of Age (Target 100%)+	DBS Transit Time <48 Hrs from Collection (Target 100%)++
Livingston Reg. Hosp	28	100.0%	100.0%	96.4%	96.4%	100.0%	100.0%	28	14.29%	100.0%	75.0%
Maury Reg. Hosp	133	98.5%	100.0%	97.0%	97.0%	100.0%	100.0%	141	3.55%	83.3%	92.2%
Methodist Healthcare-Germantown	376	94.1%	99.7%	97.1%	98.9%	99.7%	100.0%	389	0.51%	93.2%	87.7%
Methodist Hosp-South	70	92.9%	98.5%	97.1%	98.6%	100.0%	100.0%	69	0.00%	94.4%	86.1%
Methodist Med Ctr Oak Ridge	38	92.1%	92.1%	76.3%	78.4%	100.0%	100.0%	33	3.03%	82.1%	92.3%
Metro Nashville General Hosp	34	100.0%	100.0%	100.0%	100.0%	100.0%	100.0%	35	2.86%	100.0%	85.7%
Morristown-Hamblen Healthcare	61	98.4%	98.4%	98.4%	98.4%	100.0%	100.0%	60	0.00%	100.0%	85.0%
Northcrest Med Ctr	42	97.6%	100.0%	97.6%	97.6%	100.0%	100.0%	41	0.00%	95.3%	90.7%
Park Ridge East Hosp	188	98.4%	98.9%	89.4%	89.4%	100.0%	100.0%	207	0.48%	95.4%	68.3%
Parkwest Med Ctr	142	97.9%	98.6%	88.0%	88.7%	100.0%	100.0%	136	2.21%	95.7%	92.2%
Reg. Med Ctr At Memphis	233	90.6%	97.7%	91.4%	95.9%	99.6%	100.0%	238	4.62%	89.1%	78.8%
Riverview Reg. Med Ctr	6	100.0%	100.0%	100.0%	100.0%	100.0%	100.0%	8	12.50%	100.0%	37.5%
Southern Tn Reg. Health - Lawrenceburg	18	94.4%	94.4%	5.6%	5.6%	94.4%	94.4%	18	11.11%	100.0%	72.2%
Southern Tn Reg. Health - Pulaski	7	100.0%	100.0%			100.0%	100.0%	7	14.29%	100.0%	100.0%
Southern Tn Reg. Health - Winchester	75	100.0%	100.0%	85.3%	87.7%	100.0%	100.0%	72	2.78%	100.0%	48.6%
St Francis Hosp	163	93.3%	94.4%	99.4%	100.0%	100.0%	100.0%	161	5.59%	97.5%	93.8%
St Francis Hosp - Bartlett	27	96.3%	96.3%	100.0%	100.0%	100.0%	100.0%	25	0.00%	85.2%	85.2%
St. Thomas Midtown	557	96.8%	98.0%	94.8%	95.5%	99.6%	99.8%	547	2.19%	58.0%	90.0%
St. Thomas River Park Hosp	43	97.7%	100.0%	97.7%	97.7%	100.0%	100.0%	42	0.00%	100.0%	95.3%
St. Thomas Rutherford Hosp	295	96.3%	99.6%	97.3%	97.6%	100.0%	100.0%	296	2.70%	86.2%	88.3%
Stonecrest Med Ctr	80	95.0%	98.7%	100.0%	100.0%	100.0%	100.0%	85	1.18%	94.1%	68.2%
Sumner Reg. Med Ctr	66	98.5%	100.0%	100.0%	100.0%	100.0%	100.0%	61	1.64%	98.4%	75.4%
Sweetwater Hosp Assoc	22	95.5%	95.5%	95.5%	100.0%	100.0%	100.0%	23	4.35%	91.3%	70.8%
Tennova Healthcare Newport Med Ctr	15	93.3%	100.0%	100.0%	100.0%	100.0%	100.0%	15	13.33%	100.0%	93.3%
Tennova Healthcare-Clarksville	171	96.5%	98.8%	98.2%	98.8%	98.8%	99.4%	165	3.64%	98.8%	79.4%
Tennova Healthcare-Cleveland	74	100.0%	100.0%	90.5%	90.5%	100.0%	100.0%	80	0.00%	44.3%	97.5%
Tennova North Knoxville Med Ctr	46	100.0%	100.0%	97.8%	97.8%	100.0%	100.0%	46	0.00%	100.0%	73.9%

^{*}Reported by birthing facility based on date of BIRTH. Screens could have been performed in a facility other than the birth hospital.

**Reported by submitting facility based on date of COLLECTION of the specimen submitted. Excluded specimens collected < 24 hours of age.

+Reported by submitting facility based on date of COLLECTION of the 1st specimen submitted for an infant. Excluded records missing information on age at collection.

++Reported by submitting facility based on date of COLLECTION. Included initial specimen and repeats. Excluded records missing information on transit time.

⁻⁻ No births reported. Vanderbilt NICU births were listed under Vanderbilt University Medical Center, Johnson City Medical Center NICU births were listed under Johnson City Medical Center. East Tennessee Children's Hospital and LeBonheur Children's Hospital are not birthing hospitals, therefore, no births were reported.

[^] No specimens collected.

Tennessee Department of Health **Newborn Screening Program**

Performance Data by Facility 1/1/2022 - 1/31/2022

Name of Birthing or Submitting Facility	Number of Births*	Critical Congenital Heart Disease (CCHD) Screen (Target 100%)*	Deaths,	Hearing Screen (Target 100%)*	Hearing Screen Excluding Deaths, Refusals and Corrected Gestational Age <36 wks	Dried Blood Spot (DBS) Screen (Target 100%)*	DBS Screen Excluding Deaths and Refusals	Number of DBS Specimens**	Unsatisfactory DBS Specimen (Target <1%)**	DBS Collected 24-36 hrs of Age (Target 100%)+	DBS Transit Time <48 Hrs from Collection (Target 100%)++
Tristar Centennial Med Ctr	267	91.0%	98.4%	91.4%	94.6%	98.1%	99.6%	288	3.13%	49.3%	62.9%
Tristar Horizon Med Ctr	40	92.5%	100.0%	90.0%	94.7%	100.0%	100.0%	36	5.56%	94.4%	66.7%
Tristar Summit Med Ctr	117	98.3%	100.0%	76.9%	77.6%	100.0%	100.0%	122	0.82%	96.7%	86.9%
Ut Med Ctr	315	91.4%	97.3%	93.7%	94.9%	99.7%	99.7%	323	7.43%	84.6%	67.4%
Vanderbilt Tullahoma Harton Hospital	39	97.4%	100.0%	84.6%	84.6%	100.0%	100.0%	38	5.26%	95.0%	82.5%
Vanderbilt University Hosp	462	88.1%	97.8%	81.8%	83.4%	98.7%	100.0%	381	0.00%	99.5%	90.9%
Vanderbilt University Hosp-Nicu								112	3.57%		85.5%
Vanderbilt Wilson County Hosp	68	92.6%	96.9%	94.1%	94.1%	100.0%	100.0%	65	4.62%	94.1%	77.9%
West Tn Healthcare Dyersburg Hosp	43	95.3%	100.0%	95.3%	95.3%	100.0%	100.0%	44	13.64%	97.6%	90.7%
West Tn Healthcare Volunteer Hosp	24	91.7%	100.0%	95.8%	100.0%	100.0%	100.0%	24	0.00%	83.3%	100.0%
Williamson Med Ctr	131	96.9%	100.0%	97.7%	97.7%	100.0%	100.0%	127	2.36%	88.2%	90.6%

^{*}Reported by birthing facility based on date of BIRTH. Screens could have been performed in a facility other than the birth hospital.

**Reported by submitting facility based on date of COLLECTION of the specimen submitted. Excluded specimens collected < 24 hours of age.

+Reported by submitting facility based on date of COLLECTION of the 1st specimen submitted for an infant. Excluded records missing information on age at collection.

++Reported by submitting facility based on date of COLLECTION. Included initial specimen and repeats. Excluded records missing information on transit time.

⁻⁻ No births reported. Vanderbilt NICU births were listed under Vanderbilt University Medical Center, Johnson City Medical Center NICU births were listed under Johnson City Medical Center. East Tennessee Children's Hospital and LeBonheur Children's Hospital are not birthing hospitals, therefore, no births were reported.

[^] No specimens collected.