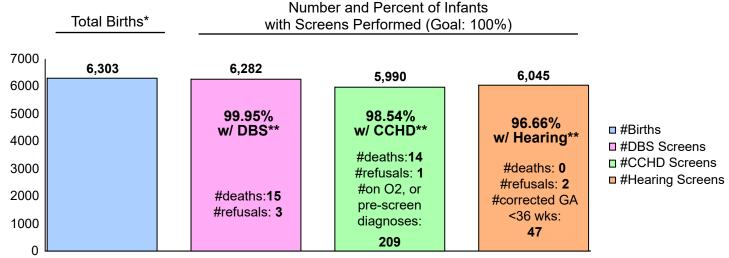
Tennessee Newborn Screening Program Report for STATE OF TENNESSEE (Hospitals Only)

Tennessee State Law (TCA 68-5-401) <u>requires</u> that all infants born in the State of Tennessee receive screening for certain conditions using a dried blood spot (DBS) screen, for critical congenital heart disease (CCHD) using pulse oximetry and for congenital hearing loss via hearing screening. Contact us with any questions: 615-532-8462.

Screens Performed for Date of BIRTH Range: 2/1/2022 - 2/28/2022

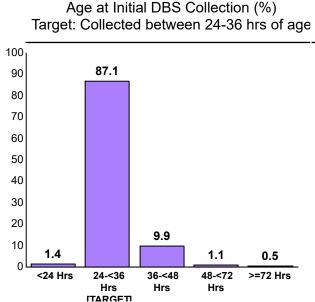


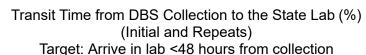
^{*}Total births include number of infants born in Tennessee hospitals. Screens could have been performed in a facility other than the birth hospital.

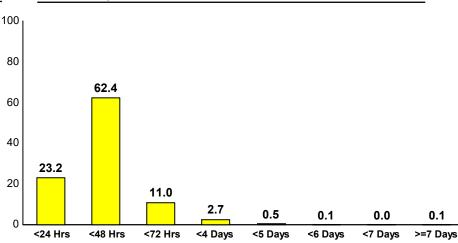
Unsatisfactory Specimen Rate for Date of COLLECTION Range: 2/1/2022 - 2/28/2022

The unsatisfactory specimen rate of the DBS submitted for the State (hospitals only): 2.00% (Goal <1%)

Age at Collection and Transit Time Rates for Date of COLLECTION Range: 2/1/2022 - 2/28/2022







^{**}Excludes births without a screen due to death within two days of birth, refusal, on O2, echoed, or pre-screen diagnosis. Babies with

Tennessee Department of Health **Newborn Screening Program**

Performance Data by Facility 2/1/2022 - 2/28/2022

Name of Birthing or Submitting Facility	Number of Births*	Critical Congenital Heart Disease (CCHD) Screen (Target 100%)*	CCHD Screen Excluding Deaths, Refusals, Echoed, On O2 and Pre-screen Diagnosis	Hearing Screen (Target 100%)*	Hearing Screen Excluding Deaths, Refusals and Corrected Gestational Age <36 wks	Dried Blood Spot (DBS) Screen (Target 100%)*	DBS Screen Excluding Deaths and Refusals	Number of DBS Specimens**	Unsatisfactory DBS Specimen (Target <1%)**	DBS Collected 24-36 hrs of Age (Target 100%)+	DBS Transit Time <48 Hrs from Collection (Target 100%)++
All Tennessee Facilities	6,303	95.0%	98.5%	95.9%	96.7%	99.7%	100.0%	6,540	2.00%	87.1%	85.6%
Athens Reg. Med Ctr	24	100.0%	100.0%	100.0%	100.0%	100.0%	100.0%	25		0.0%	96.0%
Baby & Co Nashville								15	20.00%	80.0%	93.3%
Ballad Health Bristol Reg. Med Ctr	99	91.9%	95.8%	98.0%	98.0%	100.0%	100.0%	99	2.02%	95.1%	81.6%
Baptist Mem Hosp-Union City	34	97.1%	97.1%	97.1%	97.1%	100.0%	100.0%	37	10.81%	94.4%	75.7%
Baptist Memorial Hosp Memphis	380	95.5%	99.5%	94.2%	95.5%	99.7%	99.7%	380	1.32%	92.1%	96.3%
Baptist Memorial Hosp-Tipton	22	95.5%	100.0%	100.0%	100.0%	100.0%	100.0%	19	0.00%	86.4%	90.9%
Blanchfield Army Community Hosp	108	96.3%	99.0%	100.0%	100.0%	100.0%	100.0%	109	0.00%	96.2%	96.4%
Blount Memorial Hosp	55	96.4%	98.1%	96.4%	96.4%	98.2%	100.0%	57	1.75%	96.5%	94.8%
Cookeville Reg. Medical								88	2.27%	96.7%	81.1%
Cumberland Med Ctr	51	98.0%	98.0%	98.0%	98.0%	100.0%	100.0%	49	0.00%	92.2%	90.2%
East Tn Children's Hosp								115	0.87%		85.3%
Erlanger East Women's Services	251	97.6%	98.8%	96.0%	96.0%	99.6%	100.0%	261	1.92%	79.9%	90.0%
Erlanger Med Ctr	181	85.6%	96.3%	91.7%	93.8%	98.9%	100.0%	188	2.13%	73.2%	93.9%
Franklin Woods Community Hosp	137	96.4%	97.8%	100.0%	100.0%	100.0%	100.0%	140	0.71%	99.3%	91.4%
Ft Sanders Reg. Med Ctr	226	94.7%	96.4%	91.2%	93.6%	98.7%	99.6%	195	0.00%	100.0%	87.7%
Greeneville Community Hosp East	28	100.0%	100.0%	92.9%	92.9%	100.0%	100.0%	27	0.00%	96.2%	88.9%
Hardin Med Ctr	17	88.2%	93.8%	100.0%	100.0%	100.0%	100.0%	17	5.88%	94.4%	77.8%
Hendersonville Med Ctr	87	95.4%	100.0%	98.9%	98.9%	100.0%	100.0%	88	1.14%	89.9%	95.5%
Henry County Med Ctr	45	95.6%	100.0%	93.3%	93.3%	100.0%	100.0%	46	2.17%	100.0%	76.1%
Indian Path Community Hosp	73	97.3%	98.6%	100.0%	100.0%	100.0%	100.0%	69	0.00%	98.6%	67.1%
Jackson-Madison Co Gen Hosp	253	92.9%	96.7%	90.1%	91.2%	100.0%	100.0%	253	0.40%	96.8%	49.8%
Johnson City Med Ctr	90	85.6%	95.1%	96.7%	100.0%	100.0%	100.0%	72	0.00%	100.0%	73.6%
Johnson City Med Ctr-Nicu								43	6.98%		25.6%
Lebonheur Children's Hosp								35	8.57%		60.0%
Leconte Med Ctr	74	98.6%	100.0%	98.6%	98.6%	100.0%	100.0%	68	1.47%	93.2%	95.9%
Lincoln Med Ctr	18	94.4%	94.4%	88.9%	88.9%	94.4%	94.4%	17	0.00%	100.0%	94.1%

^{*}Reported by birthing facility based on date of BIRTH. Screens could have been performed in a facility other than the birth hospital.

**Reported by submitting facility based on date of COLLECTION of the specimen submitted. Excluded specimens collected < 24 hours of age.

+Reported by submitting facility based on date of COLLECTION of the 1st specimen submitted for an infant. Excluded records missing information on age at collection.

++Reported by submitting facility based on date of COLLECTION. Included initial specimen and repeats. Excluded records missing information on transit time.

⁻⁻ No births reported. Vanderbilt NICU births were listed under Vanderbilt University Medical Center, Johnson City Medical Center NICU births were listed under Johnson City Medical Center. East Tennessee Children's Hospital and LeBonheur Children's Hospital are not birthing hospitals, therefore, no births were reported.

[^] No specimens collected.

Tennessee Department of Health **Newborn Screening Program**

Performance Data by Facility 2/1/2022 - 2/28/2022

Name of Birthing or Submitting Facility	Number of Births*	Critical Congenital Heart Disease (CCHD) Screen (Target 100%)*	CCHD Screen Excluding Deaths, Refusals, Echoed, On O2 and Pre-screen Diagnosis	Hearing Screen (Target 100%)*	Hearing Screen Excluding Deaths, Refusals and Corrected Gestational Age <36 wks	Dried Blood Spot (DBS) Screen (Target 100%)*	DBS Screen Excluding Deaths and Refusals	Number of DBS Specimens**	Unsatisfactory DBS Specimen (Target <1%)**	100%)+	DBS Transit Time <48 Hrs from Collection (Target 100%)++
Livingston Reg. Hosp	23	100.0%	100.0%	95.7%	95.7%	100.0%	100.0%	21	23.81%	90.9%	100.0%
Maury Reg. Hosp	111	94.6%	100.0%	99.1%	99.1%	99.1%	100.0%	111	0.00%	77.7%	93.8%
Methodist Healthcare-Germantown	300	95.0%	99.3%	98.7%	99.0%	99.3%	100.0%	296	0.00%	93.5%	89.6%
Methodist Hosp-South	66	98.5%	100.0%	100.0%	100.0%	100.0%	100.0%	62	1.61%	95.3%	81.3%
Methodist Med Ctr Oak Ridge	38	100.0%	100.0%	97.4%	97.4%	100.0%	100.0%	35	2.86%	94.4%	86.1%
Metro Nashville General Hosp	20	95.0%	100.0%	95.0%	95.0%	100.0%	100.0%	24	0.00%	100.0%	91.7%
Morristown-Hamblen Healthcare	56	94.6%	94.6%	92.9%	92.9%	100.0%	100.0%	47	0.00%	100.0%	100.0%
Northcrest Med Ctr	43	86.0%	100.0%	100.0%	100.0%	100.0%	100.0%	38	0.00%	94.9%	100.0%
Other Non-Birthing Hosps	1	100.0%	100.0%	100.0%	100.0%	100.0%	100.0%	٨	٨		^
Park Ridge East Hosp	183	98.4%	99.4%	95.1%	96.1%	100.0%	100.0%	182	0.55%	97.7%	51.4%
Parkwest Med Ctr	155	100.0%	100.0%	93.5%	93.5%	100.0%	100.0%	151	0.66%	97.4%	96.8%
Reg. Med Ctr At Memphis	180	91.1%	98.8%	95.6%	97.2%	99.4%	100.0%	180	2.22%	84.1%	89.8%
Riverview Reg. Med Ctr	6	83.3%	83.3%	100.0%	100.0%	100.0%	100.0%	4	25.00%	100.0%	75.0%
Southern Tn Reg. Health - Lawrenceburg	17	94.1%	94.1%	11.8%	11.8%	100.0%	100.0%	16	12.50%	100.0%	81.3%
Southern Tn Reg. Health - Pulaski	8	100.0%	100.0%	62.5%	62.5%	100.0%	100.0%	8	0.00%	100.0%	87.5%
Southern Tn Reg. Health - Winchester	51	98.0%	100.0%	96.1%	96.1%	100.0%	100.0%	50	2.00%	97.9%	43.1%
St Francis Hosp	132	95.5%	95.5%	99.2%	99.2%	100.0%	100.0%	133	6.77%	97.1%	86.0%
St Francis Hosp - Bartlett	25	96.0%	100.0%	100.0%	100.0%	100.0%	100.0%	24	4.17%	92.0%	96.0%
St. Thomas Midtown	508	97.0%	98.4%	95.7%	97.4%	99.8%	100.0%	513	3.70%	59.0%	93.2%
St. Thomas River Park Hosp	33	100.0%	100.0%	100.0%	100.0%	100.0%	100.0%	29	0.00%	96.7%	100.0%
St. Thomas Rutherford Hosp	307	96.7%	99.7%	99.7%	99.7%	100.0%	100.0%	302	0.33%	87.1%	95.7%
Stonecrest Med Ctr	91	94.5%	95.6%	100.0%	100.0%	100.0%	100.0%	93	3.23%	88.9%	58.1%
Sumner Reg. Med Ctr	59	94.9%	100.0%	100.0%	100.0%	100.0%	100.0%	58	0.00%	100.0%	72.4%
Sweetwater Hosp Assoc	13	92.3%	92.3%	100.0%	100.0%	100.0%	100.0%	13	0.00%	100.0%	84.6%
Sycamore Shoals Hosp	1	100.0%	100.0%	100.0%	100.0%	100.0%	100.0%	۸	۸		٨
Tennova Healthcare Newport Med Ctr	9	88.9%	100.0%	100.0%	100.0%	100.0%	100.0%	8	0.00%	100.0%	75.0%
Tennova Healthcare-Clarksville	170	97.1%	99.4%	99.4%	99.4%	100.0%	100.0%	174	1.15%	98.8%	96.6%

^{*}Reported by birthing facility based on date of BIRTH. Screens could have been performed in a facility other than the birth hospital.

**Reported by submitting facility based on date of COLLECTION of the specimen submitted. Excluded specimens collected < 24 hours of age.

+Reported by submitting facility based on date of COLLECTION of the 1st specimen submitted for an infant. Excluded records missing information on age at collection.

++Reported by submitting facility based on date of COLLECTION. Included initial specimen and repeats. Excluded records missing information on transit time.

⁻⁻ No births reported. Vanderbilt NICU births were listed under Vanderbilt University Medical Center, Johnson City Medical Center NICU births were listed under Johnson City Medical Center. East Tennessee Children's Hospital and LeBonheur Children's Hospital are not birthing hospitals, therefore, no births were reported.

[^] No specimens collected.

Tennessee Department of Health **Newborn Screening Program**

Performance Data by Facility 2/1/2022 - 2/28/2022

Name of Birthing or Submitting Facility	Number of Births*	Critical Congenital Heart Disease (CCHD) Screen (Target 100%)*	CCHD Screen Excluding Deaths, Refusals, Echoed, On O2 and Pre-screen Diagnosis	Hearing Screen (Target 100%)*	Hearing Screen Excluding Deaths, Refusals and Corrected Gestational Age <36 wks	Dried Blood Spot (DBS) Screen (Target 100%)*	DBS Screen Excluding Deaths and Refusals	Number of DBS Specimens**	Unsatisfactory DBS Specimen (Target <1%)**	DBS Collected 24-36 hrs of Age (Target 100%)+	DBS Transit Time <48 Hrs from Collection (Target 100%)++
Tennova Healthcare-Cleveland	71	94.4%	98.5%	93.0%	94.3%	100.0%	100.0%	70	0.00%	42.9%	98.6%
Tennova North Knoxville Med Ctr	39	100.0%	100.0%	100.0%	100.0%	100.0%	100.0%	39	0.00%	97.5%	80.0%
Tristar Centennial Med Ctr	221	95.9%	100.0%	98.2%	99.1%	99.1%	100.0%	230	2.61%	49.3%	81.0%
Tristar Horizon Med Ctr	38	97.4%	100.0%	100.0%	100.0%	100.0%	100.0%	37	2.70%	94.9%	66.7%
Tristar Summit Med Ctr	101	97.0%	100.0%	85.1%	86.0%	100.0%	100.0%	103	1.94%	97.0%	86.4%
Ut Med Ctr	308	96.1%	98.3%	99.4%	99.4%	100.0%	100.0%	312	7.37%	89.2%	75.1%
Vanderbilt Tullahoma Harton Hospital	38	100.0%	100.0%	100.0%	100.0%	100.0%	100.0%	36	2.78%	100.0%	100.0%
Vanderbilt University Hosp	403	87.8%	98.3%	92.3%	93.9%	99.0%	100.0%	338	0.89%	99.1%	94.4%
Vanderbilt University Hosp-Nicu								73	1.37%		94.9%
Vanderbilt Wilson County Hosp	48	100.0%	100.0%	91.7%	93.6%	100.0%	100.0%	47	0.00%	100.0%	72.3%
West Tn Healthcare Dyersburg Hosp	39	89.7%	97.2%	97.4%	100.0%	100.0%	100.0%	36	5.56%	92.3%	79.5%
West Tn Healthcare Volunteer Hosp	20	90.0%	100.0%	95.0%	95.0%	95.0%	100.0%	17	0.00%	72.2%	83.3%
Williamson Med Ctr	118	98.3%	100.0%	99.2%	99.2%	100.0%	100.0%	118	0.00%	95.8%	99.2%

^{*}Reported by birthing facility based on date of BIRTH. Screens could have been performed in a facility other than the birth hospital.

**Reported by submitting facility based on date of COLLECTION of the specimen submitted. Excluded specimens collected < 24 hours of age.

+Reported by submitting facility based on date of COLLECTION of the 1st specimen submitted for an infant. Excluded records missing information on age at collection.

++Reported by submitting facility based on date of COLLECTION. Included initial specimen and repeats. Excluded records missing information on transit time.

⁻⁻ No births reported. Vanderbilt NICU births were listed under Vanderbilt University Medical Center, Johnson City Medical Center NICU births were listed under Johnson City Medical Center. East Tennessee Children's Hospital and LeBonheur Children's Hospital are not birthing hospitals, therefore, no births were reported.

[^] No specimens collected.