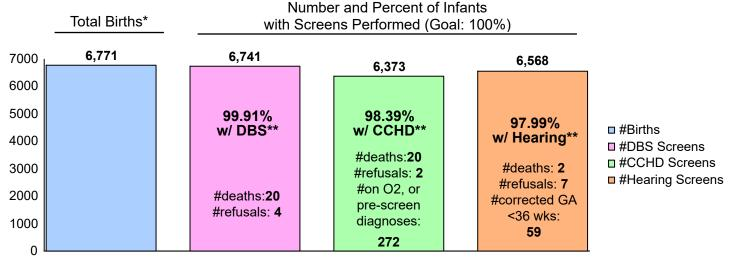
Tennessee Newborn Screening Program Report for STATE OF TENNESSEE (Hospitals Only)

Tennessee State Law (TCA 68-5-401) <u>requires</u> that all infants born in the State of Tennessee receive screening for certain conditions using a dried blood spot (DBS) screen, for critical congenital heart disease (CCHD) using pulse oximetry and for congenital hearing loss via hearing screening. Contact us with any questions: 615-532-8462.

Screens Performed for Date of BIRTH Range: 4/1/2022 - 4/30/2022

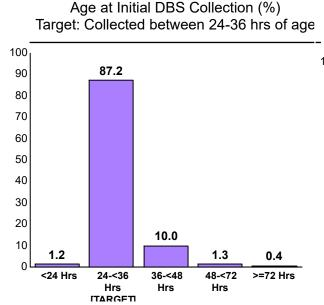


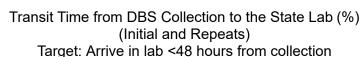
^{*}Total births include number of infants born in Tennessee hospitals. Screens could have been performed in a facility other than the birth hospital.

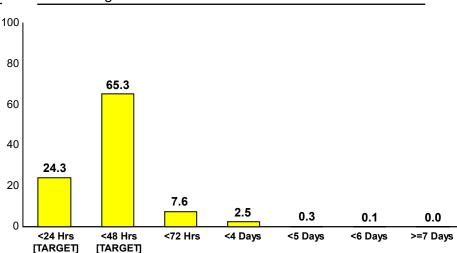
Unsatisfactory Specimen Rate for Date of COLLECTION Range: 4/1/2022 - 4/30/2022

The unsatisfactory specimen rate of the DBS submitted for the State (hospitals only): 1.89% (Goal <1%)

Age at Collection and Transit Time Rates for Date of COLLECTION Range: 4/1/2022 - 4/30/2022







Report Run: 6/2/2022

^{**}Excludes births without a screen due to death within two days of birth, refusal, on O2, echoed, or pre-screen diagnosis. Babies with

Tennessee Department of Health **Newborn Screening Program**

Performance Data by Facility 4/1/2022 - 4/30/2022

Name of Birthing or Submitting Facility	Number of Births*	Critical Congenital Heart Disease (CCHD) Screen (Target 100%)*	CCHD Screen Excluding Deaths, Refusals, Echoed, On O2 and Pre-screen Diagnosis	Hearing Screen (Target 100%)*	Hearing Screen Excluding Deaths, Refusals and Corrected Gestational Age <36 wks	Dried Blood Spot (DBS) Screen (Target 100%)*	DBS Screen Excluding Deaths and Refusals	Number of DBS Specimens**	Unsatisfactory DBS Specimen (Target <1%)**	DBS Collected 24-36 hrs of Age (Target 100%)+	DBS Transit Time <48 Hrs from Collection (Target 100%)++
All Tennessee Facilities	6,771	94.1%	98.4%	97.0%	98.0%	99.6%	99.9%	7,002	1.89%	87.2%	89.5%
Athens Reg. Med Ctr	25	100.0%	100.0%	100.0%	100.0%	100.0%	100.0%	23	0.00%	0.0%	95.8%
Ballad Health Bristol Reg. Med Ctr	98	93.9%	96.8%	100.0%	100.0%	100.0%	100.0%	94	3.19%	92.9%	87.8%
Baptist Mem Hosp-Union City	51	98.0%	98.0%	98.0%	98.0%	98.0%	98.0%	51	3.92%	90.2%	80.4%
Baptist Memorial Hosp Memphis	377	96.3%	99.7%	96.0%	98.4%	100.0%	100.0%	379	1.85%	93.5%	97.9%
Baptist Memorial Hosp-Tipton	22	90.9%	100.0%	100.0%	100.0%	100.0%	100.0%	20	0.00%	100.0%	85.7%
Blanchfield Army Community Hosp	121	99.2%	100.0%	99.2%	99.2%	99.2%	100.0%	120	0.00%	99.2%	97.5%
Blount Memorial Hosp	58	96.6%	98.2%	96.6%	96.6%	98.3%	100.0%	54	0.00%	98.2%	98.2%
Cookeville Reg. Medical	106	97.2%	100.0%	98.1%	98.1%	99.1%	100.0%	105	0.95%	99.1%	84.0%
Cumberland Med Ctr	58	98.3%	98.3%	100.0%	100.0%	100.0%	100.0%	57	1.75%	91.7%	95.0%
East Tn Children's Hosp								122	3.28%		75.0%
Erlanger East Women's Services	245	95.9%	97.9%	99.6%	99.6%	100.0%	100.0%	249	1.20%	91.5%	88.0%
Erlanger Med Ctr	178	82.6%	96.1%	92.1%	95.3%	98.9%	100.0%	186	2.15%	82.2%	93.3%
Franklin Woods Community Hosp	147	92.5%	94.4%	100.0%	100.0%	100.0%	100.0%	146	0.68%	99.3%	94.5%
Ft Sanders Reg. Med Ctr	248	94.4%	96.7%	96.4%	96.8%	100.0%	100.0%	218	3.21%	100.0%	88.5%
Greeneville Community Hosp East	33	84.8%	96.6%	93.9%	96.9%	100.0%	100.0%	31	0.00%	100.0%	96.8%
Hardin Med Ctr	12	100.0%	100.0%	100.0%	100.0%	100.0%	100.0%	12	0.00%	100.0%	100.0%
Hendersonville Med Ctr	97	94.8%	98.9%	99.0%	99.0%	99.0%	100.0%	102	1.96%	93.1%	93.1%
Henry County Med Ctr	44	97.7%	100.0%	93.2%	95.3%	100.0%	100.0%	44	0.00%	97.8%	95.6%
Indian Path Community Hosp	76	96.1%	98.6%	100.0%	100.0%	100.0%	100.0%	76	2.63%	96.2%	62.0%
Jackson-Madison Co Gen Hosp	249	88.4%	96.9%	96.0%	99.2%	100.0%	100.0%	243	1.65%	96.0%	88.0%
Johnson City Med Ctr	93	83.9%	100.0%	97.8%	98.9%	100.0%	100.0%	71	4.23%	100.0%	84.5%
Johnson City Med Ctr-Nicu								48	2.08%		54.2%
Lebonheur Children's Hosp							-	18	0.00%		72.2%
Leconte Med Ctr	70	98.6%	98.6%	100.0%	100.0%	100.0%	100.0%	68	2.94%	94.3%	87.3%
Lincoln Med Ctr	24	95.8%	95.8%	100.0%	100.0%	100.0%	100.0%	23	4.35%	95.8%	83.3%
Livingston Reg. Hosp	33	93.9%	96.9%	100.0%	100.0%	100.0%	100.0%	31	9.68%	100.0%	100.0%

^{*}Reported by birthing facility based on date of BIRTH. Screens could have been performed in a facility other than the birth hospital.

**Reported by submitting facility based on date of COLLECTION of the specimen submitted. Excluded specimens collected < 24 hours of age.

+Reported by submitting facility based on date of COLLECTION of the 1st specimen submitted for an infant. Excluded records missing information on age at collection.

++Reported by submitting facility based on date of COLLECTION. Included initial specimen and repeats. Excluded records missing information on transit time.

⁻⁻ No births reported. Vanderbilt NICU births were listed under Vanderbilt University Medical Center, Johnson City Medical Center NICU births were listed under Johnson City Medical Center. East Tennessee Children's Hospital and LeBonheur Children's Hospital are not birthing hospitals, therefore, no births were reported.

[^] No specimens collected.

Tennessee Department of Health **Newborn Screening Program**

Performance Data by Facility 4/1/2022 - 4/30/2022

Name of Birthing or Submitting Facility	Number of Births*	Critical Congenital Heart Disease (CCHD) Screen (Target 100%)*	CCHD Screen Excluding Deaths, Refusals, Echoed, On O2 and Pre-screen Diagnosis	Hearing Screen (Target 100%)*	Hearing Screen Excluding Deaths, Refusals and Corrected Gestational Age <36 wks	Dried Blood Spot (DBS) Screen (Target 100%)*	DBS Screen Excluding Deaths and Refusals	Number of DBS Specimens**	Unsatisfactory DBS Specimen (Target <1%)**	DBS Collected 24-36 hrs of Age (Target 100%)+	DBS Transit Time <48 Hrs from Collection (Target 100%)++
Maury Reg. Hosp	134	93.3%	100.0%	94.0%	94.7%	100.0%	100.0%	146	0.68%	82.5%	91.1%
Methodist Healthcare-Germantown	350	94.9%	99.4%	98.0%	98.0%	99.4%	100.0%	354	0.00%	92.7%	98.6%
Methodist Hosp-South	52	96.2%	98.0%	100.0%	100.0%	100.0%	100.0%	51	0.00%	92.3%	96.2%
Methodist Med Ctr Oak Ridge	35	100.0%	100.0%	97.1%	97.1%	100.0%	100.0%	37	0.00%	100.0%	100.0%
Metro Nashville General Hosp	26	96.2%	100.0%	96.2%	100.0%	100.0%	100.0%	26	0.00%	96.0%	88.5%
Morristown-Hamblen Healthcare	62	100.0%	100.0%	100.0%	100.0%	100.0%	100.0%	61	3.28%	100.0%	91.8%
Northcrest Med Ctr	32	90.6%	96.7%	96.9%	96.9%	96.9%	96.9%	32	0.00%	100.0%	100.0%
Other Non-Birthing Hosps	1	100.0%	100.0%	100.0%	100.0%	100.0%	100.0%	۸	۸		^
Park Ridge East Hosp	196	99.5%	100.0%	94.9%	94.9%	100.0%	100.0%	207	0.48%	94.6%	66.3%
Parkwest Med Ctr	140	98.6%	99.3%	100.0%	100.0%	100.0%	100.0%	144	0.69%	98.0%	91.8%
Reg. Med Ctr At Memphis	191	88.0%	98.8%	91.6%	96.7%	96.9%	100.0%	189	6.88%	88.5%	84.6%
Riverview Reg. Med Ctr	5	100.0%	100.0%	100.0%	100.0%	100.0%	100.0%	5	0.00%	100.0%	100.0%
Southern Tn Reg. Health - Lawrenceburg	21	90.5%	95.0%	71.4%	71.4%	95.2%	95.2%	21	4.76%	100.0%	50.0%
Southern Tn Reg. Health - Pulaski	9	88.9%	88.9%	100.0%	100.0%	100.0%	100.0%	9	0.00%	100.0%	87.5%
Southern Tn Reg. Health - Winchester	63	98.4%	100.0%	100.0%	100.0%	100.0%	100.0%	64	0.00%	93.8%	44.6%
St Francis Hosp	147	93.9%	93.9%	99.3%	99.3%	99.3%	100.0%	148	3.38%	99.3%	98.6%
St. Thomas Midtown	512	96.7%	99.2%	95.3%	95.9%	99.8%	100.0%	517	4.26%	53.2%	97.3%
St. Thomas River Park Hosp	25	92.0%	100.0%	100.0%	100.0%	100.0%	100.0%	24	0.00%	96.0%	100.0%
St. Thomas Rutherford Hosp	320	95.3%	96.8%	99.4%	99.4%	99.7%	100.0%	336	1.19%	88.4%	97.6%
Stonecrest Med Ctr	80	98.8%	98.8%	100.0%	100.0%	100.0%	100.0%	86	0.00%	76.5%	80.0%
Sumner Reg. Med Ctr	46	95.7%	100.0%	100.0%	100.0%	100.0%	100.0%	47	0.00%	100.0%	57.4%
Sweetwater Hosp Assoc	22	90.9%	90.9%	100.0%	100.0%	100.0%	100.0%	21	0.00%	95.5%	68.2%
Tennova Healthcare Newport Med Ctr	10	100.0%	100.0%	100.0%	100.0%	100.0%	100.0%	8	12.50%	100.0%	100.0%
Tennova Healthcare-Clarksville	180	92.8%	98.2%	99.4%	99.4%	99.4%	99.4%	176	0.57%	96.6%	93.9%
Tennova Healthcare-Cleveland	78	93.6%	98.6%	98.7%	100.0%	98.7%	100.0%	81	3.70%	37.0%	93.8%
Tennova North Knoxville Med Ctr	56	96.4%	96.4%	100.0%	100.0%	100.0%	100.0%	55	1.82%	98.2%	85.7%
The Farm Midwifery Center	1	0.0%	0.0%	0.0%	0.0%	0.0%	0.0%	۸	٨		۸

^{*}Reported by birthing facility based on date of BIRTH. Screens could have been performed in a facility other than the birth hospital.

**Reported by submitting facility based on date of COLLECTION of the specimen submitted. Excluded specimens collected < 24 hours of age.

+Reported by submitting facility based on date of COLLECTION of the 1st specimen submitted for an infant. Excluded records missing information on age at collection.

++Reported by submitting facility based on date of COLLECTION. Included initial specimen and repeats. Excluded records missing information on transit time.

⁻⁻ No births reported. Vanderbilt NICU births were listed under Vanderbilt University Medical Center, Johnson City Medical Center NICU births were listed under Johnson City Medical Center. East Tennessee Children's Hospital and LeBonheur Children's Hospital are not birthing hospitals, therefore, no births were reported.

[^] No specimens collected.

Tennessee Department of Health **Newborn Screening Program**

Performance Data by Facility 4/1/2022 - 4/30/2022

Name of Birthing or Submitting Facility	Number of Births*	Critical Congenital Heart Disease (CCHD) Screen (Target 100%)*	CCHD Screen Excluding Deaths, Refusals, Echoed, On O2 and Pre-screen Diagnosis	Hearing Screen (Target 100%)*	Hearing Screen Excluding Deaths, Refusals and Corrected Gestational Age <36 wks	Dried Blood Spot (DBS) Screen (Target 100%)*	DBS Screen Excluding Deaths and Refusals	Number of DBS Specimens**	Unsatisfactory DBS Specimen (Target <1%)**	DBS Collected 24-36 hrs of Age (Target 100%)+	DBS Transit Time <48 Hrs from Collection (Target 100%)++
Tristar Centennial Med Ctr	297	93.6%	99.6%	97.3%	98.6%	99.3%	100.0%	322	0.93%	57.8%	85.5%
Tristar Horizon Med Ctr	50	88.0%	100.0%	92.0%	97.9%	96.0%	100.0%	47	2.13%	93.5%	78.3%
Tristar Summit Med Ctr	123	97.6%	99.2%	90.2%	92.5%	99.2%	99.2%	125	1.60%	92.8%	96.0%
Ut Med Ctr	347	93.1%	99.7%	97.4%	98.8%	100.0%	100.0%	358	3.63%	88.1%	95.5%
Vanderbilt Birth Center	20	90.0%	90.0%	100.0%	100.0%	100.0%	100.0%	20	0.00%	66.7%	85.0%
Vanderbilt Tullahoma Harton Hospital	40	100.0%	100.0%	95.0%	95.0%	100.0%	100.0%	38	0.00%	100.0%	97.4%
Vanderbilt University Hosp	391	88.2%	97.7%	94.4%	96.9%	99.5%	100.0%	321	0.31%	99.7%	83.5%
Vanderbilt University Hosp-Nicu								89	3.37%		86.9%
Vanderbilt Wilson County Hosp	59	96.6%	100.0%	100.0%	100.0%	100.0%	100.0%	57	1.75%	95.0%	71.7%
West Tn Healthcare Dyersburg Hosp	30	100.0%	100.0%	100.0%	100.0%	100.0%	100.0%	31	0.00%	100.0%	100.0%
West Tn Healthcare Volunteer Hosp	17	88.2%	88.2%	100.0%	100.0%	100.0%	100.0%	15	0.00%	87.5%	100.0%
Williamson Med Ctr	138	97.1%	100.0%	97.8%	97.8%	100.0%	100.0%	143	0.70%	90.1%	92.4%

^{*}Reported by birthing facility based on date of BIRTH. Screens could have been performed in a facility other than the birth hospital.

**Reported by submitting facility based on date of COLLECTION of the specimen submitted. Excluded specimens collected < 24 hours of age.

+Reported by submitting facility based on date of COLLECTION of the 1st specimen submitted for an infant. Excluded records missing information on age at collection.

++Reported by submitting facility based on date of COLLECTION. Included initial specimen and repeats. Excluded records missing information on transit time.

⁻⁻ No births reported. Vanderbilt NICU births were listed under Vanderbilt University Medical Center, Johnson City Medical Center NICU births were listed under Johnson City Medical Center. East Tennessee Children's Hospital and LeBonheur Children's Hospital are not birthing hospitals, therefore, no births were reported.

[^] No specimens collected.