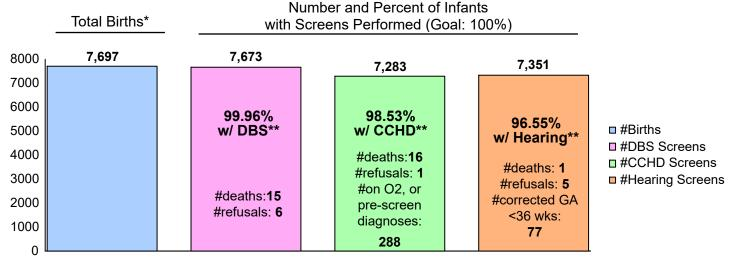
# Tennessee Newborn Screening Program Report for STATE OF TENNESSEE (Hospitals Only)

Tennessee State Law (TCA 68-5-401) <u>requires</u> that all infants born in the State of Tennessee receive screening for certain conditions using a dried blood spot (DBS) screen, for critical congenital heart disease (CCHD) using pulse oximetry and for congenital hearing loss via hearing screening. Contact us with any questions: 615-532-8462.

### Screens Performed for Date of BIRTH Range: 9/1/2021 - 9/30/2021

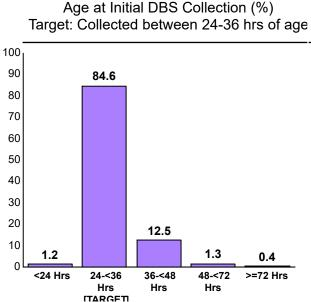


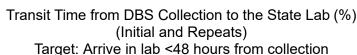
<sup>\*</sup>Total births include number of infants born in Tennessee hospitals. Screens could have been performed in a facility other than the birth hospital.

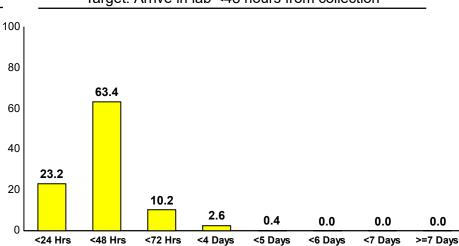
## Unsatisfactory Specimen Rate for Date of COLLECTION Range: 9/1/2021 - 9/30/2021

The unsatisfactory specimen rate of the DBS submitted for the State (hospitals only): 2.32% (Goal <1%)

#### Age at Collection and Transit Time Rates for Date of COLLECTION Range: 9/1/2021 - 9/30/2021







Report Run: 10/28/2021

<sup>\*\*</sup>Excludes births without a screen due to death within two days of birth, refusal, on O2, echoed, or pre-screen diagnosis. Babies with

## Tennessee Department of Health **Newborn Screening Program**

Performance Data by Facility 9/1/2021 - 9/30/2021

Name of Birthing or Submitting Facility	Number of Births*	Critical Congenital Heart Disease (CCHD) Screen (Target 100%)*	CCHD Screen Excluding Deaths, Refusals, Echoed, On O2 and Pre-screen Diagnosis	Hearing Screen (Target 100%)*	Hearing Screen Excluding Deaths, Refusals and Corrected Gestational Age <36 wks	Dried Blood Spot (DBS) Screen (Target 100%)*	DBS Screen Excluding Deaths and Refusals	Number of DBS Specimens**	Unsatisfactory DBS Specimen (Target <1%)**	DBS Collected 24-36 hrs of Age (Target 100%)+	DBS Transit Time <48 Hrs from Collection (Target 100%)++
All Tennessee Hospitals	7,697	94.6%	98.5%	95.5%	96.5%	99.7%	100.0%	8,002	2.32%	84.6%	86.7%
Athens Reg. Med Ctr	31	100.0%	100.0%	100.0%	100.0%	100.0%	100.0%	30	0.00%	0.0%	90.0%
Baby & Co Nashville	11	100.0%	100.0%	100.0%	100.0%	100.0%	100.0%	13	0.00%	84.6%	100.0%
Ballad Health Bristol Reg. Med Ctr	110	96.4%	99.1%	95.5%	95.5%	99.1%	100.0%	106	0.94%	98.1%	77.1%
Baptist Mem Hosp-Union City	49	95.9%	95.9%	91.8%	91.8%	100.0%	100.0%	49	2.04%	66.0%	88.0%
Baptist Memorial Hosp Memphis	508	94.7%	99.0%	95.5%	99.2%	100.0%	100.0%	501	1.20%	93.1%	89.8%
Baptist Memorial Hosp-Tipton	28	100.0%	100.0%	92.9%	92.9%	100.0%	100.0%	25	0.00%	92.6%	100.0%
Blanchfield Army Community Hosp	179	97.2%	99.4%	100.0%	100.0%	100.0%	100.0%	172	1.16%	96.6%	93.3%
Blount Memorial Hosp	61	98.4%	100.0%	98.4%	98.4%	100.0%	100.0%	59	3.39%	95.1%	91.8%
Cookeville Reg. Medical								153	2.61%	98.0%	92.3%
Cumberland Med Ctr	71	98.6%	100.0%	98.6%	98.6%	100.0%	100.0%	66	0.00%	88.9%	95.8%
East Tn Children's Hosp								131	1.53%		79.4%
Erlanger East Women's Services	276	97.5%	98.5%	98.6%	98.9%	100.0%	100.0%	282	0.00%	68.1%	81.9%
Erlanger Med Ctr	216	83.3%	92.3%	87.0%	90.0%	99.1%	99.5%	226	4.42%	73.6%	85.6%
Franklin Woods Community Hosp	164	95.1%	98.1%	100.0%	100.0%	100.0%	100.0%	159	2.52%	99.4%	98.1%
Ft Sanders Reg. Med Ctr	273	96.7%	99.2%	93.4%	93.8%	99.6%	100.0%	243	0.41%	99.2%	90.5%
Greeneville Community Hosp East	40	97.5%	97.5%	97.5%	97.5%	100.0%	100.0%	41	2.44%	100.0%	95.1%
Hardin Med Ctr	28	100.0%	100.0%	100.0%	100.0%	100.0%	100.0%	28	7.14%	100.0%	82.1%
Hendersonville Med Ctr	108	88.0%	96.0%	100.0%	100.0%	100.0%	100.0%	107	0.93%	56.2%	88.8%
Henry County Med Ctr	54	96.3%	96.3%	96.3%	98.1%	100.0%	100.0%	51	0.00%	94.2%	84.6%
Indian Path Community Hosp	53	98.1%	98.1%	100.0%	100.0%	100.0%	100.0%	52	1.92%	100.0%	59.6%
Jackson-Madison Co Gen Hosp	291	92.8%	97.1%	85.6%	86.5%	100.0%	100.0%	289	2.08%	95.6%	46.4%
Johnson City Med Ctr	119	87.4%	95.4%	97.5%	100.0%	100.0%	100.0%	90	1.11%	100.0%	72.2%
Johnson City Med Ctr-Nicu						_		53	9.43%		76.4%
Lebonheur Children's Hosp			_					31	19.35%		67.7%
Leconte Med Ctr	78	93.6%	94.8%	100.0%	100.0%	100.0%	100.0%	75	20.00%	92.3%	98.7%
Lincoln Med Ctr	20	95.0%	100.0%	90.0%	94.7%	95.0%	100.0%	20	5.00%	100.0%	95.0%

<sup>\*</sup>Reported by birthing facility based on date of BIRTH. Screens could have been performed in a facility other than the birth hospital.

\*\*Reported by submitting facility based on date of COLLECTION of the specimen submitted. Excluded specimens collected < 24 hours of age.

+Reported by submitting facility based on date of COLLECTION of the 1st specimen submitted for an infant. Excluded records missing information on age at collection.

++Reported by submitting facility based on date of COLLECTION. Included initial specimen and repeats. Excluded records missing information on transit time.

<sup>--</sup> No births reported. Vanderbilt NICU births were listed under Vanderbilt University Medical Center, Johnson City Medical Center NICU births were listed under Johnson City Medical Center. East Tennessee Children's Hospital and LeBonheur Children's Hospital are not birthing hospitals, therefore, no births were reported.

<sup>^</sup> No specimens collected.

## Tennessee Department of Health **Newborn Screening Program**

Performance Data by Facility 9/1/2021 - 9/30/2021

Name of Birthing or Submitting Facility	Number of Births*	Critical Congenital Heart Disease (CCHD) Screen (Target 100%)*	CCHD Screen Excluding Deaths, Refusals, Echoed, On O2 and Pre-screen Diagnosis	Hearing Screen (Target 100%)*	Hearing Screen Excluding Deaths, Refusals and Corrected Gestational Age <36 wks	Dried Blood Spot (DBS) Screen (Target 100%)*	DBS Screen Excluding Deaths and Refusals	Number of DBS Specimens**	Unsatisfactory DBS Specimen (Target <1%)**	DBS Collected 24-36 hrs of Age (Target 100%)+	DBS Transit Time <48 Hrs from Collection (Target 100%)++
Livingston Reg. Hosp	33	93.9%	93.9%	97.0%	97.0%	97.0%	100.0%	31	6.45%	100.0%	100.0%
Maury Reg. Hosp	150	98.7%	100.0%	100.0%	100.0%	100.0%	100.0%	145	0.69%	82.1%	91.0%
Methodist Healthcare-Germantown	363	94.8%	99.7%	99.2%	99.7%	99.7%	100.0%	366	0.00%	93.7%	94.8%
Methodist Hosp-South	75	97.3%	98.6%	100.0%	100.0%	100.0%	100.0%	75	1.33%	96.1%	85.5%
Methodist Med Ctr Oak Ridge	33	100.0%	100.0%	84.8%	84.8%	100.0%	100.0%	33	3.03%	100.0%	90.9%
Metro Nashville General Hosp	40	95.0%	97.4%	100.0%	100.0%	100.0%	100.0%	39	0.00%	23.1%	89.7%
Morristown-Hamblen Healthcare	71	97.2%	100.0%	94.4%	95.7%	98.6%	100.0%	61	1.64%	95.2%	90.3%
Northcrest Med Ctr	55	98.2%	100.0%	98.2%	98.2%	100.0%	100.0%	57	0.00%	100.0%	93.0%
Park Ridge East Hosp	199	94.5%	99.5%	94.5%	97.9%	100.0%	100.0%	202	0.50%	91.5%	78.0%
Parkwest Med Ctr	166	98.8%	98.8%	98.8%	98.8%	100.0%	100.0%	162	2.47%	92.4%	92.4%
Reg. Med Ctr At Memphis	230	90.0%	98.1%	81.7%	83.9%	98.7%	100.0%	237	2.11%	88.2%	80.9%
Riverview Reg. Med Ctr	7	85.7%	85.7%	85.7%	85.7%	85.7%	85.7%	7	0.00%	100.0%	85.7%
Southern Tn Reg. Health - Lawrenceburg	15	100.0%	100.0%	93.3%	93.3%	100.0%	100.0%	16	18.75%	100.0%	56.3%
Southern Tn Reg. Health - Pulaski	6	100.0%	100.0%	0.0%	0.0%	100.0%	100.0%	6	0.00%	100.0%	100.0%
Southern Tn Reg. Health - Winchester	75	98.7%	98.7%	76.0%	76.0%	100.0%	100.0%	72	0.00%	94.7%	55.3%
St Francis Hosp	157	97.5%	100.0%	99.4%	99.4%	99.4%	100.0%	160	6.25%	97.5%	94.5%
St Francis Hosp - Bartlett	36	97.2%	97.2%	100.0%	100.0%	100.0%	100.0%	36	2.78%	100.0%	97.2%
St. Thomas Midtown	598	98.0%	99.5%	96.2%	97.0%	99.7%	100.0%	594	2.36%	55.2%	94.3%
St. Thomas River Park Hosp	50	96.0%	98.0%	98.0%	98.0%	98.0%	100.0%	47	0.00%	93.9%	98.0%
St. Thomas Rutherford Hosp	321	96.0%	98.7%	98.8%	99.1%	100.0%	100.0%	314	0.64%	72.5%	93.0%
Stonecrest Med Ctr	86	90.7%	98.7%	100.0%	100.0%	100.0%	100.0%	87	0.00%	94.3%	87.4%
Sumner Reg. Med Ctr	70	94.3%	98.5%	98.6%	98.6%	100.0%	100.0%	69	1.45%	100.0%	89.9%
Sweetwater Hosp Assoc	20	95.0%	95.0%	100.0%	100.0%	100.0%	100.0%	18	0.00%	94.7%	94.7%
Sycamore Shoals Hosp	1	100.0%	100.0%	100.0%	100.0%	100.0%	100.0%	۸	۸		٨
Tennova Healthcare Newport Med Ctr	12	100.0%	100.0%	100.0%	100.0%	100.0%	100.0%	13	0.00%	100.0%	76.9%
Tennova Healthcare-Clarksville	193	97.9%	99.0%	99.5%	100.0%	99.5%	100.0%	185	1.08%	95.7%	75.5%
Tennova Healthcare-Cleveland	103	96.1%	98.0%	96.1%	96.1%	99.0%	99.0%	99	0.00%	34.7%	97.0%

<sup>\*</sup>Reported by birthing facility based on date of BIRTH. Screens could have been performed in a facility other than the birth hospital.

\*\*Reported by submitting facility based on date of COLLECTION of the specimen submitted. Excluded specimens collected < 24 hours of age.

+Reported by submitting facility based on date of COLLECTION of the 1st specimen submitted for an infant. Excluded records missing information on age at collection.

++Reported by submitting facility based on date of COLLECTION. Included initial specimen and repeats. Excluded records missing information on transit time.

<sup>--</sup> No births reported. Vanderbilt NICU births were listed under Vanderbilt University Medical Center, Johnson City Medical Center NICU births were listed under Johnson City Medical Center. East Tennessee Children's Hospital and LeBonheur Children's Hospital are not birthing hospitals, therefore, no births were reported.

<sup>^</sup> No specimens collected.

## Tennessee Department of Health **Newborn Screening Program**

Performance Data by Facility 9/1/2021 - 9/30/2021

Name of Birthing or Submitting Facility	Number of Births*	Critical Congenital Heart Disease (CCHD) Screen (Target 100%)*	CCHD Screen Excluding Deaths, Refusals, Echoed, On O2 and Pre-screen Diagnosis	Hearing Screen (Target 100%)*	Hearing Screen Excluding Deaths, Refusals and Corrected Gestational Age <36 wks	Dried Blood Spot (DBS) Screen (Target 100%)*	DBS Screen Excluding Deaths and Refusals	Number of DBS Specimens**	Unsatisfactory DBS Specimen (Target <1%)**	DBS Collected 24-36 hrs of Age (Target 100%)+	DBS Transit Time <48 Hrs from Collection (Target 100%)++
Tennova North Knoxville Med Ctr	67	100.0%	100.0%	100.0%	100.0%	100.0%	100.0%	64	3.13%	96.9%	80.0%
The Farm Midwifery Center	1	100.0%	100.0%	100.0%	100.0%	100.0%	100.0%	1	0.00%	0.0%	100.0%
Tristar Centennial Med Ctr	315	91.7%	99.0%	95.6%	97.4%	99.4%	100.0%	347	3.75%	57.4%	89.1%
Tristar Horizon Med Ctr	55	96.4%	100.0%	100.0%	100.0%	100.0%	100.0%	56	3.57%	93.0%	63.2%
Tristar Summit Med Ctr	125	96.0%	98.4%	77.6%	77.6%	100.0%	100.0%	127	7.09%	91.5%	93.1%
Ut Med Ctr	381	93.2%	98.3%	97.1%	99.2%	100.0%	100.0%	400	4.75%	91.8%	84.9%
Vanderbilt Tullahoma Harton Hospital	35	97.1%	97.1%	94.3%	94.3%	100.0%	100.0%	40	2.50%	100.0%	87.5%
Vanderbilt University Hosp	480	86.9%	99.0%	95.4%	97.4%	99.2%	100.0%	374	0.27%	99.7%	90.1%
Vanderbilt University Hosp-Nicu								112	4.46%		88.1%
Vanderbilt Wilson County Hosp	52	98.1%	100.0%	100.0%	100.0%	100.0%	100.0%	48	0.00%	100.0%	89.8%
West Tn Healthcare Dyersburg Hosp	58	93.1%	94.7%	96.6%	96.6%	100.0%	100.0%	56	19.64%	61.4%	93.0%
West Tn Healthcare Volunteer Hosp	19	94.7%	100.0%	100.0%	100.0%	100.0%	100.0%	20	10.00%	65.0%	100.0%
Williamson Med Ctr	176	97.2%	98.8%	99.4%	99.4%	100.0%	100.0%	174	0.00%	84.1%	88.1%

<sup>\*</sup>Reported by birthing facility based on date of BIRTH. Screens could have been performed in a facility other than the birth hospital.

\*\*Reported by submitting facility based on date of COLLECTION of the specimen submitted. Excluded specimens collected < 24 hours of age.

+Reported by submitting facility based on date of COLLECTION of the 1st specimen submitted for an infant. Excluded records missing information on age at collection.

++Reported by submitting facility based on date of COLLECTION. Included initial specimen and repeats. Excluded records missing information on transit time.

<sup>--</sup> No births reported. Vanderbilt NICU births were listed under Vanderbilt University Medical Center, Johnson City Medical Center NICU births were listed under Johnson City Medical Center. East Tennessee Children's Hospital and LeBonheur Children's Hospital are not birthing hospitals, therefore, no births were reported.

<sup>^</sup> No specimens collected.