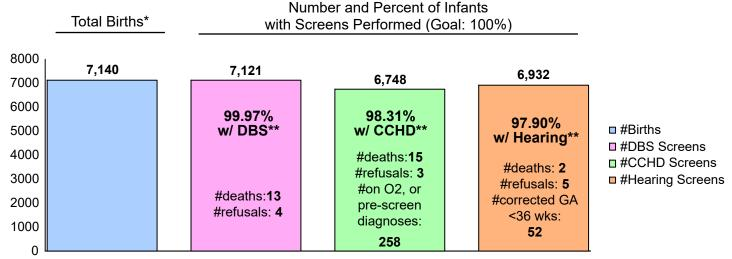
Tennessee Newborn Screening Program Report for STATE OF TENNESSEE (Hospitals Only)

Tennessee State Law (TCA 68-5-401) <u>requires</u> that all infants born in the State of Tennessee receive screening for certain conditions using a dried blood spot (DBS) screen, for critical congenital heart disease (CCHD) using pulse oximetry and for congenital hearing loss via hearing screening. Contact us with any questions: 615-532-8462.

Screens Performed for Date of BIRTH Range: 10/1/2021 - 10/31/2021

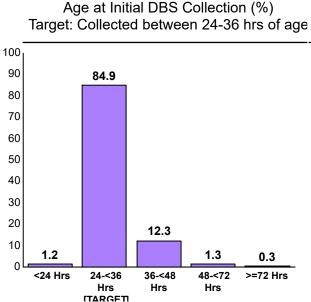


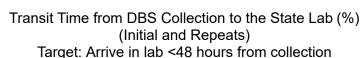
^{*}Total births include number of infants born in Tennessee hospitals. Screens could have been performed in a facility other than the birth hospital.

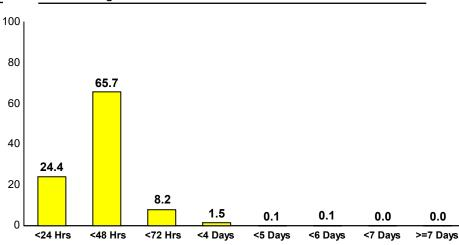
Unsatisfactory Specimen Rate for Date of COLLECTION Range: 10/1/2021 - 10/31/2021

The unsatisfactory specimen rate of the DBS submitted for the State (hospitals only): 2.10% (Goal <1%)

Age at Collection and Transit Time Rates for Date of COLLECTION Range: 10/1/2021 - 10/31/2021







Report Run: 12/2/2021

^{**}Excludes births without a screen due to death within two days of birth, refusal, on O2, echoed, or pre-screen diagnosis. Babies with

Tennessee Department of Health **Newborn Screening Program**

Performance Data by Facility 10/1/2021 - 10/31/2021

Name of Birthing or Submitting Facility	Number of Births*	Critical Congenital Heart Disease (CCHD) Screen (Target 100%)*	CCHD Screen Excluding Deaths, Refusals, Echoed, On O2 and Pre-screen Diagnosis	Hearing Screen (Target 100%)*	Hearing Screen Excluding Deaths, Refusals and Corrected Gestational Age <36 wks	Dried Blood Spot (DBS) Screen (Target 100%)*	DBS Screen Excluding Deaths and Refusals	Number of DBS Specimens**	Unsatisfactory DBS Specimen (Target <1%)**	DBS Collected 24-36 hrs of Age (Target 100%)+	DBS Transit Time <48 Hrs from Collection (Target 100%)++
All Tennessee Hospitals	7,140	94.5%	98.3%	97.1%	97.9%	99.7%	100.0%	7,558	2.10%	84.9%	90.0%
Athens Reg. Med Ctr	21	81.0%	85.0%	100.0%	100.0%	100.0%	100.0%	25	12.00%	0.0%	92.3%
Baby & Co Nashville								20	10.00%	63.2%	90.0%
Ballad Health Bristol Reg. Med Ctr	106	91.5%	95.1%	100.0%	100.0%	100.0%	100.0%	102	4.90%	95.3%	72.9%
Baptist Mem Hosp-Union City	45	93.3%	93.3%	100.0%	100.0%	100.0%	100.0%	46	6.52%	88.9%	93.5%
Baptist Memorial Hosp Memphis	425	95.8%	98.3%	98.4%	99.5%	100.0%	100.0%	431	1.39%	93.7%	97.9%
Baptist Memorial Hosp-Tipton	34	100.0%	100.0%	100.0%	100.0%	100.0%	100.0%	33	0.00%	97.1%	82.4%
Blanchfield Army Community Hosp	115	95.7%	99.1%	98.3%	98.3%	99.1%	100.0%	116	0.86%	95.0%	93.4%
Blount Memorial Hosp	75	98.7%	100.0%	93.3%	93.3%	100.0%	100.0%	76	9.21%	98.7%	89.6%
Cookeville Reg. Medical								132	0.76%	94.8%	88.2%
Cumberland Med Ctr	62	96.8%	100.0%	98.4%	100.0%	100.0%	100.0%	56	0.00%	88.7%	98.4%
East Tn Children's Hosp								120	0.00%		82.4%
Erlanger East Women's Services	271	96.7%	97.8%	99.6%	99.6%	99.6%	100.0%	275	1.82%	72.4%	88.4%
Erlanger Med Ctr	203	89.7%	98.9%	91.1%	95.4%	99.5%	100.0%	206	0.97%	76.7%	90.6%
Franklin Woods Community Hosp	130	96.2%	97.7%	99.2%	99.2%	99.2%	99.2%	126	0.79%	100.0%	94.4%
Ft Sanders Reg. Med Ctr	292	96.6%	97.9%	97.9%	98.3%	100.0%	100.0%	262	0.00%	99.2%	92.0%
Greeneville Community Hosp East	43	95.3%	100.0%	100.0%	100.0%	100.0%	100.0%	45	0.00%	100.0%	97.8%
Hardin Med Ctr	28	100.0%	100.0%	96.4%	96.4%	100.0%	100.0%	31	6.45%	93.1%	84.8%
Hendersonville Med Ctr	86	95.3%	98.8%	97.7%	100.0%	100.0%	100.0%	90	1.11%	48.4%	91.2%
Henry County Med Ctr	51	96.1%	98.0%	82.4%	82.4%	100.0%	100.0%	51	0.00%	96.2%	92.3%
Indian Path Community Hosp	72	97.2%	98.6%	98.6%	98.6%	100.0%	100.0%	73	0.00%	98.6%	85.1%
Jackson-Madison Co Gen Hosp	261	88.5%	96.3%	98.1%	98.8%	100.0%	100.0%	269	1.86%	96.3%	55.0%
Johnson City Med Ctr	111	84.7%	96.9%	91.9%	94.4%	98.2%	100.0%	74	1.35%	100.0%	81.1%
Johnson City Med Ctr-Nicu								60	8.33%		78.8%
Lebonheur Children's Hosp	1	100.0%	100.0%	0.0%		100.0%	100.0%	30	10.00%		90.0%
Leconte Med Ctr	85	97.6%	98.8%	98.8%	98.8%	100.0%	100.0%	86	2.33%	96.6%	95.4%
Lincoln Med Ctr	14	100.0%	100.0%	100.0%	100.0%	100.0%	100.0%	15	6.67%	85.7%	86.7%

^{*}Reported by birthing facility based on date of BIRTH. Screens could have been performed in a facility other than the birth hospital.

**Reported by submitting facility based on date of COLLECTION of the specimen submitted. Excluded specimens collected < 24 hours of age.

+Reported by submitting facility based on date of COLLECTION of the 1st specimen submitted for an infant. Excluded records missing information on age at collection.

++Reported by submitting facility based on date of COLLECTION. Included initial specimen and repeats. Excluded records missing information on transit time.

⁻⁻ No births reported. Vanderbilt NICU births were listed under Vanderbilt University Medical Center, Johnson City Medical Center NICU births were listed under Johnson City Medical Center. East Tennessee Children's Hospital and LeBonheur Children's Hospital are not birthing hospitals, therefore, no births were reported.

[^] No specimens collected.

Tennessee Department of Health **Newborn Screening Program**

Performance Data by Facility 10/1/2021 - 10/31/2021

Name of Birthing or Submitting Facility	Number of Births*	Critical Congenital Heart Disease (CCHD) Screen (Target 100%)*	CCHD Screen Excluding Deaths, Refusals, Echoed, On O2 and Pre-screen Diagnosis	Hearing Screen (Target 100%)*	Hearing Screen Excluding Deaths, Refusals and Corrected Gestational Age <36 wks	Dried Blood Spot (DBS) Screen (Target 100%)*	DBS Screen Excluding Deaths and Refusals	Number of DBS Specimens**	Unsatisfactory DBS Specimen (Target <1%)**	DBS Collected 24-36 hrs of Age (Target 100%)+	DBS Transit Time <48 Hrs from Collection (Target 100%)++
Livingston Reg. Hosp	36	94.4%	100.0%	97.2%	100.0%	97.2%	100.0%	29	6.90%	100.0%	96.7%
Maury Reg. Hosp	131	96.2%	100.0%	99.2%	100.0%	100.0%	100.0%	140	1.43%	87.7%	93.6%
Methodist Healthcare-Germantown	361	96.7%	100.0%	98.3%	99.2%	99.7%	100.0%	365	0.55%	92.3%	96.7%
Methodist Hosp-South	76	97.4%	98.7%	100.0%	100.0%	100.0%	100.0%	75	0.00%	93.4%	96.1%
Methodist Med Ctr Oak Ridge	40	97.5%	100.0%	72.5%	72.5%	100.0%	100.0%	38	0.00%	92.7%	95.1%
Metro Nashville General Hosp	25	88.0%	95.7%	100.0%	100.0%	100.0%	100.0%	27	0.00%	25.9%	100.0%
Morristown-Hamblen Healthcare	66	98.5%	98.5%	98.5%	98.5%	100.0%	100.0%	63	1.59%	100.0%	100.0%
Northcrest Med Ctr	48	95.8%	100.0%	100.0%	100.0%	100.0%	100.0%	49	2.04%	98.0%	95.9%
Other Non-Birthing Hosps	1	100.0%	100.0%	100.0%	100.0%	100.0%	100.0%	۸	٨		^
Park Ridge East Hosp	192	99.0%	100.0%	99.0%	99.0%	100.0%	100.0%	199	0.50%	90.7%	79.9%
Parkwest Med Ctr	181	98.9%	98.9%	97.2%	97.2%	100.0%	100.0%	177	2.82%	95.1%	91.9%
Reg. Med Ctr At Memphis	257	89.1%	95.8%	89.5%	92.7%	98.8%	99.6%	250	7.20%	84.6%	82.1%
Riverview Reg. Med Ctr	7	100.0%	100.0%	100.0%	100.0%	100.0%	100.0%	7	0.00%	100.0%	85.7%
Southern Tn Reg. Health - Lawrenceburg	32	96.9%	100.0%	78.1%	80.6%	96.9%	100.0%	34	5.88%	100.0%	50.0%
Southern Tn Reg. Health - Pulaski	14	92.9%	92.9%	100.0%	100.0%	100.0%	100.0%	14	0.00%	100.0%	100.0%
Southern Tn Reg. Health - Winchester	50	98.0%	100.0%	82.0%	82.0%	100.0%	100.0%	53	5.66%	94.1%	50.9%
St Francis Hosp	113	97.3%	100.0%	99.1%	99.1%	100.0%	100.0%	112	2.68%	96.5%	100.0%
St Francis Hosp - Bartlett	27	92.6%	100.0%	100.0%	100.0%	100.0%	100.0%	27	3.70%	96.3%	92.6%
St. Thomas Midtown	526	96.8%	98.1%	98.9%	99.4%	100.0%	100.0%	548	2.01%	58.5%	96.4%
St. Thomas River Park Hosp	46	97.8%	100.0%	100.0%	100.0%	100.0%	100.0%	45	0.00%	100.0%	100.0%
St. Thomas Rutherford Hosp	317	96.8%	98.1%	99.1%	99.4%	100.0%	100.0%	335	1.49%	72.3%	97.6%
Stonecrest Med Ctr	83	94.0%	97.5%	97.6%	97.6%	100.0%	100.0%	84	0.00%	94.2%	61.6%
Sumner Reg. Med Ctr	80	96.3%	98.7%	100.0%	100.0%	100.0%	100.0%	80	1.25%	100.0%	80.0%
Sweetwater Hosp Assoc	18	94.4%	94.4%	100.0%	100.0%	100.0%	100.0%	17	0.00%	100.0%	94.1%
Tennova Healthcare Newport Med Ctr	12	91.7%	91.7%	100.0%	100.0%	100.0%	100.0%	10	0.00%	100.0%	100.0%
Tennova Healthcare-Clarksville	167	99.4%	100.0%	99.4%	100.0%	100.0%	100.0%	175	0.57%	97.1%	90.3%
Tennova Healthcare-Cleveland	91	97.8%	97.8%	100.0%	100.0%	100.0%	100.0%	98	2.04%	39.6%	99.0%

^{*}Reported by birthing facility based on date of BIRTH. Screens could have been performed in a facility other than the birth hospital.

**Reported by submitting facility based on date of COLLECTION of the specimen submitted. Excluded specimens collected < 24 hours of age.

+Reported by submitting facility based on date of COLLECTION of the 1st specimen submitted for an infant. Excluded records missing information on age at collection.

++Reported by submitting facility based on date of COLLECTION. Included initial specimen and repeats. Excluded records missing information on transit time.

⁻⁻ No births reported. Vanderbilt NICU births were listed under Vanderbilt University Medical Center, Johnson City Medical Center NICU births were listed under Johnson City Medical Center. East Tennessee Children's Hospital and LeBonheur Children's Hospital are not birthing hospitals, therefore, no births were reported.

[^] No specimens collected.

Tennessee Department of Health **Newborn Screening Program**

Performance Data by Facility 10/1/2021 - 10/31/2021

Name of Birthing or Submitting Facility	Number of Births*	Critical Congenital Heart Disease (CCHD) Screen (Target 100%)*	Refusals, Echoed, On O2 and Pre-screen Diagnosis	Hearing Screen (Target 100%)*	Hearing Screen Excluding Deaths, Refusals and Corrected Gestational Age <36 wks	Dried Blood Spot (DBS) Screen (Target 100%)*	DBS Screen Excluding Deaths and Refusals	Number of DBS Specimens**	Unsatisfactory DBS Specimen (Target <1%)**	DBS Collected 24-36 hrs of Age (Target 100%)+	DBS Transit Time <48 Hrs from Collection (Target 100%)++
Tennova North Knoxville Med Ctr	55	98.2%	100.0%	94.5%	96.3%	100.0%	100.0%	57	3.51%	96.5%	79.7%
Tristar Centennial Med Ctr	268	93.7%	99.2%	97.0%	98.1%	99.6%	100.0%	278	5.40%	54.3%	92.9%
Tristar Horizon Med Ctr	39	89.7%	100.0%	100.0%	100.0%	100.0%	100.0%	41	0.00%	92.7%	65.9%
Tristar Summit Med Ctr	98	95.9%	100.0%	90.8%	91.8%	100.0%	100.0%	97	0.00%	93.9%	90.8%
Ut Med Ctr	385	91.4%	98.3%	95.8%	96.3%	99.5%	100.0%	387	4.39%	81.9%	97.2%
Vanderbilt Tullahoma Harton Hospital	43	97.7%	100.0%	95.3%	95.3%	100.0%	100.0%	44	2.27%	100.0%	97.7%
Vanderbilt University Hosp	456	86.4%	98.0%	96.5%	98.2%	99.1%	100.0%	389	0.51%	100.0%	92.8%
Vanderbilt University Hosp-Nicu								85	1.18%		95.5%
Vanderbilt Wilson County Hosp	62	87.1%	87.1%	98.4%	98.4%	100.0%	100.0%	66	1.52%	98.5%	81.8%
West Tn Healthcare Dyersburg Hosp	50	100.0%	100.0%	100.0%	100.0%	100.0%	100.0%	51	5.88%	62.7%	100.0%
West Tn Healthcare Volunteer Hosp	16	100.0%	100.0%	100.0%	100.0%	100.0%	100.0%	15	0.00%	56.3%	93.8%
Williamson Med Ctr	140	95.0%	99.3%	100.0%	100.0%	100.0%	100.0%	147	0.00%	93.2%	96.6%

^{*}Reported by birthing facility based on date of BIRTH. Screens could have been performed in a facility other than the birth hospital.

**Reported by submitting facility based on date of COLLECTION of the specimen submitted. Excluded specimens collected < 24 hours of age.

+Reported by submitting facility based on date of COLLECTION of the 1st specimen submitted for an infant. Excluded records missing information on age at collection.

++Reported by submitting facility based on date of COLLECTION. Included initial specimen and repeats. Excluded records missing information on transit time.

⁻⁻ No births reported. Vanderbilt NICU births were listed under Vanderbilt University Medical Center, Johnson City Medical Center NICU births were listed under Johnson City Medical Center. East Tennessee Children's Hospital and LeBonheur Children's Hospital are not birthing hospitals, therefore, no births were reported.

[^] No specimens collected.