Tennessee Health Care Innovation Initiative

Provider Stakeholder Group Meeting

AGRICULTURE FOR MINER

Wave 1 episode of care thresholds

Update on wave 2 episode of care TAG process

Update on the SIM testing grant application

Episode of care thresholds: Quality

- In September, we finalized the quality thresholds for wave 1 episodes of care. Based on 2013 claims data from TennCare and State of Tennessee, quality thresholds were set between the 50th and 75th percentile.
- Based on these thresholds, the state and MCOs reviewing the 2013 quarterback cost curves to set the acceptable and commendable thresholds. Based on provider feedback, thresholds target that penalties do not exceed rewards for the 2015 performance period.

Asthma Exacerbation

- Percent of episodes where the patient visits a physician or other practitioner within 30 days of discharge: 43%
- Percent of patients on an appropriate medication (oral corticosteroid and/or inhaled corticosteroids): 82%

Perinatal

- Percent of patients for whom HIV screening was conducted: 85%
- Percent of patients for whom Group B strep screening was conducted: 85%
- Percent of patients for whom C-Section was conducted: 41%

Total Joint Replacement

No gain sharing linked quality metrics

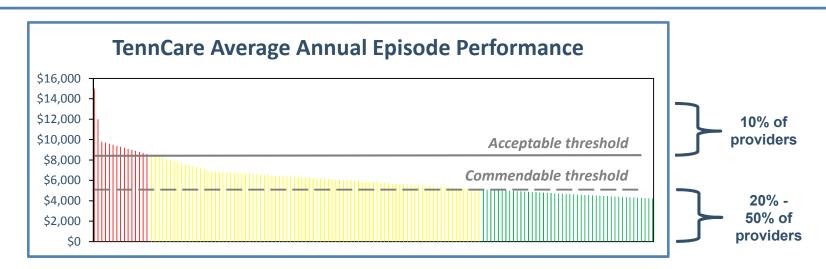
Episodes of Care Thresholds: Cost

How Thresholds are Set

- 1. TennCare sets acceptable threshold so that the providers with the highest risk-adjusted average annual cost for all TennCare would see a penalty, based on 2013 data.
- 2. Each MCO sets its own commendable thresholds such that reward and penalty dollar amounts would be equal, again based on 2013 data. Based on the data, 20% to 50% of the lowest cost providers would be eligible for rewards for each MCO and each wave 1 episode.

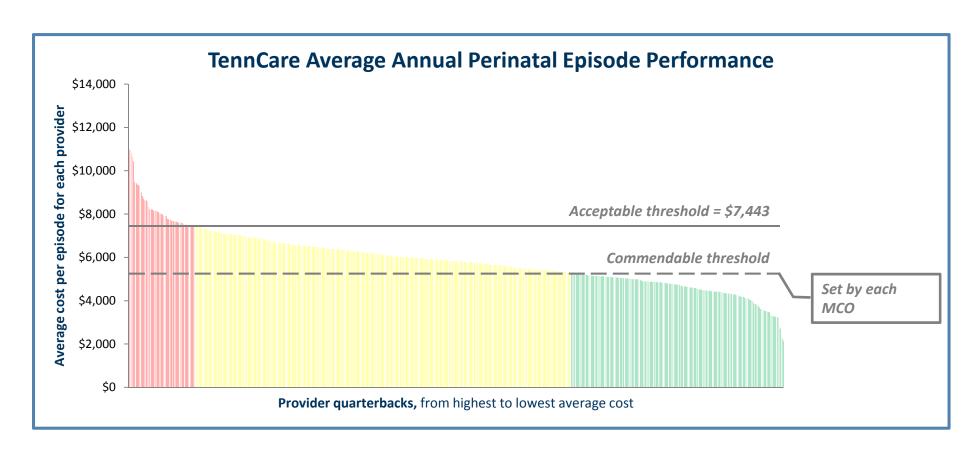
Notes on Thresholds

- All thresholds are set before the performance year. Actual experience may be different from previous years, so actual results will vary from the projections. The best outcome would be that results would be lower than our projections which would lead to savings for the payers and rewards for providers.
- In the first year, thresholds will be set so that rewards and penalties are expected to be equal. In future years this may not be the case. Faced with a choice between lowering rates across the board versus lowering thresholds, for example, thresholds would result in concentrating payments to high value providers.
- Commercial payers will set their own thresholds according to their own approaches.



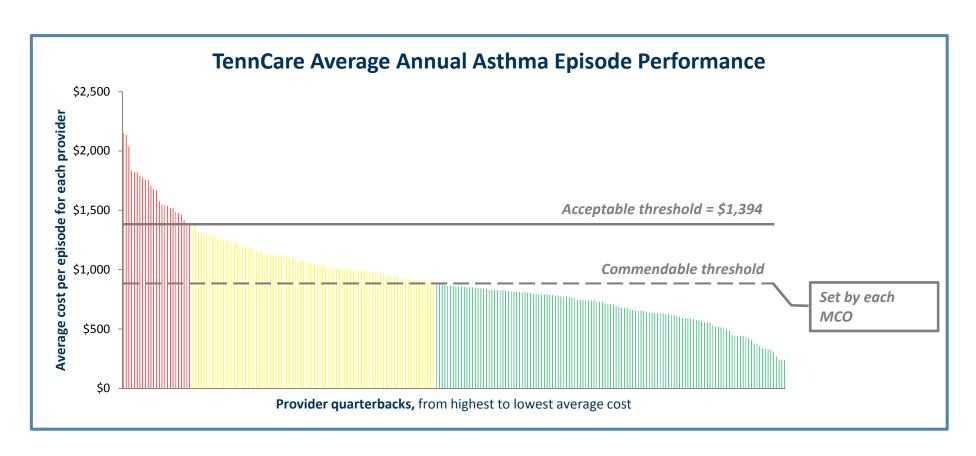
Episode of care thresholds: Perinatal

- The acceptable threshold, set by TennCare, is \$7,443. Ten percent of providers would have been eligible for risk sharing based on 2013 data.
- Each MCO sets its own commendable thresholds. Across all MCOs, over 30% of providers would be eligible for gain-sharing.



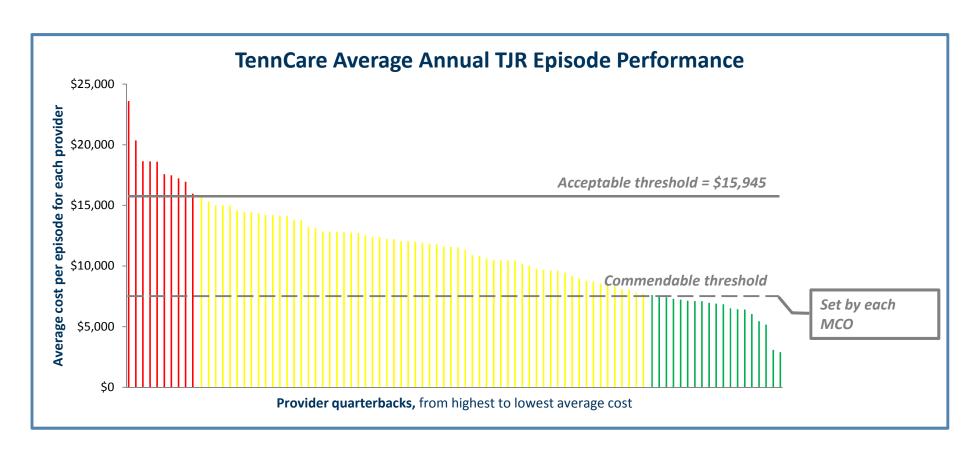
Episode of care thresholds: Asthma

- The acceptable threshold, set by TennCare, is \$1,394. Ten percent of providers would have been eligible for risk sharing based on 2013 data.
- Each MCO sets its own commendable thresholds. Across all MCOs, over 40% of providers would be eligible for gain-sharing.



Episode of care thresholds: Total joint replacement

- The acceptable threshold, set by TennCare, is \$15,945. Ten percent of providers would have been eligible for risk sharing based on 2013 data.
- Each MCO sets its own commendable thresholds. Across all MCOs, approximately 20% of providers would be eligible for gain-sharing.



AGRICULTURE F

Wave 1 episode of care thresholds

Update on wave 2 episode of care TAG process

Update on the SIM testing grant application

Acute and Non-Acute PCI – Payer and Provider Members

	TAG 1	TAG 2	TAG 3	
Acute and Non-Acute PCI TAG (Wednesday)	October 8 th 9-11am (CT)	October 15 th 9-11am (CT)	October 29 th 9-11am (CT)	
Name Affiliation				
Michael Alexander, MD		Cigna		

Name	Affiliation	
Michael Alexander, MD	Cigna	
Joel Bradley, MD	UnitedHealthcare	
Dwight "Dan" Dishmon, MD	Methodist Le Bonheur Healthcare: Sutherland Cardiology Clinic	
Cy Huffman, MD	BlueCross BlueShield of Tennessee	
Mark Koenig, MD	St. Thomas Health System	
Mark Mahler, MD	Amerigroup	
Kevin Maquiling, MD	Vanderbilt Cardiology, Maury Regional Medical Center	
Renee McLaughlin, MD	Cigna	
Mark McLean, MD	TEAMHealth, Maury Regional Medical Center	
David Moroney, MD	BlueCross BlueShield of Tennessee	
Margaret Morrison, NP	Vanderbilt University Medical Center	
Robert Piana, MD	Vanderbilt University Medical Center	
Robert Ripley, MD	The Cardiology Group of Middle Tennessee	
Dale Wortham, MD	University Cardiology	

Colonoscopy TAG- Payer and Provider Members

	TAG 1	TAG 2	TAG 3
Colonoscopy TAG (Tuesday)	October 7 th 1-3pm (CT)	October 21 st 1-3pm (CT)	November 4 th 1-3pm (CT)

Name Affiliation	
Richard Aycock, MD	Gastro One
Joel Bradley, MD	UnitedHealthcare
Jeff Fenyves, MD	TN Society for Gastrointestinal Endoscopy
Timothy Geiger, MD	Vanderbilt University Medical Center
Alan Herline, MD	Vanderbilt Medical Group
David Klappholz, CRNA	Merit Anesthesia
Mark Mahler, MD	Amerigroup
Robert McClure, MD	Mid-South Gastroenterology
Renee McLaughlin, MD	Cigna
David Moroney, MD	BlueCross BlueShield of Tennessee
Bergein Overholt, MD	Gastrointestinal Associates
Mihir Patel, MD	West Tennessee Gastro
Nathan Schatzman, MD	Anesthesiologists Associated, PC
Colleen Schmitt, MD	Galen Gastroenterology
Craig Steven Swafford, MD	University Surgical Associates
Trannie Woodson, RHIA, CCS	TN Health Information Management Association
George Wright, MD	Heritage Medical Associates

Cholecystectomy TAG- Payer and Provider Members

Jana Zbinden, ACNP-BC

	TAG 1	TAG 2	TAG 3	
Cholecystectomy TAG (Thursday)	October 16 th 1-3pm (CT)	October 23 rd 1-3pm (CT)	November 6 th 1-3pm (CT)	
Name		Affiliation		
Joel Bradley, MD		UnitedHealthcare		
Dai Chung, MD		Vanderbilt Medical Group		
Brian Daley, MD		University General Surgeons		
Randal Graham, MD		Premier Surgical Associates, PLLC		
Oscar Guillamondegui, MD		Vanderbilt Medical Group		
Oliver Gunter, MD		Vanderbilt Medical Group		
Jeanne James, MD		BlueCross BlueShield of Tennessee		
Mark Mahler, MD		Amerigroup		
Matt Mancini, MD		University Surgeons Associates		
Renee McLaughlin, MD		Cigna		
Kelly Oggero , MD		Wellmont Medical Associates		
Benjamin Poulose, MD		Vanderbilt University Medical Center		
Michael Saridakis, MD		Regional Surgical Associates		
Philip Smith, MD		University Surgical Associates		

Vanderbilt University Medical Center

AGRICULTURE F

Wave 1 episode of care thresholds

Update on wave 2 episode of care TAG process

Update on the SIM testing grant application

Update on the SIM testing grant application

- The state submitted an application for a SIM testing grant on July 21. The grant focuses on payment and delivery system reform, including episode of care, primary care transformation and long-term services and supports.
- Funding is available for up to 12 testing grants ranging from \$20-100 million per state,
 based on size of the state and scope of the proposal.
- CMMI invited the state to travel to Baltimore to present our testing grant application.
 The state, along with representatives from the Provider Stakeholder Group and the Payer Coalition, will present to CMMI on Tuesday, October 14th.

AGRICULTURE PARTIES AGRICULTURE 1796

Wave 1 episode of care thresholds

Update on wave 2 episode of care TAG process

Update on the SIM testing grant application

- The 2014 National Scorecard on Payment Reform from Catalyst for Payment Reform:
 - Last week, Catalyst for Payment Reform released their annual scorecard. The report announced that in 2014, over 40% of all commercial in-network payments are value-oriented, exceeding the goal of 20% of payments by 2020.
 - The full scorecard is available here:
 http://www.catalyzepaymentreform.org/images/documents/nationalscorecard2014.pdf
- Commonwealth Fund Report on Arkansas Payment and Delivery Reform
 - In August, the Commonwealth Fund released a report on Arkansas's payment and delivery system reform. Arkansas's episode of care model has shown progress on several key cost and quality metrics. Results include:
 - Increased screening for diabetes, HIV, Hepatitis B, and other conditions in pregnant women,
 - From October 2012 through December 2012, a 29 percent drop in ADHD episode costs, and
 - Stabilized costs for congestive heart failure and total joint replacements.
 - The full report is available here:
 http://www.commonwealthfund.org/publications/issue-briefs/2014/aug/arkansas-payment-reform