AN ANALYSIS OF JUVENILE COURT PRACTICES IN SELECTED COUNTIES



PREPARED BY
THE TENNESSEE BUREAU
OF INVESTIGATION'S
CRIME STATISTICS UNIT

This project was supported by SAC-1 funds (grant number 97-MU-MU-KO19) awarded by the Department of Justice's Bureau of Justice Statistics The opinions, findings and conclusions or recommendations expressed in this publication are those of TBI's Statistical Analysis Center and do not necessarily reflect the views of the Department of Justice.

Tennessee Bureau of Investigation, July 1999, Public Authorization Number 348072, 250 copies.



This public document was promulgated at a cost of \$1.46 per copy.

Table of Contents

I.	Introdu	uction	3
	A.	Nationally	3
	B.	Tennessee Juvenile Law	4
II.	Summ	ary of Findings	7
III.	Compa	arison of County Court Systems	9
IV.	Davids	son County	15
	A.	Juvenile Court	16
	B.	Criminal Court	18
	C.	Comparison of Juvenile Court to Criminal Court	20
V.	Montg	omery County	21
	A.	Juvenile Court	21
	B.	Criminal Court	23
	C.	Comparison of Juvenile Court to Criminal Court	26
VI.	Ruther	ford County	27
	A.	Juvenile Court	27
	B.	Criminal Court	30
	C.	Comparison of Juvenile Court to Criminal Court	33
VIII.	Shelby	County	35
	A.	Juvenile Court	36
	B.	Criminal Court	38
	C.	Comparison of Juvenile Court to Criminal Court	41
VIIII.	Washii	ngton County	43
	A.	Juvenile Court	43
	B.	Criminal Court	45
	C.	Comparison of Juvenile Court to Adult Court	46

Introduction

The Tennessee Bureau of Investigation received a grant to study juveniles transferred to adult court versus juveniles that remained in juvenile court for the same offenses.

The scope of this study was narrowed down to the following counties: Shelby, Davidson, Montgomery, Rutherford, and Washington. These counties had the highest number of juveniles transferred to adult court. Information was submitted by each of these counties regarding sex, race, date of birth, offense, and dispositions for the calendar year of 1997. This study compared the following offenses: First Degree Murder, Aggravated Robbery, Felony Theft of Property, Aggravated Burglary, Schedule II Cocaine, Aggravated Assault, Robbery, and Especially Aggravated Robbery. Severity of the offense and the frequency that juveniles were transferred to adult court on the offense were the factors considered in selecting these offenses.

The criminal and juvenile courts in each respective county submitted data on juvenile crime in that county to the Crime Statistics Unit. Because of the variations of records management systems, some of the disposition data was coded differently by different counties. All data was standardized to accommodate the different records management systems for each county. Data was also received from the Administrative Office of the Courts regarding the juveniles that were transferred to adult court. The Tennessee Department of Correction provided data on juveniles who were transferred to the custody of the Tennessee Department of Correction.

NATIONALLY¹

Tennessee is one of 46 states that give juvenile court judges discretion to waive jurisdiction in individual cases involving minors, to allow prosecution in adult court. Tennessee is also one of 16 states that permit the transfer of a juvenile to adult court for any criminal offense (provided the accused juvenile is of sufficient age).

16 States Permit Waivers For Any Criminal Offense (provided the accused Juvenile is of sufficient age)						
Alabama Alaska Delaware Florida						
Georgia	Idaho	Illinois	Iowa			
Kansas	Maryland	Mississippi	North Dakota			
Tennessee ²	Wyoming					

Table 1

¹Source: <u>Trying Juveniles as Adults in Criminal Court: An Analysis of State Transfer Provision</u>, Office of Juvenile Justice and Delinquency Prevention, December 1998.

²TCA § 39-13-506(b)-Statutory Rape prevents a juvenile accused of statutory rape from being transferred for trial in adult court.

Seventeen (17) states allow or require adult prosecution for any felony, six (6) states allow or require adult prosecution for any felony of a particular grade and nine (9) states authorize or mandate adult handling of specified offenses that do not necessarily involve violence, such as:

- escape
- soliciting a minor to join a street gang
- aggravated driving under the influence
- auto theft
- perjury
- treason

Tennessee Juvenile Law

Discretionary Waiver: TCA § 37-1-134

Following a hearing, a child meeting age/offense criteria may be transferred to adult criminal court if the juvenile court finds that there are reasonable grounds to believe that;

- 1. the child committed the offense alleged;
- 2. the child is not committable to a mental institution; and
- 3. the interests of the community require that the child be placed under legal restraint.

Various factors are listed in the law to be considered by the court in making these findings. Generally, the juvenile court's decision is not immediately appealable; however, if a non-lawyer makes the decision to transfer the case, a special provision entitles the child to an immediate *de novo* rehearing at the criminal court level.

Summary of Tennessee Juvenile Law Age and Offense						
Offense Category	Minimum Age	Offense Detail				
Any Criminal	16	Any criminal offense ³				
Murder	None specified	First or second degree murder or the attempt				
Person	None specified	Rape, aggravated rape, aggravated or especially aggravated robbery, kidnapping, aggravated or especially aggravated kidnapping, or the attempt to commit any of these offenses				

Table 2

³TCA §39-13-506(b) prevents a juvenile charged with statutory rape from being transferred to adult court.

Reverse Waiver: TCA §37-1-159

A child who has been transferred from juvenile court by the decision of a non-lawyer is entitled to an immediate rehearing on the transfer issue at the criminal court level, provided they file a motion for rehearing within 10 days of the transfer order. The rehearing is *de novo* the issue, the standards and the factors to be considered are the same as at the juvenile court level, and the criminal court need not give any weight to the juvenile court's original decision. Following the hearing, the criminal court may either accept jurisdiction or remand the case to the juvenile court. If the court remands, the State may appeal immediately on the ground of abuse of discretion; otherwise, the appeal of the court's decision must await a final conviction.

Once an Adult, Always: TCA §37-1-134

A transfer to adult court terminates juvenile court jurisdiction over the child for any subsequent offense, unless the transfer is followed by an acquittal or a dismissal of the charge that resulted in the transfer.

SUMMARY OF FINDINGS

A total of 2,708 juveniles were processed in the juvenile courts of the selected counties for the selected offenses in 1997. One hundred-eighty two (182) juveniles or 6.7% were transferred to criminal court. Of the 2,708 juveniles processed by the juvenile courts 2,009 were black, 633 were white, and 66 were members of races other than white or black. A breakdown of the 2,708 juveniles by sex reveals that 2,285 of the offenders were male and 423 were female. The average age of a juvenile offender processed by a juvenile court was 16.

The most frequently committed selected offense was Felony Theft of Property (30.8%). The average juvenile was processed by the juvenile courts in the selected counties in 85 days. Five percent (5%) of all cases involving the selected offenses ended with the juvenile either detained or placed on supervised probation. Seven percent (7%) of all cases in juvenile court ended with the juvenile dismissed, not prosecuted, or released from custody.

The 182 juveniles transferred to criminal court in the selected counties committed 321 of the selected offenses. Seventeen percent (17%) of those offenses were pled down to lesser charges in criminal court. Of the 182 juvenile offenders transferred to criminal court, 151 were black, 29 were white, and 2 were members of other races. A breakdown of the 182 juveniles transferred to criminal court by sex reveals that 174 were male and 8 were female. The average age of the juvenile offender transferred to criminal court in the selected five counties studied was 17.

The most frequently committed selected offense for which a juvenile was transferred to criminal court was Aggravated Robbery (48%). The average juvenile was processed by the criminal court in 372 days. Thirty-nine percent (39%) of cases involving the selected offenses processed by the criminal courts ended with the juvenile offender either incarcerated or placed on supervised probation. Six percent (6%) of all cases in criminal court ended in dismissal or acquittal. Violent crimes comprised 77% of transfers to criminal court on the selected offenses.

Of the selected counties, Shelby County had the highest rate of cases per 10,000 people of 22.6. Davidson and Shelby Counties were the only two counties that transferred a juvenile under 16 years of age to criminal court. The Montgomery County Juvenile Court transferred the highest rate (31.5%) of juveniles charged with the selected offenses to criminal court. The Davidson County Juvenile Court had the lowest rate (3.8%) of transfer among the five counties. Ninety-four percent (94%) of all juveniles transferred to adult court with a charge of Drugs-Schedule II were transferred by the Rutherford County Juvenile Court.

Analysis of Juvenile Court Practices by County

Comparison of County Court Systems⁴

The criminal courts in the selected counties:

- Processed 2,708 juveniles on the selected offenses in juvenile court.
- 2,526 (93%) remained in the custody of the juvenile court.
- Transferred 182 (7%) juveniles to criminal court on one of the selected offenses.

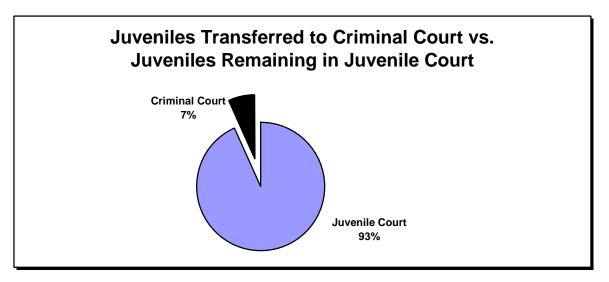


Figure 1

Selected Offenses by Court System in the Selected Counties ⁵						
Offense	Juvenile	Criminal	Total	% of Total Transferred		
	Court	Court		to Criminal Court		
Aggravated Assault	781	57	838	7%		
Aggravated Burglary	657	23	680	3%		
Aggravated Robbery	199	152	351	43%		
Especially Aggravated Robbery	11	14	25	56%		
Murder-First Degree	4	9	13	69%		
Robbery	137	14	151	9%		
Schedule II-Cocaine	372	16	388	4%		
Felony Theft of Property	1,052	36	1,088	3%		
Total	3,213	321	3,534	10%		

Table 3

⁴ Totals will only include the five selected counties: Davidson, Montgomery, Rutherford, Shelby, and Washington Counties.

⁵ The number of juveniles processed will not equal the number of offenses committed because a juvenile may commit more than one offense.

Table 4 reveals that Shelby County had the highest incident rate of juvenile crime processed by the juvenile court on the selected offenses.⁶

Juvenile Crime Rate on Selected Offenses in Selected Counties							
County 1997 Population Juvenile Offenses Rate							
Davidson	510,786	1,168	22.3				
Montgomery	124,252	95	7.6				
Shelby	865,970	1,961	22.6				
Rutherford	159,243	268	16.8				
Washington	101,558	42	4.1				
Total	1,761,809	3,534	20.1				

Table 4

Black males comprised the largest race/sex group type processed by the juvenile court. Black males accounted for 62% of all juveniles who remained in the custody of the juvenile court. Black males also accounted for 80% of all juveniles referred to criminal court.

Juveniles Remaining in the Juvenile System on the Selected Offenses by Race and Sex							
Race/Sex Davidson Montgomery Rutherford Shelby Washington Total							
Black Male	415	12	40	1,096	2	1,565	
Black Female	72	6	8	207	0	293	
White Male	203	17	89	159	25	493	
White Female	49	9	9	39	5	111	
Other Male	33	5	11	3	1	53	
Other Female	5	1	3	2	0	11	
Total	777	50	160	1,506	33	2,526	

Table 5

Juveni	Juveniles Transferred to the Criminal Court on Selected Offenses System							
	by Race and Sex							
Race/Sex	Davidson	Montgomery	Rutherford	Shelby	Washington	Total		
Black Male	25	15	14	90	1	145		
Black Female	1	0	0	5	0	6		
White Male	3	7	9	5	3	27		
White Female	1	0	0	1	0	2		
Other Male	1	1	0	0	0	2		
Other Female	0	0	0	0	0	0		
Total	31	23	23	101	4	182		

Table 6

Population

⁶ Incident Rate= The Number of Juvenile Crimes X 10,000

⁷ Source: U.S. Department of Commerce, Bureau of the Census

⁸ This total will only include the selected offenses and encompass only those offenses processed by the county juvenile court in 1997.

In all five counties the average age of a juvenile processed in juvenile court was 15, while the average age of a juvenile transferred to criminal court was 17.

Juveniles transferred to adult court varied in range from 14 to 16. ⁹ The youngest juvenile transferred to criminal court in Rutherford and Montgomery Counties was 16. The youngest juvenile transferred to criminal court in Davidson County was 15. The youngest juvenile transferred to criminal court in Shelby County was 14. All four of the juveniles transferred by the Washington County Juvenile Court were 17.

Ages of Juveniles Transferred to Adult Court for the Selected Offenses							
County	14	15	16	17			
Davidson	0	1	9	21			
Montgomery	0	0	2	21			
Rutherford	0	0	4	19			
Shelby	1	5	21	74			
Washington	0	0	0	4			
Total	1	6	36	139			

Table 7

The Juvenile Court in Montgomery County transferred the highest percentage of juveniles processed by the juvenile court to criminal court, while Davidson County transferred the smallest percentage of juveniles to criminal court.

Juveniles Transferred to Criminal Court as Percentage of Total Juveniles Referred to Criminal Court for the selected Offenses							
County	County Number of Juveniles Number of Juveniles % of Juveniles						
	Referred Transferred Transferred						
Davidson	808	31	3.8%				
Montgomery	73	23	31.5%				
Shelby	1,607	101	6.3%				
Rutherford	183	23	12.6%				
Washington	37	4	10.8%				
Overall	2,708	182	6.8%				

Table 8

⁹ All ages are the age of the juvenile at the time the offense was committed.

Among the selected offenses, the offense accounting for the most referrals to juvenile court was Felony Theft of Property. Felony Theft of Property accounted for 30.8% of all referrals to juvenile court.

Total Selected Offenses for Selected Counties								
Offense	Davidson	Montgomery	Rutherford	Shelby	Washington	Total		
Aggravated Assault	271	34	29	499	5	838		
Aggravated Burglary	174	14	53	433	6	680		
Aggravated Robbery	93	15	9	233	1	351		
Murder-First Degree	0	1	0	12	0	13		
Drugs-Schedule II	0	0	39	346	3	388		
Robbery	34	0	12	105	0	151		
Theft of Property	596	29	25	311	27	1,088		
Esp. Agg. Robbery	0	2	1	22	0	25		
Total	1,168	95	268	1,961	72	3,534		

Table 9

Among those selected offenses aggravated, robbery occurred most often in criminal court. Aggravated Robbery comprised nearly 50% of all cases transferred to juvenile court. The only counties in which Aggravated Robbery was not the most prevalent offense on which a juvenile was transferred were Rutherford and Washington Counties. These were the only two counties to transfer a juvenile to adult court for Drugs-Schedule II. Ninety-four percent (94%) of all juveniles transferred for Drugs-Schedule II were transferred by the Rutherford County Juvenile Court.

Total Cases of Juveniles Transferred to Criminal Court on the Selected Offenses by County							
Offense	Davidson	Montgomery	Rutherford	Shelby	Washington	Total	
Aggravated Assault	12	5	4	35	1	57	
Aggravated Burglary	8	8	2	4	1	23	
Aggravated Robbery	36	9	3	103	1	152	
Murder-First Degree	0	1	0	8	0	9	
Drugs-Schedule II	0	0	15	0	1	16	
Robbery	1	0	10	3	0	14	
Felony Theft of Property	26	5	5	0	0	36	
Esp. Agg. Robbery	0	2	0	12	0	14	
Total	83	30	39	165	4	321	

Table 10

Among the selected offenses the violent crimes are Aggravated Assault, Aggravated Robbery, Murder-First Degree, Robbery, and Especially Aggravated Robbery. Overall violent crime comprised 77% of all offenses transferred to criminal court in the five counties. The only court, in which violent crime was not the primary reason for referral to criminal court, was the Rutherford County Juvenile Court. The primary reason for transfer to criminal court in Rutherford County was Felony Theft of Property.

Violent Crime as a Percentage of Total Transfers in the Selected Counties						
County	Total Transferred	erred Total Violent Crimes % of Violent C				
		Transferred	Total Crime			
Davidson	83	49	59%			
Montgomery	30	17	57%			
Rutherford	39	17	44%			
Shelby	165	161	98%			
Washington	4	3	75%			
Overall	321	247	77%			

Table 11

The average sentence length for all juveniles transferred to criminal court in the selected counties on the selected offenses was 5.2 years. The Washington County Juvenile Court imposed the longest sentence on average of 10.8 years. Murder-First Degree had the longest average sentence length of 19 years.

Average Senter	Average Sentence Lengths (Years) Juveniles Transferred to Criminal Court								
	for Selected Counties ¹¹								
Offense	Offense Davidson Montgomery Rutherford Shelby Washington Average								
Aggravated Assault	5.1	3.25	4.0	2.8	17.0	3.6			
Aggravated Burglary	4.0	3.5	4.0	2.5	6	3.6			
Aggravated Robbery	7.2	4.0	4.7	6.1	17.0	6.3			
Murder-First Degree	0	0	0	19.0	0	19.0			
Drugs-Schedule II	0	0	4.1	0	3.0	4.1			
Robbery	0	0	3.1	1.0	0	2.6			
Felony Theft of Property	4.7	3.5	0	0	0	4.7			
Especially Aggravated	0	8.0	3.0	4.8	0	5.3			
Robbery									
Average	5.7	4.0	3.7	5.4	10.8	5.2			

Violent Crimes involve force or threat of force. The violent crimes among the selected offenses are: First Degree Murder, Aggravated Assault, Aggravated Robbery, Robbery, and Especially Aggravated Robbery.

¹¹ Average sentence lengths only include sentence lengths for those cases that had a disposition involving sentencing time.

Davidson County

The Juvenile Court in Davidson County:

- Processed 808 juveniles on the selected offenses in juvenile court.¹²
- Transferred 31 juveniles to criminal court on the selected offenses.

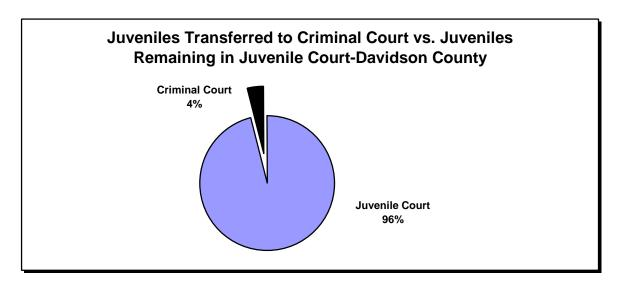


Figure 2

Davidson County Offenses by Court System ¹³						
Offense Juvenile Court Criminal Court % Transferred to Criminal Court						
Aggravated Assault	259	12	4%			
Aggravated Burglary	166	8	5%			
Aggravated Robbery	57	36	39%			
Robbery	33	1	3%			
Felony Theft of Property	570	26	4%			
Total	1,085	83	7%			

Table 12

¹² In the data provided to TBI by the Davidson County Juvenile Court, all Homicide Offenses were combined into the category of Criminal Homicide. This category may include more types of homicide than First Degree Murder, therefore the offense of First Degree Murder was excluded from the Davidson County analysis.

¹³ The number of juveniles processed will not equal the number of offenses committed because a juvenile may commit more than one offense.

Juvenile Court¹⁴

The Davidson County Juvenile Court retained custody of 777 juvenile offenders on the selected offenses in 1997. A profile of the average offender retained by the Davidson County Juvenile Court is:

- Black male
- 15 years of age¹⁵
- Charged with Felony Theft of Property
- The juvenile court took approximately 99 days from the offense date to dispose of the juvenile case.

Figure 3 indicates that 86% of juveniles in Davidson County Juvenile Court in 1997 on the selected offenses was between 14 and 17 years of age.

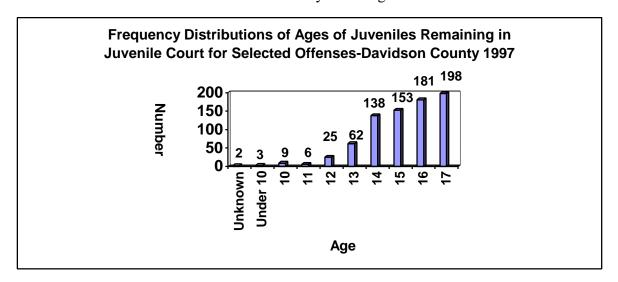


Figure 3

Offense by Race and Sex-Davidson County Juvenile Court								
Offense Black Black White White Asian Asian							Other	Other
	Male	Female	Male	Female	Male	Female	Male	Female
Aggravated Assault	109	36	84	14	8	1	5	2
Aggravated Burglary	59	9	91	6	1	0	0	0
Aggravated Robbery	44	0	10	2	1	0	0	0
Robbery	26	1	4	0	0	0	2	0
Theft of Property(Felony)	341	37	126	36	18	2	9	0
Total	579	83	316	58	28	3	16	2

Table 13

committed.

¹⁴ Information is based on data provided by the Davidson County Juvenile Court.¹⁵ For the purposes of this report all ages will be the age of the offender at the time the offense was

The average ages of an offender in Davidson County Juvenile Court on the following offenses are:

•	Aggravated Assault	16
•	Aggravated Burglary	16
•	Aggravated Robbery	16
•	Robbery	15
•	Felony Theft of Property	16

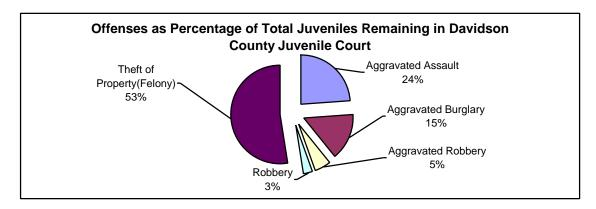


Figure 4

The average time to process a juvenile through the Davidson County Juvenile Court by offense is:

•	Aggravated Assault	96 days
•	Aggravated Burglary	113 days
•	Aggravated Robbery	84 days
•	Robbery	130 days
•	Felony Theft of Property	97 days

Dispositions by Offense-Davidson County Juvenile Court						
Disposition	Aggravated Assault	Aggravated Burglary	Aggravated Robbery	Robbery	Felony Theft of Property	
State Custody ¹⁶	3	2	1	0	9	
Community Service	21	4	3	1	43	
Released ¹⁷	96	56	18	9	173	
Pre-trial Diversion	7	3	0	0	11	
Probation	70	48	7	18	211	
Probation	0	0	0	0	1	
+Commitment to State						
Restitution	2	6	2	0	5	
Other	60	45	26	5	110	
Pending	0	2	0	0	7	
Total	259	166	57	33	570	

Table 14

¹⁶ Includes all juveniles remanded to the custody of state agencies such as the Tennessee Department of Children's Services for detainment, however those juveniles given probation are not included.

¹⁷ Includes the dispositions of dismissed, retired, nolle prosequi, and held open without further action.

Criminal Court¹⁸

The Davidson County Criminal Court received custody of 31 juvenile offenders on the selected offenses in 1997. A profile of the average offender remanded to the Davidson County Criminal Court is:

- Black male
- 17 years of age
- Charged with Aggravated Robbery
- The criminal court took approximately 543 days from the offense date to dispose of the juvenile case.

Figure 5 indicates that all of the juveniles transferred to the Davidson County Criminal Court in 1997 on the selected offenses were between 15 and 17 years of age.

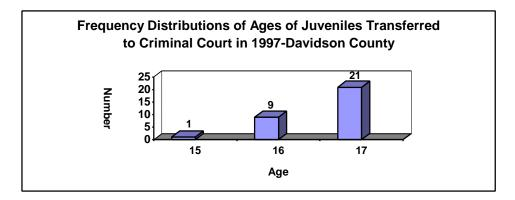


Figure 5

Offense by Race and Sex-Davidson County Criminal Court							
Offense	Black	Black	White	Other			
	Male	Female	Male	Female	Male		
Aggravated Assault	12	0	0	0	0		
Aggravated Burglary	1	1	7	0	0		
Aggravated Robbery	28	0	3	2	2		
Robbery	1	0	0	0	0		
Theft of Property(Felony)	26	0	0	0	0		
Total	68	1	10	2	2		

Table 15

The average ages of an offender in Davidson County Criminal Court on the following offenses are:

•	Aggravated Assault	17
•	Aggravated Burglary	17
•	Aggravated Robbery	17
•	Robbery	17
•	Felony Theft of Property	17

 $^{^{\}rm 18}$ Information is base on data provided by the Davidson County Court Clerks Office.

The average time to process a juvenile through the Davidson County Criminal Court by offense is:

•	Aggravated Assault	588 days
•	Aggravated Burglary	469 days
•	Aggravated Robbery	493 days
•	Robbery	789 days
•	Felony Theft of Property	604 days

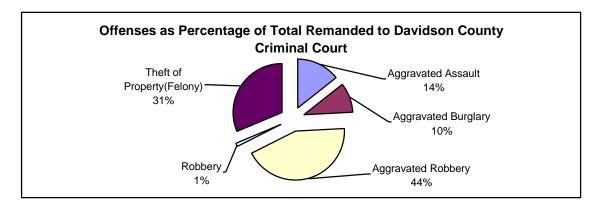


Figure 6

Dispositions by Offense Davidson County Criminal Court							
Disposition	Aggravated Assault			Felony Theft of Property			
DOC Incarceration	6	7	19	0	5		
Probation	4	0	4	0	1		
Acquitted	0	0	0	0	9		
Dismissed	0	0	1	0	0		
Pending	2	1	12	1	11		
Total	12	8	36	1	26		

Table 16

Dispositions by Offense & Sentencing- Davidson County Juvenile Court 19					
Disposition DOC Probation					
Incarceration					
Aggravated Assault	5.5	4.5			
Aggravated Burglary	4	0			
Aggravated Robbery	8.2	5.3			
Robbery	0	0			
Theft of Property	6.4	3			

Table 17

¹⁹ All sentencing information is in years.

Eight of the juveniles in Davidson County Criminal Court were convicted of lesser felonies than the charge on which they were transferred.

 All eight of these juveniles were transferred to criminal court on the charge of Aggravated Robbery.

Plea Bargaining-Davidson County Criminal Court						
Conviction Offense Number Average Sentence % Difference w/ Non Pled Cases ²⁰						
Facilitating Aggravated Robbery	3	6	17%			
Robbery	3	4	44%			
Felony Theft of Property	2	2	72%			

Comparison of Juvenile Court to Criminal Court

- Juvenile offenders in juvenile court were on average two years younger than their counterparts transferred to criminal court.
- The criminal court took an average of 444 days longer from the time of the offense to process the juvenile offender.
- Fifty-nine (59%) percent of the offenses committed by juveniles transferred to criminal court on the selected offenses were violent crimes.
- Twenty percent (20%) of all dispositions in juvenile court were either probation or detention with state authorities, while probation and incarceration comprised 55% of all dispositions in criminal court.
- In 16% of the cases in juvenile court, the court released the offender from custody.
- In 12% of the cases in criminal court, the juvenile was released from custody, but only one was by decision of the court. The other 9 were released on acquittal from a jury.

This number is the % difference between the sentence length on a juvenile charged with an offense who did not plea bargain versus a juvenile who did plea his offense down to a lesser charge. Determined by the formula:

Montgomery County

The Juvenile Court in Montgomery County:

- Processed 73 juveniles on the selected offenses in juvenile court.
- Transferred 23 juveniles to criminal court on the selected offenses.

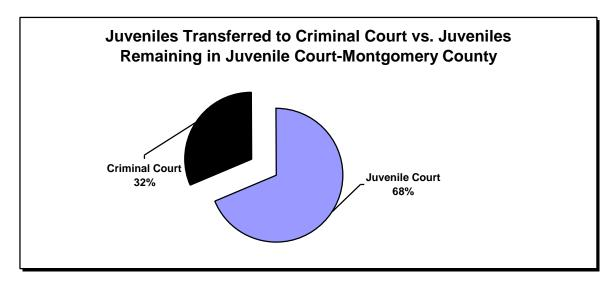


Figure 7

Montgomery County Offenses by Court System ²¹						
Offense	Juvenile Court	Criminal Court	% Transferred to			
			Criminal Court			
Aggravated Assault	29	5	15%			
Aggravated Burglary	6	8	57%			
Aggravated Robbery	6	9	60%			
Especially Aggravated Robbery	0	2	100%			
First Degree Murder	0	1	100%			
Felony Theft of Property	24	5	17%			
Total	65	30	68%			

Table 18

Juvenile Court²²

The Montgomery County Juvenile Court retained custody of the 50 juvenile offenders on the selected offenses in 1997. A profile of the average offender retained by the Montgomery County Juvenile Court is:

- White male
- 15 years of age
- Charged with Felony Theft of Property
- The juvenile court took approximately 70 days from the offense date to dispose of the juvenile case.

²¹ The number of juveniles processed will not equal the number of offenses committed because a juvenile may commit more than one offense.

²² Information is based on data provided by the Montgomery County Juvenile Court.

Figure 8 indicates that 78% of juveniles in Montgomery County Juvenile Court in 1997 on the selected offenses was between 14 and 17 years of age. ²³

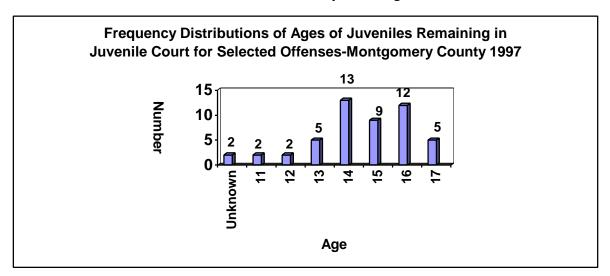


Figure 8

Offense by Race and Sex Montgomery County Juvenile Court						
Offense Black Black White White Other O						Other
	Male	Female	Male	Female	Male	Female
Aggravated Assault	6	6	10	3	3	1
Aggravated Burglary	1	1	2	0	2	0
Aggravated Robbery	5	0	1	0	0	0
Theft of Property(Felony)	7	1	9	6	0	1
Total	19	8	22	9	5	2

Table 19

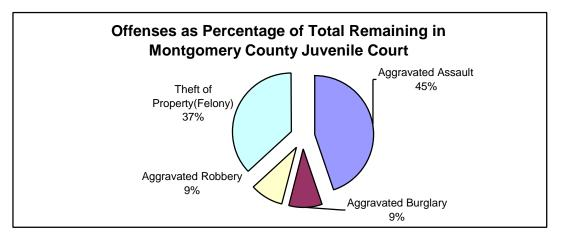


Figure 9

²³ An age of unknown means that: either the juvenile's date of birth or the date of the offense were not provided by the court system.

The average ages of an offender in Montgomery County Juvenile Court on the following offenses are:

•	Aggravated Assault	15
•	Aggravated Burglary	16
•	Aggravated Robbery	15
•	Felony Theft of Property	15

The average time to process a juvenile through the Montgomery County Juvenile by offense is:

•	Aggravated Assault	83 days
•	Aggravated Burglary	133 days
•	Aggravated Robbery	8 days
•	Felony Theft of Property	52 days

Dispositions by Offense Montgomery County Juvenile Court						
Disposition	Aggravated Assault	Aggravated Burglary	Aggravated Robbery	Felony Theft of Property		
State Custody	5	1	1	10		
Community Service	2	0	0	0		
Released	6	1	1	2		
Pre-trial Diversion	0	2	0	0		
Probation	11	0	0	5		
Restitution	0	0	0	1		
Other	5	1	2	5		
Pending	0	1	2	1		
Total	29	6	6	24		

Table 20

Criminal Court²⁴

The Montgomery County Criminal Court received custody of 23 juvenile offenders on the selected offenses in 1997. A profile of the average offender in the Montgomery County Criminal Court is:

- Black male
- 17 years of age
- Charged with Aggravated Robbery
- The criminal court took approximately 294 days from the offense date to dispose of the juvenile case.

²⁴ Information is base on data provided the Montgomery County Court Sheriff's Office.

Figure 10 indicates that all of the juveniles transferred to the Montgomery County Criminal Court in 1997 on the selected offenses were between 16 and 17 years of age.

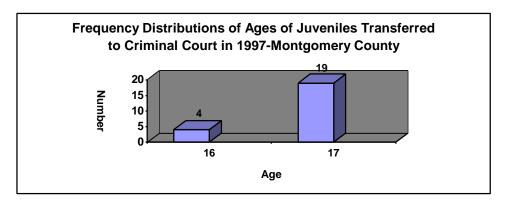


Figure 10

Offense by Race and Sex-Montgomery County Criminal Court							
Offense	Black	Black	White	White	Other		
	Male	Female	Male	Female	Male		
Aggravated Assault	4	0	1	0	0		
Aggravated Burglary	3	0	4	0	1		
Aggravated Robbery	9	0	0	0	0		
Especially Aggravated Robbery	1	0	1	0	0		
Murder-First Degree	0	0	1	0	0		
Theft of Property(Felony)	2	0	3	0	0		
Total	19	0	10	0	1		

Table 21

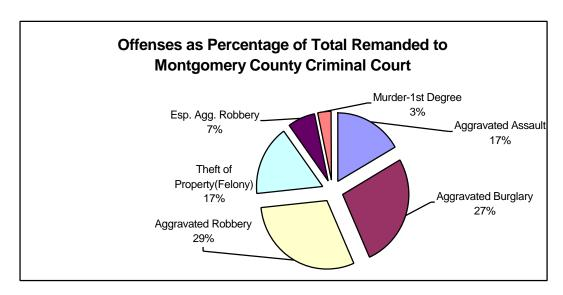


Figure 11

The average ages of an offender in Montgomery County Criminal Court on the following offenses are:

•	Aggravated Assault	17
•	Aggravated Burglary	17
•	Aggravated Robbery	17
•	Especially Aggravated Robbery	17
•	Murder-First Degree	17
•	Felony Theft of Property	17

The average time to process a juvenile through the Montgomery County Criminal Court by offense is:

•	Aggravated Assault	275	days
•	Aggravated Burglary	283	days
•	Aggravated Robbery	305	days
•	Especially Aggravated Robbery	210	days
•	Murder-First Degree	517	days
•	Felony Theft of Property	303	days

Dispositions by Offense-Montgomery County Criminal Court								
Disposition	Aggravated Assault	Aggravated Burglary	Aggravated Robbery	Especially. Aggravated Robbery	Felony Theft of Property	Murder First- Degree		
DOC Incarceration	0	1	0	2	0	0		
Probation	1	3	1	0	1	0		
Community	0	0	4	0	0	0		
Corrections								
Dismissed	0	0	4	0	0	0		
Pending	1	0	0	0	1	1		
Pre-trial Diversion	3	3	0	0	2	0		
Suspended	0	1	0	0	1	0		
Total	5	8	9	2	5	1		

Table 22

Dispositions by Offense & Sentencing Montgomery County Criminal Court ²⁵							
Disposition	DOC	DOC Probation Community Pre-			Suspended		
	Incarceration		Corrections	Diversion			
Aggravated Assault	0	4	0	3	0		
Aggravated Burglary	8	2	0	3.3	4		
Aggravated Robbery	0	4	8	0	0		
Especially Aggravated	8	0	0	0	0		
Robbery							
Murder-First Degree	0	0	0	0	0		
Theft of Property	0	3	0	3.5	4		

Table 23

-

²⁵ All sentencing information is in years.

Six of the juvenile cases in Montgomery County Criminal Court were convicted of lesser felonies than the charge on which they were transferred. The following number of offenses were reduced in Montgomery County Criminal Court:

Aggravated Burglary 3Aggravated Robbery 1Especially Aggravated Robbery 2

Plea Bargaining Montgomery County Criminal Court						
Offense-transfer	Average Sentence	% Difference w/ Non Pled Cases ²⁶				
Aggravated Burglary	Aggravated Assault	2	3	8%		
Aggravated Burglary	Assault	1	1	71%		
Aggravated Robbery	Robbery	1	4	44%		
Especially Aggravated Robbery	Aggravated Robbery	2	8	0%		

Comparison of Juvenile Court to Criminal Court

- Juvenile offenders in juvenile court were on average two years younger than their counterparts transferred to criminal court.
- The criminal court took an average of 224 days longer from the time of the offense to process the juvenile offender.
- Fifty seven percent (57%) of the offenses committed by juveniles transferred to criminal court were violent crimes.
- Sixty-six percent (66%) of all dispositions in juvenile court were either probation or detention with state authorities, while probation and incarceration comprised 45% of all dispositions in criminal court.
- In 15% of the cases in juvenile court, the court released the offender from custody.
- In 14% of the cases in criminal court, the juvenile was released from custody.

This number is the % difference between the sentence length on a juvenile charged with an offense who did not plea bargain versus a juvenile who did plea his offense down to a lesser charge. Determined by the formula:

Rutherford County

The Juvenile Court in Rutherford County:

- Processed 183 juveniles on the selected offenses in juvenile court.
- Transferred 23 juveniles to criminal court on the selected offenses.

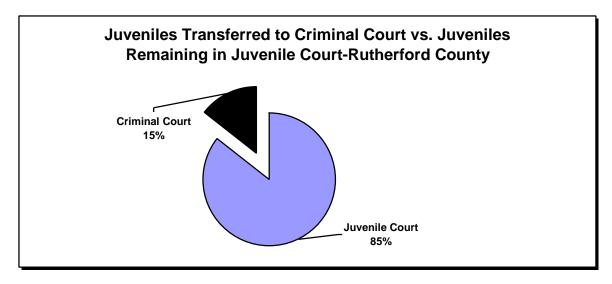


Figure 12

Rutherford County Offenses by Court System ²⁷							
Offense	Juvenile Court	Criminal Court	% Transferred to Criminal Court				
Aggravated Assault	25	4	14%				
Aggravated Burglary	51	2	4%				
Aggravated Robbery	6	3	33%				
Drugs-Schedule II	24	15	38%				
Especially Agg Robbery	1	0	0%				
Robbery	2	10	83%				
Felony Theft of Property	120	5	4%				
Total	229	39	15%				

Table 24

Juvenile Court²⁸

The Rutherford County Juvenile Court retained custody of 160 juvenile offenders on the selected offenses in 1997. A profile of the average offender retained by the Rutherford County Juvenile Court is:

- White male
- 15 years of age
- The juvenile court took approximately 70 days from the offense date to dispose of the juvenile case.
- Charged with Felony Theft of Property

²⁷ The number of juveniles processed will not equal the number of offenses committed because a juvenile may commit more than one offense.

²⁸ Information is based on data provided by the Rutherford County Juvenile Court.

Figure 13 indicates that 83% of juveniles in Rutherford County Juvenile Court in 1997 on the selected offenses was between 14 and 17 years of age.

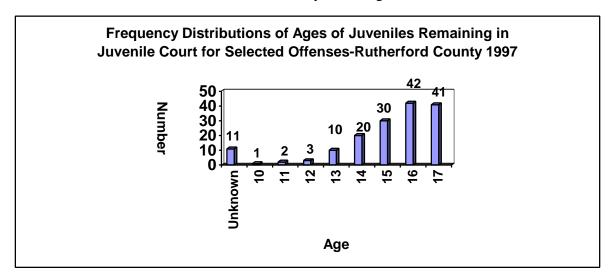


Figure 13

Offense by Race and Sex-Rutherford County Juvenile Court							
Offense	Black	Black	White	White	Other	Other	
	Male	Female	Male	Female	Male	Female	
Aggravated Assault	5	0	17	2	1	0	
Aggravated Burglary	5	0	33	6	5	2	
Aggravated Robbery	2	0	4	0	0	0	
Drugs-Schedule II	18	2	4	0	0	0	
Especially Aggravated Robbery	0	0	1	0	0	0	
Robbery	0	0	2	0	0	0	
Theft of Property(Felony)	21	7	75	3	11	3	
Total	51	9	136	11	17	5	

Table 25

The average ages of an offender in Rutherford County Juvenile Court on the following offenses are:

•	Aggravated Assault	15
•	Aggravated Burglary	15
•	Aggravated Robbery	16
•	Drugs-Schedule II	16
•	Especially Aggravated Robbery	16
•	Robbery	17
•	Felony Theft of Property	15

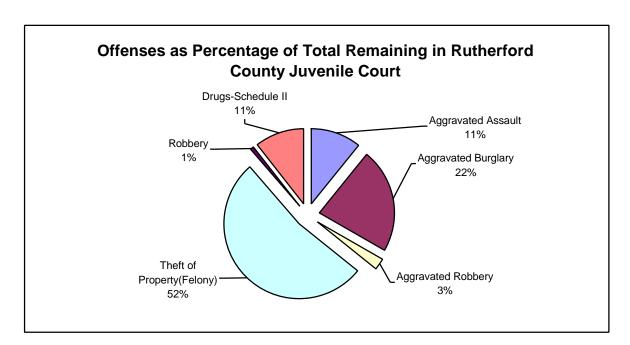


Figure 14²⁹

The average time to process a juvenile through the Rutherford County Juvenile Court by offense is:

•	Aggravated Assault	75 days
•	Aggravated Burglary	50 days
•	Aggravated Robbery	54 days
•	Drugs-Schedule II	99 days
•	Especially Agg Robbery	38 days
•	Robbery	47 days
•	Felony Theft of Property	52 days

	Dispositions by Offense-Rutherford County Juvenile Court								
Disposition	Aggravated Assault	Aggravated Burglary	Aggravated Robbery	Drugs- Schedule II	Especially Aggravated Robbery	Robbery	Theft of Property		
State Custody	0	2	0	1	1	0	4		
Community Service	0	1	0	0	0	0	1		
Released	8	2	5	11	0	0	13		
Probation	14	33	0	7	0	2	60		
Pre-trial Diversion	2	4	0	0	0	0	11		
Other	1	3	0	2	0	0	17		
Pending	0	6	1	3	0	0	14		
Total	25	51	6	24	1	2	120		

²⁹ Especially Aggravated Robbery totals were statistically insignificant.

Criminal Court³⁰

The Rutherford County Criminal Court received custody of 23 juvenile offenders on the selected offenses in 1997. A profile of the average offender remanded to the Rutherford County Criminal Court is:

- Black male
- 17 years of age
- Charged with Drugs-Schedule II
- The criminal court took approximately 171 days from the offense date to dispose of the juvenile case.

Figure 15 indicates that all of the juveniles transferred to the Rutherford County Criminal Court in 1997 on the selected offenses were between 16 and 17 years of age.

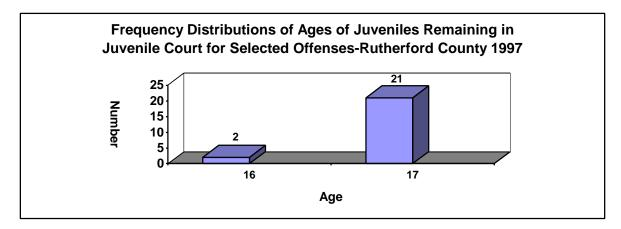


Figure 15

Offense by Race and Sex-Rutherford County					
Criminal C	ourt				
Offense	Black	White			
	Male	Male			
Aggravated Assault	3	1			
Aggravated Burglary	0	2			
Aggravated Robbery	3	2			
Drugs-Schedule II	13	0			
Robbery	2	8			
Theft of Property(Felony)	3	2			
Especially Aggravated Robbery	0	0			
Total	24	15			

Table 26

Page 30

-

 $^{^{30}}$ Information is base on data provided the Rutherford County Court Clerk's Office.

The average ages of an offender in Rutherford County Criminal Court on the following offenses are:

•	Aggravated Assault	17
•	Aggravated Burglary	17
•	Aggravated Robbery	17
•	Drugs-Schedule II	17
•	Robbery	17
•	Felony Theft of Property	17

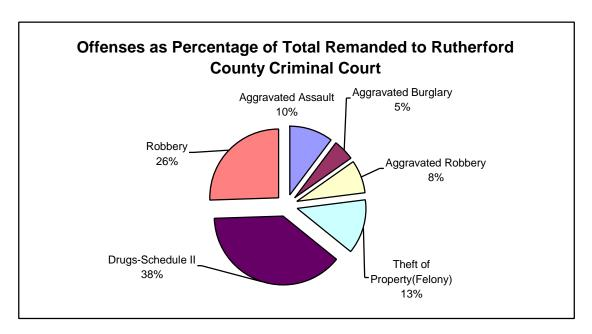


Figure 16

The average time to process a juvenile through the Rutherford County Criminal Court by offense is:

ggravated Assault	525 days
ggravated Burglary	166 days
ggravated Robbery	65 days
rugs-Schedule II	116 days
obbery	182 days
elony Theft of Property	119 days
	ggravated Assault ggravated Burglary ggravated Robbery rugs-Schedule II obbery elony Theft of Property

Dispositions by Offense Rutherford County Criminal Court								
Disposition	Aggravated Assault	Aggravated Burglary	Aggravated Robbery	Drugs Schedule II	Robbery	Felony Theft of Property		
DOC Incarceration	0	0	0	5	4	1		
Probation	0	2	3	7	5	4		
Community Corrections	1	0	0	2	0	0		
Dismissed	0	0	0	0	0	0		
Pending	3	0	0	0	0	0		
Pre-trial Diversion	0	0	0	1	0	0		
Restitution	0	0	0	0	1	0		
Total	4	2	3	15	10	5		

Table 27

Dispositions by Offense & Sentencing Rutherford County Criminal Court ³¹							
Disposition DOC Probation Community Pre-trial Incarceration Corrections Diversion							
Aggravated Assault	0	0	4	0			
Aggravated Burglary	0	4	0	0			
Aggravated Robbery	0	4.7	0	0			
Drugs-Schedule II	6.6	3.3	0	2			
Robbery	3.3	3	0	0			
Theft of Property	0	2.8	4	0			

Table 28

Eleven of the juveniles in Rutherford County Criminal Court were convicted of lesser felonies than the charge on which they were transferred. The offenses on which a juvenile was transferred are:

•	Aggravated Assault	4
•	Aggravated Burglary	2
•	Aggravated Robbery	3
•	Drugs-Schedule II	1
•	Robbery	1

-

³¹ All sentencing information is in years.

Plea Bargaining Rutherford County Criminal Court						
Offense-transfer	Offense- conviction	Number	Average Sentence	% Difference w/non-pled cases ³²		
Aggravated Assault	Reckless Endangerment	4	4	0%		
Aggravated Burglary	Burglary	2	4	0%		
Aggravated Robbery	Robbery	3	4.7	0%		
Robbery	Burglary	1	3	10%		
Drugs-Schedule II	Simple Possession	1	1	77%		

Table 29

Comparison of Juvenile Court to Criminal Court

- Juvenile offenders in juvenile court were on average two years younger than their counterparts transferred to criminal court.
- The criminal court took an average of 101 days longer from the time of the offense to process the juvenile offender.
- Forty-four percent (44%) of the offenses committed by juveniles transferred to criminal court were violent crimes.
- Fifty-four percent (54%) of all dispositions in juvenile court were either probation or detention with state authorities, while probation and incarceration comprised 85% of all dispositions in criminal court.
- In 17% of the cases in juvenile court, the court released the offender from custody.
- In 3% of the cases in criminal court the juvenile was released from custody.

³² This number is the % difference between the sentence length on a juvenile charged with an offense who did not plea bargain versus a juvenile who did plea his offense down to a lesser charge.

Determined by the formula:

Shelby County

The Juvenile Court in Shelby County:

- Processed 1,607 juveniles on the selected offenses in juvenile court.
- Transferred 101 juveniles to criminal court on the selected offenses.

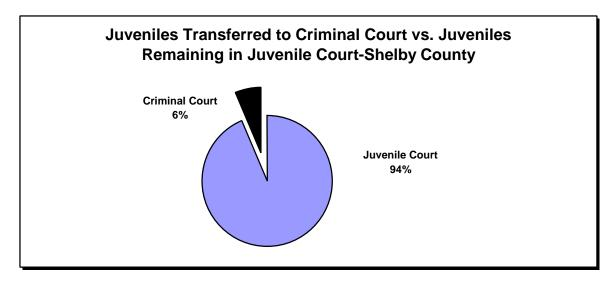


Figure 17

Shelby County Offenses by Court System ³³						
Offense	Juvenile Court	Criminal Court	% Transferred to Criminal Court			
Aggravated Assault	464	35	7%			
Aggravated Burglary	429	4	1%			
Aggravated Robbery	130	103	44%			
Especially Agg Robbery	10	12	55%			
Drugs-Schedule II	346	0	0%			
Murder-First Degree	4	8	67%			
Robbery	102	3	3%			
Felony Theft of Property	311	0	0%			
Total	1,796	165	8%			

Table 30

The number of juveniles processed will not equal the number of offenses committed because a juvenile may commit more than one offense.

Juvenile Court³⁴

The Shelby County Juvenile Court retained custody of 1,506 juvenile offenders on the selected offenses in 1997. A profile of the average offender retained by the Shelby County Juvenile Court is:

- Black male
- 15 years of age
- Charged with Aggravated Assault
- The juvenile court took approximately 77 days from the offense date to dispose of the juvenile case.

Figure 18 indicates that 84% of juveniles in Shelby County Juvenile Court in 1997 on the selected offenses was between 14 and 17 years of age.

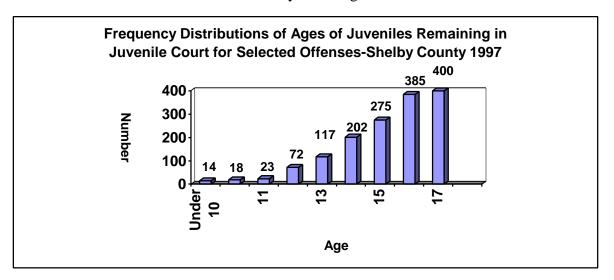


Figure 18

Offense by Race and Sex-Shelby County Juvenile Court						
Offense	Black	Black	White	White	Other	Other
	Male	Female	Male	Female	Male	Female
Aggravated Assault	285	103	64	10	2	0
Aggravated Burglary	326	11	68	21	1	2
Aggravated Robbery	119	4	5	2	0	0
Especially Agg Robbery	10	0	0	0	0	0
Drugs-Schedule II	311	24	9	2	0	0
Murder-First Degree	4	0	0	0	0	0
Robbery	81	13	8	0	0	0
Theft of Property(Felony)	201	78	27	5	0	0
Total	1,337	233	181	40	3	2

Table 31

³⁴ Information is based on data provided by the Shelby County Juvenile Court.

The average ages of an offender in Shelby County Juvenile Court on the following offenses are:

•	Aggravated Assault	15
•	Aggravated Burglary	15
•	Aggravated Robbery	16
•	Especially Agg Robbery	15
•	Drugs-Schedule II	16
•	Murder-First Degree	17
•	Robbery	15
•	Felony Theft of Property	15

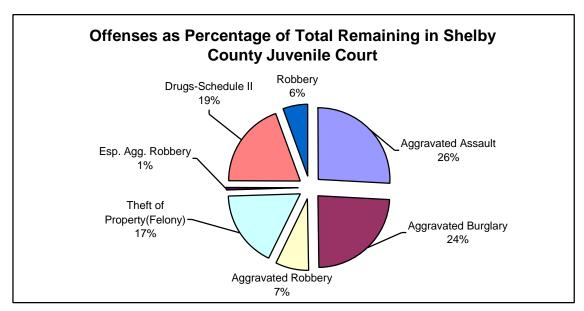


Figure 19³⁵

The average time to process a juvenile through the Shelby County Juvenile Court in by offense is:

•	Aggravated Assault	91 days
•	Aggravated Burglary	69 days
•	Aggravated Robbery	53 days
•	Especially Aggravated Robbery	11 days
•	Drugs-Schedule II	94 days
•	Murder-First Degree	3 days
•	Robbery	88 days
•	Felony Theft of Property	62 days

³⁵ Murder-First Degree was a statistically insignificant part of the total number of juveniles remaining in the Shelby County Juvenile Court.

Dispos	Dispositions by Offense-Shelby County Juvenile Court						
Offense	State Custody	Community Service	Released	Probation	Held Open W/O Further Action	Other	
Aggravated Assault	44	3	119	44	1	253	
Aggravated Burglary	16	5	73	89	0	246	
Aggravated Robbery	17	1	62	4	0	46	
Especially Agg Robbery	3	0	7	0	0	0	
Drugs-Schedule II	0	0	0	0	346	0	
Murder-First Degree	0	0	4	0	0	0	
Robbery	6	0	36	4	0	56	
Theft of Property	0	0	0	14	297	0	
Total	86	9	301	155	644	601	

Criminal Court³⁶

The Shelby County Criminal Court received custody of 101 juvenile offenders on the selected offenses in 1997. A profile of the average offender remanded to the Shelby County Criminal Court is:

- Black male
- 17 years of age
- Charged with Aggravated Robbery
- The criminal court took approximately 467 days from the offense date to dispose of the juvenile case.

Figure 20 indicates that all of the juveniles transferred to the Shelby County Criminal Court in 1997 on the selected offenses were between 14 and 17 years of age.

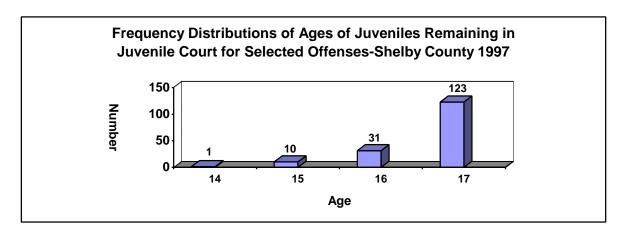


Figure 20

³⁶ Information is base on data provided the Shelby County Court Clerk's Office.

Offense by Race and Sex-Shelby County Criminal Court					
Offense	Black Black Whi		White	White	
	Male	Female	Male	Female	
Aggravated Assault	28	1	1	5	
Aggravated Burglary	4	0	0	0	
Aggravated Robbery	94	3	6	0	
Especially Agg Robbery	10	2	0	0	
Murder-First Degree	8	0	0	0	
Robbery	3	0	0	0	
Total	147	6	7	5	

Table 32

The average ages of an offender in Shelby County Criminal Court on the following offenses are:

•	Aggravated Assault	17
•	Aggravated Burglary	17
•	Aggravated Robbery	17
•	Especially Aggravated Robbery	17
•	Murder-First Degree	17
•	Robbery	17

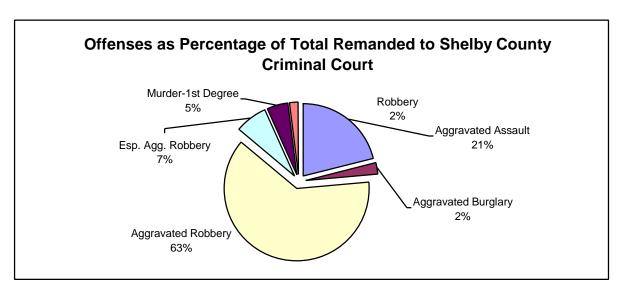


Figure 21

The average time to process a juvenile through the Shelby County Criminal Court by offense is:

•	Aggravated Assault	455 days
•	Aggravated Burglary	529 days
•	Aggravated Robbery	468 days
•	Especially Aggravated Robbery	446 days
•	Murder-First Degree	531 days
•	Robbery	439 days

Disp	Dispositions by Offense-Shelby County Criminal Court						
Disposition	Aggravated Assault	Aggravated Burglary	Aggravated Robbery	Especially Aggravated Robbery	Murder First Degree	Robbery	
DOC Incarceration	18	2	70	5	3	1	
Probation	7	1	6	1	0	0	
Acquittal	0	0	1	0	0	0	
Dismissed	0	0	3	3	0	2	
Pending	10	1	23	3	4	0	
Life-DOC Incarceration	0	0	0	0	1	0	
Total	35	4	103	12	8	3	

Table 33

Dispositions by Average Sentence Length-Shelby County Criminal Court						
Disposition	Aggravated Assault	Aggravated Burglary	Aggravated Especially Robbery Aggravated Pobbory		Murder First	Robbery
				Robbery	Degree	
DOC Incarceration	4	4.5	8.8	9.6	13.3	3
Probation	1.4	1	1.8	10	0	0
Life-DOC Incarceration	0	0	0	0	36	0
Total	2.8	2.5	6.2	4.8	19	3

Table 34

Twenty-five of the juvenile cases in Shelby County Criminal Court were convicted of lesser felonies than the charge on which they were transferred. The charges that were pled down in criminal court are:

• Aggregated Assault

•	Aggravated Assault	4
•	Aggravated Burglary	1
•	Aggravated Robbery	11
•	Especially Aggravated Robbery	5
•	Murder-First Degree	3
•	Drugs-Schedule II	1

Plea Bargaining Criminal Court					
Offense-transfer	Offense- conviction	Number	Average Sentence	% Difference w/non-pled cases ³⁷	
Aggravated Assault	Facilitation of a Felony	4	2	50%	
Aggravated Burglary	Agg. Criminal Trespass	1	1	70%	
Aggravated Robbery	Aggravated Assault	1	3	64%	
Aggravated Robbery	Robbery	3	4.7	43%	
Aggravated Robbery	Facilitation of a Felony	2	3	64%	
Aggravated Robbery	Theft of Property	4	1	75%	
Aggravated Robbery	Criminal Trespass	1	0	100% 38	
Especially Aggravated Robbery	Aggravated Robbery	3	8.3	81%	
Especially Aggravated Robbery	Criminal Attempt-Felony	1	8	88%	
Especially Aggravated Robbery	Robbery	1	10	50%	
Murder-First Degree	Facilitation of a Felony	1	20	80%	
Murder-First Degree	Aggravated Robbery	2	10	260%	
Drugs-Schedule II	Simple Possession	1	1	350%	

Comparison of Juvenile Court to Criminal Court

- Juvenile offenders in juvenile court were on average two years younger than their counterparts transferred to criminal court.
- The criminal court took an average of 390 days longer from the time of the offense to process the juvenile offender.
- Ninety-eight percent (98%) of the offenses committed by juveniles transferred to criminal court were violent crimes.
- Thirteen percent (13%) of all dispositions in juvenile court were either probation or detention with state authorities, while probation and incarceration comprised 70% of all dispositions in criminal court.
- In 17% of the cases in juvenile court, the court released the offender from custody.
- In 5% of the cases in criminal court, the juvenile was released from custody.

³⁷ This number is the % difference between the sentence length on a juvenile charged with an offense who did not plea bargain versus a juvenile who did plea his offense down to a lesser charge.

Determined by the formula:

(Average sentence length of non-pled cases)-(Average sentence length of pled cases)

Average sentence length of pled cases

³⁸ After the court reduced the charge to Criminal Trespass, prosecution was declined at a later date on this offense.

Washington County

The Juvenile Court in Washington County:

- Processed 37 juveniles on the selected offenses in juvenile court.
- Transferred 4 juveniles to criminal court on one selected offenses.

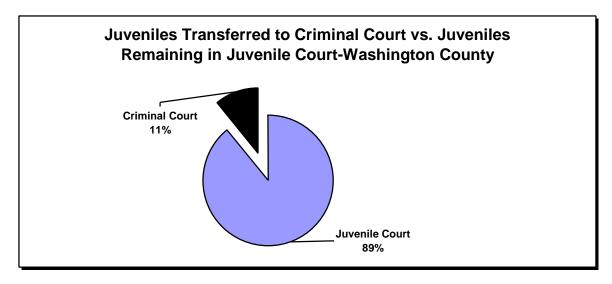


Figure 22

Washington County Offenses by Court System ³⁹					
Offense	Juvenile Court	Criminal Court	% Transferred to Criminal Court		
Aggravated Assault	4	1	25%		
Aggravated Burglary	5	1	17%		
Aggravated Robbery	0	1	100%		
Drugs-Schedule II	2	1	33%		
Felony Theft of Property	27	0	0%		
Total	38	4	10%		

Table 35

Juvenile Court⁴⁰

The Washington County Juvenile Court retained custody of 33 juvenile offenders on the selected offenses in 1997. A profile of the average offender retained by the Washington County Juvenile Court is:

- White male
- 15 years of age
- Charged with Theft of Property
- The juvenile court took approximately 52 days from the offense date to dispose of the juvenile case.

³⁹ The number of juveniles processed will not equal the number of offenses committed because a juvenile may commit more than one offense.

⁴⁰ Information is based on data provided by the Washington County Juvenile Court.

Figure 23 indicates that 84% of juveniles in Washington County Juvenile Court in 1997 on the selected offenses was between 14 and 17 years of age.

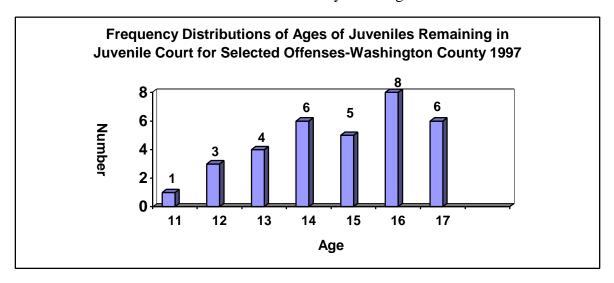


Figure 23

Offense by Race and Sex-Washington County Juvenile Court								
Offense	Black	Black	White	White	Other	Other		
	Male	Female	Male	Female	Male	Female		
Aggravated Assault	0	0	3	0	1	0		
Aggravated Burglary	0	0	5	0	0	0		
Drugs-Schedule II	1	0	1	0	0	0		
Theft of Property(Felony)	1	0	20	6	0	0		
Total	2	0	29	6	1	0		

Table 36

The average ages of an offender in Washington County Juvenile Court on the following offenses are:

•	Aggravated Assault	15
•	Aggravated Burglary	15
•	Drugs-Schedule II	16
•	Felony Theft of Property	15

The average time to process a juvenile through the Washington County Juvenile Court by offense is:

•	Aggravated Assault	144 days
•	Aggravated Burglary	20 days
•	Drugs-Schedule II	82 days
•	Felony Theft of Property	42 days

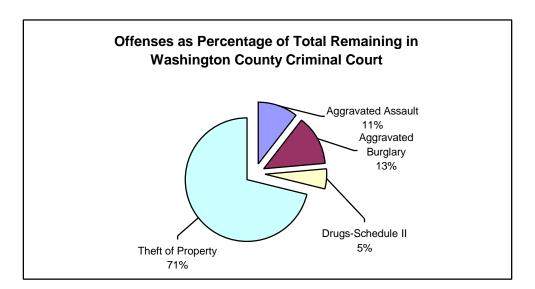


Figure 24

Dispositions by Offense-Washington County Juvenile Court								
Offense	State Custody	Community Service	Released	Probation	Pre-trial Diversion			
Aggravated Assault	0	0	1	3	0			
Aggravated Burglary	0	0	2	3	0			
Drugs-Schedule II	0	2	0	0	0			
Theft of Property	6	2	4	14	1			
Total	6	4	7	20	1			

Table 37

Criminal Court⁴¹

The Washington County Criminal Court received custody of 4 juvenile offenders on the selected offenses in 1997. A profile of the average offender remanded to the Washington County Criminal Court is:

- White male
- All four juveniles transferred by the Washington County Criminal Court were 17 years of age.
- The criminal court took approximately 473 days from the offense date to dispose of the juvenile case.

⁴¹ Information is base on data provided the Tennessee Department of Correction and the Administrative Office of the Courts.

- One was transferred on the charge of Aggravated Robbery and received 17 years incarceration with the Tennessee Department of Correction.
- One of these juveniles was convicted of Aggravated Assault and received 17 years incarceration with the Tennessee Department of Correction.
- One of the juveniles was convicted of Drugs-Schedule II and received 3 years probation.
- The final juvenile was convicted of Aggravated Burglary and was sentenced to 6 years of Community Corrections.

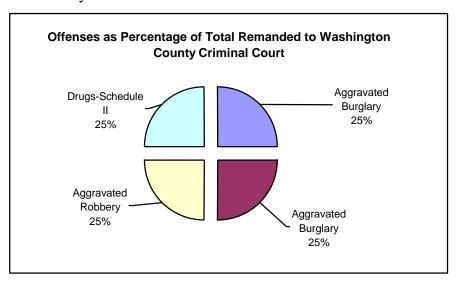


Figure 25

Comparison of Juvenile Court to Criminal Court

- Juveniles transferred to criminal court averaged two years older than their counterparts in juvenile court.
- The Washington County Criminal Court took an average of 326 days longer than the juvenile court to process a juvenile from offense to disposition.
- All four cases in criminal court ended in either probation or incarceration, while 68% of the cases in juvenile court ended in detention or probation.
- None of the four cases transferred to criminal court were dismissed.
- Thirty-seven percent (37%) of the cases in juvenile court ended in dismissal.
- Seventy-five percent (75%) of all cases transferred to criminal court were for violent crime.