## FY 2005 ANNUAL REPORT ON THE QUALITY OF

# KEROSENE AND MOTOR FUEL IN TENNESSEE



In Fulfillment of the Requirements of TCA 47-18-1304

Submitted By The Tennessee Department of Agriculture



#### ANNUAL REPORT ON THE QUALITY OF KEROSENE AND MOTOR FUEL IN TENNESSEE

#### TABLE OF CONTENTS

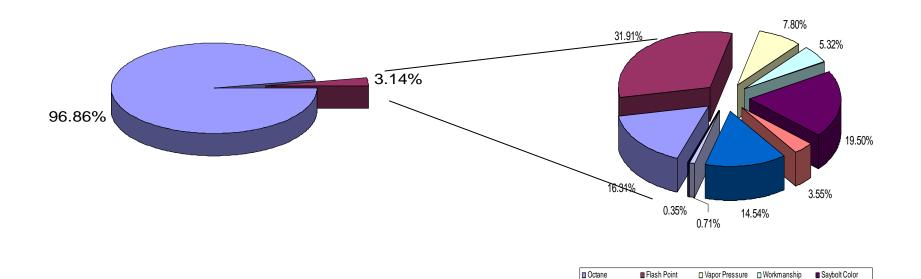
- I. **Effectiveness of Program** Violation % Graphs **State Wide Violation Graph** Gasoline, Diesel, Kerosene Trend Graph
- II. **Consumer Complaints Summary**
- III. **Sample Test Data** 
  - a. State Wide Summary
  - b. TN Region Summary
  - c. Product Summary
  - d. Business Type Summary e. Sample Type Summary

  - f. County Distribution Data
- **Enforcement Summary** IV.
- VII. **Inspection Summary Data**
- **VIII.** Cost of Conducting the Program

# State Wide Violation Summary Violation Breakdown

July 1, 2004 - June 30, 2005

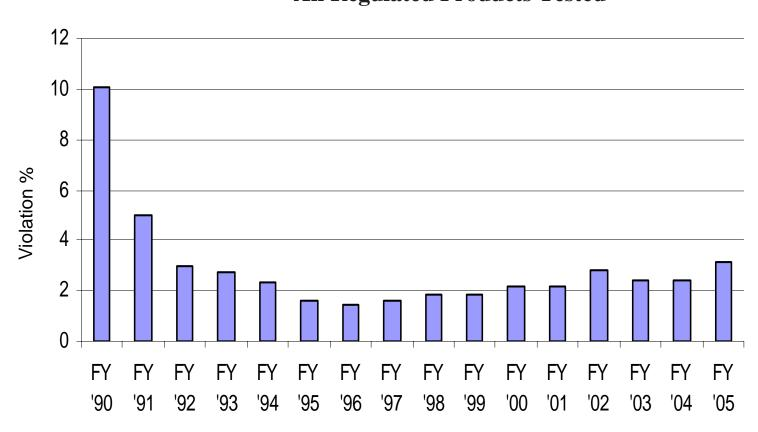
■ Water & Sediment ■ Distillation



Tennessee Department of Agriculture

Regulatory Services

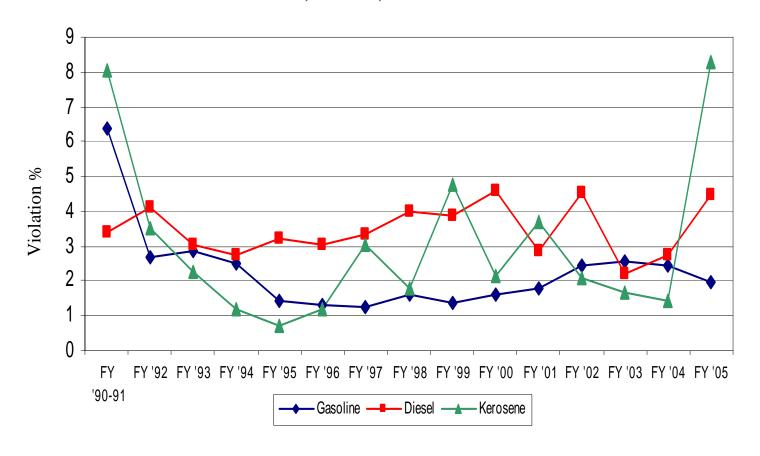
# TENNESSEE DEPARTMENT OF AGRICULTURE ANNUAL SAMPLE VIOLATION SUMMARY All Regulated Products Tested



### TENNESSEE DEPARTMENT OF AGRICULTURE

#### ANNUAL SAMPLE VIOLATION SUMMARY

Gasoline, Diesel, & Kerosene Breakdown





#### TENNESSEE DEPARTMENT OF AGRICULTURE

Ken Givens COMMISSIONER

#### REGULATORY SERVICES

Petroleum Program

### Summary of Consumer Complaints Received From 07/01/2004 – 06/30/2005

Total No. Of Complaints Evaluated During Timeframe: 62

#### **Category Breakdown of Complaints**

Octane	8
Water	26
Sediment	2
Contamination	25
Miscellaneous	1

The Department maintains a toll free line for Consumer Complaints. It is promoted through media publicity and dispenser decals applied by inspectors performing Weights and Measures activities.

#### REPORTING CODE KEY

- East TN

Ε

Prod	uct (	Coc	des	Distric	t Codes
AG	-		Aviation Gasoline	W	- West TN
D	-		Diesel	M	<ul> <li>Middle TN</li> </ul>

D Diesel G Gasoline JF Jet Fuel Κ Kerosene Racing Fuel RF

FO Fuel Oil

PD

LPG Liquefied Petroleum Gas

Premium Diesel

#### **Grade Codes Business Type**

MG Mid Grade R - Retailer MGE Mid Grade w/ Ethanol Т - Terminal PU Premium Unleaded - Airport Α PUE Premium Unleaded w/ Ethanol - Distributor D Regular Leaded Marina RLM RU Regular Unleaded 0 Other

RUE Regular Unleaded w/ Ethanol

SO Sub Octane 1 No. 1 Fuel Oil 1D No. 1-D Diesel No. 2-D Diesel 2D 2DLS

Inspection Type No. 2-D Low Sulfur No. 1 Kerosene 1K

2K No. 2 Kerosene - Routine R JA Jet A Turbine Fuel С - Complaint 80 80 Octane F Follow-up 100 Octane 0 Office Request 100 100LL -100 Low Lead

#### Tennessee Department of Agriculture State Wide Violation Analysis Report

oday: 01/20/2006	Т			TO 6/30/2005	ranges from 7/1/2004	PULL DATE r
Total in Violation	Total Volume (Gals)	Test Violation Total	%	Samples in Violation	Total Samples	Prod Code
0	3,610,205.60	0	0.00	0	65	AG
407,081	77,483,065.70	86	4.48	86	1,919	D
0	4,470.00	0	0.00	0	2	FO
1,297,482	187,161,505.11	124	1.98	107	5,409	G
0	7,681,115.50	0	0.00	0	53	JF
40,013	2,505,106.00	72	8.31	66	794	K
0	153,666.00	0	0.00	0	12	LPG
1,744,576	278,599,133.91	282	3.14	259	8,254	Total

Test Violation Detail Listing								
46	Octane	16.31%						
90	Flash Point	31.91%						
2	Oxygenates	0.71%						
22	Vapor Pressure	7.80%						
15	Workmanship (Appearance)	5.32%						
55	Saybolt Color	19.50%						
10	Sediment & Water	3.55%						
1	Sulfur	0.35%						
41	Distillation	14.54%						

#### Tennessee Department of Agriculture District Violation Analysis Report

ALL DISTRICT VALUES SELECTED.

PULL DATE ranges from 7/1/2004 TO 6/30/2005

Dist	Prod Code	Grade	Total Samples	Samples in Violation	%	Test Violation Total	Total Volume (Gals)	Total in Violation
EAST								
LAST	AG	100LL	17	0	0.00	0	58,839	0
		Subtotal:	17	0	0.00	0	58,839	0
	D	2D	83	3	3.61	3	6,952,517	4,725
	D	2D LS	777	34	4.38	34	17,951,985	54,639
		Subtotal:	860	37	4.30	37	24,904,502	59,364
	G	MG	723	16	2.21	17	2,245,670	43,546
	G	PU	812	26	3.20	26	20,213,792	74,198
	G	RU	908	4	0.44	4	40,648,952	10,874
		Subtotal:	2,443	46	1.88	47	63,108,414	128,618
	JF	JA	10	0	0.00	0	54,250	0
		Subtotal:	10	0	0.00	0	54,250	0
	K	1K	384	35	9.11	36	1,895,336	27,786
	K	2K	1	0	0.00	0	126	0
		Subtotal:	385	35	9.09	36	1,895,462	27,786
	LPG	Pro.	3	0	0.00	0	42,182	0
	LPG	SD	5	0	0.00	0	109,029	0
		Subtotal:	8	0	0.00	0	151,211	0
		Total:	3,723	118	3.17	120	90,172,678	215,768
			 Total	Violation D	etail Listi	_		_ — — –
		 20	Octane					
		39	Flash Point				32.50%	
		2	Oxygenates				1.67%	
							10.83%	
				(appearance)				
		2 13 7 34 5	Oxygenates Vapor Pressure Workmanship (A Saybolt Color Distillation	Appearance)				

#### **Tennessee Department of Agriculture District Violation Analysis Report**

ALL DISTRICT VALUES SELECTED.

PULL DATE ranges from 7/1/2004 TO 6/30/2005

Total:

Dist Prod Grade % Test Total Total Total Samples Code Samples Violation Volume in in Violation Violation Total (Gals) **MIDDLE** AG 100LL 24 0 0.00 0 97,040 0 0 0 97,040 0 24 0.00 Subtotal: D 2D 52 1 1.92 1 2,137,620 1,971 D 2D LS 680 32 4.71 32 32,757,281 34,229 732 33 33 34,894,901 36,200 4.51 Subtotal: FO 2 0 0 0.00 4,470 0 2 0 0 0 0.00 4,470 Subtotal: G MG 515 11 2.14 15 1,464,848 19,181 G PU 633 19 3.00 23 27,005,637 597,125 G RU 667 7 1.05 7 45,060,999 511,919 Subtotal: 1,815 37 2.04 45 73,531,484 1,128,225 JF JA 20 0 0.00 0 1,479,760 0 20 0 0.00 0 1,479,760 0 Subtotal: Κ 345 29 8.41 33 1K 539,744 11,210 33 345 29 8.41 539,744 11,210 Subtotal: LPG 3 0 0.00 0 2,205 0 SD 3 0 0.00 0 2,205 0 Subtotal: 110,549,604 2,941 99 3.37 111 1,175,635

#### Tennessee Department of Agriculture District Violation Analysis Report

ALL DISTRICT VALUES SELECTED.

PULL DATE ranges from 7/1/2004 TO 6/30/2005

Dist	Prod Code	Grade	Total Samples	Samples in Violation	%	Test Violation Total	Total Volume (Gals)	Tota in Violation
			Total	Violation De	etail Listi	 ng		
		- — — - 16	— — — — — - Octane			_ — — — —		
		37	Flash Point				33.33%	
		6	Vapor Pressure				5.41%	
		5	Workmanship (A	ppearance)			4.50%	
		19	Saybolt Color	,			17.12%	
		7	Sediment & Wat	er			6.31%	
		1	Sulfur				0.90%	
		20	Distillation				18.02%	

#### Tennessee Department of Agriculture District Violation Analysis Report

ALL DISTRICT VALUES SELECTED.

PULL DATE ranges from 7/1/2004 TO 6/30/2005

16

Distillation

Dist	Prod Code	Grade	Total Samples	Samples in Violation	%	Test Violation Total	Total Volume (Gals)	Total in Violation
WEST	AG	100LL	24	0	0.00	0	3,454,327	0
		Subtotal:	24	0	0.00	0	3,454,327	0
	D	2D	40	1	2.50	1	4,986,230	698
	D	2D LS	287	15	5.23	15	12,697,433	310,819
		Subtotal:	327	16	4.89	16	17,683,662	311,517
	G	MG	350	9	2.57	9	1,003,424	26,185
	G	PU	362	8	2.21	13	21,586,470	10,152
	G	RU	439	7	1.59	10	27,931,713	4,302
		Subtotal:	1,151	24	2.09	32	50,521,607	40,639
	JF	JA	23	0	0.00	0	6,147,106	0
		Subtotal:	23	0	0.00	0	6,147,106	0
	K	1K	64	2	3.13	3	69,900	1,017
		Subtotal:	64	2	3.13	3	69,900	1,017
	LPG	SD	1	0	0.00	0	250	0
		Subtotal:	1	0	0.00	0	250	0
		Total:	1,590	42	2.64	51	77,876,852	353,173
				Uiolation D	etail Listi	_		
		10 14 3 3 2 3	Octane Flash Point Vapor Pressure Workmanship (Al Saybolt Color Sediment & Wate				19.61% 27.45% 5.88% 5.88% 3.92% 5.88%	

31.37%

#### **Tennessee Department of Agriculture Product Violation Analysis Report**

PULL DATE ranges from 7/1/2004 TO 6/30/2005						Toda	y: 01/20/2006
Prod	Grade	Total Samples	Samples in Violation	%	Test Violation Total	Total Volume (Gals)	Total in Violation
Aviation G	Sasoline 100LL	65	0	0.00	0	3,610,205.60	0
	Subtotal:	65	0	0.00	0	3,610,205.60	0

#### Tennessee Department of Agriculture Product Violation Analysis Report

PULL DA	ATE ranges from 7/1/	2004 TO 6/30/2005				Toda	ay: 01/20/2006
Prod	Grade	Total Samples	Samples in Violation	%	Test Violation Total	Total Volume (Gals)	Total in Violation
Diesel							
	2D	175	5	2.86	5	14,076,366.71	7,394
	2D LS	1,744	81	4.64	81	63,406,698.99	399,687
	Subtotal:	1,919	86	4.48	86	77,483,065.70	407,081
_		Te	est Violation	Detail Li	sting		
	83	Flash F	Point			96.51%	
	3	Sedime	ent & Water			3.49%	

#### **Tennessee Department of Agriculture Product Violation Analysis Report**

PULL DAT	ΓE ranges from 7/1	/2004 TO 6/30/2005		Toda	y: 01/20/2006		
Prod	Grade	Total Samples	Samples in Violation	%	Test Violation Total	Total Volume (Gals)	Total in Violation
Fuel Oils	1	2	0	0.00	0	4,470.00	0
	Subtotal:	2	0	0.00	0	4,470.00	0

#### Tennessee Department of Agriculture Product Violation Analysis Report

Today: 0	1/20	)/2(	D06
----------	------	------	-----

Prod	Grade	Total Samples	Samples in Violation	%	Test Violation Total	Total Volume (Gals)	Total in Violation
Gasoline							
	MG	1,588	36	2.27	41	4,713,941.97	88,912
	PU	1,807	53	2.93	62	68,805,899.34	681,475
	RU	2,014	18	0.89	21	113,641,663.80	527,095
	Subtotal:	5,409	107	1.98	124	187,161,505.11	1,297,482

#### **Test Violation Detail Listing**

46	Octane	37.10%
2	Oxygenates	1.61%
22	Vapor Pressure	17.74%
15	Workmanship (Appearance)	12.10%
39	Distillation	31.45%

#### **Tennessee Department of Agriculture Product Violation Analysis Report**

PULL DA	ULL DATE ranges from 7/1/2004 TO 6/30/2005 Today: 01/20/2006						ay: 01/20/2006
Prod	Grade	Total Samples	Samples in Violation	%	Test Violation Total	Total Volume (Gals)	Total in Violation
Jet Fuel	JA	53	0	0.00	0	7,681,115.50	0
	Subtotal:	53	0	0.00	0	7,681,115.50	0

#### Tennessee Department of Agriculture Product Violation Analysis Report

PULL DATE ranges from 7/1/2004 TO 6/30/2005	Today: 01/20/2006

Prod	Grade	Total Samples	Samples in Violation	%	Test Violation Total	Total Volume (Gals)	Total in Violation
Kerosene							
	1K	793	66	8.32	72	2,504,980.00	40,013
	2K	1	0	0.00	0	126.00	0
	Subtotal:	794	66	8.31	72	2,505,106.00	40,013

### **Test Violation Detail Listing**

7	Flash Point	9.72%
55	Saybolt Color	76.39%
7	Sediment & Water	9.72%
1	Sulfur	1.39%
2	Distillation	2.78%

#### **Tennessee Department of Agriculture Product Violation Analysis Report**

PULL DAT	E ranges from 7/1	/2004 TO 6/30/2005	/2005 Today: 01/20/2006					
Prod	Grade	Total Samples	Samples in Violation	%	Test Violation Total	Total Volume (Gals)	Total in Violation	
Liquid Pro	•							
	Pro.	3	0	0.00	0	42,182.00	0	
	SD	9	0	0.00	0	111,484.00	0	
	Subtotal:	12	0	0.00	0	153,666.00	0	

Data Sorted with All Parameters

PULL DATE ranges from 7/1/2004 TO 6/30/2005

Bus Type	Prod Code	Grade	Total Samples	Samples in Violation	%	Test Violation Total	Total Volume (Gals)	Total in Violation
Airport	AG	100LL	56	0	0.00	0	226,721	0
	AG	TOOLL	30	O .	0.00	0	220,721	
		Subtotal:	56	0	0.00	0	226,721	0
	G	PU	1	0	0.00	0	500	0
	G	RU	3	0	0.00	0	2,257	0
		Subtotal:	4	0	0.00	0	2,757	0
	JF	JA	42	0	0.00	0	358,261	0
		Subtotal:	42	0	0.00	0	358,261	0
		Total:	102	0	0.00	0	587,738	0

Data Sorted with All Parameters

PULL DATE ranges from 7/1/2004 TO 6/30/2005

			Violation	Samples		Code	Туре
							Distributor
527,726	0	0.00	0	78	2D	D	
545,689	1	1.11	1	90	2D LS	D	
1,073,415	1	0.60	1	168	 Subtotal:		
71,888	0	0.00	0	15	MG	G	
199,089	0	0.00	0	49	PU	G	
501,261	1	1.67	1	60	RU	G	
772,238	1	0.81	1	124	– Subtotal:		
93,967	2	8.00	2	25	1K	K	
93,967	2	8.00	2	25	– Subtotal:		
106,714		0.00	0	7	SD	LPG	
106,714		0.00	0	7	– Subtotal:		
2,046,334	4	1.23	4	324	Total:		
- — — — -	 ng	ail Listir	olation Det	Test Vi			
5.00%			 int	Flash Po			
						2	
2,238 3,967 3,714	71 199 501 772 93 106 2,046	0 71 0 199 1 501 1 772 2 93 106 106	0.00 0 71 0.00 199 1.67 1 501  0.81 1 772 8.00 2 93  8.00 2 93 0.00 106  1.23 4 2,046  tail Listing  25.00% 50.00%	0 0.00 0 71 0 0.00 0 199 1 1.67 1 501  1 0.81 1 772 2 8.00 2 93 2 8.00 2 93 0 0.00 106  0 0.00 106  4 1.23 4 2,046  color 25.00% 50.00%	15 0 0.00 0 71 49 0 0.00 0 199 60 1 1.67 1 501  124 1 0.81 1 772 25 2 8.00 2 93 7 0 0.00 106  7 0 0.00 106  Test Violation Detail Listing  Flash Point Saybolt Color 25.00% 50.00%	MG 15 0 0.00 0 74 PU 49 0 0.00 0 198 RU 60 1 1.67 1 504  Subtotal: 124 1 0.81 1 772 1K 25 2 8.00 2 93  Subtotal: 25 2 8.00 2 93 SD 7 0 0.00 106  Subtotal: 7 0 0.00 106  Total: 324 4 1.23 4 2,046  Flash Point Saybolt Color 50.00%	G MG 15 0 0.00 0 74 G PU 49 0 0.00 0 198 G RU 60 1 1.67 1 501  Subtotal: 124 1 0.81 1 772 K 1K 25 2 8.00 2 93  LPG SD 7 0 0.00 106  Subtotal: 7 0 0.00 106  Total: 324 4 1.23 4 2,046  1 Flash Point Saybolt Color 50.00%

Data Sorted with All Parameters

PULL DATE ranges from 7/1/2004 TO 6/30/2005

Bus Type	Prod Code	Grade	Total Samples	Samples in Violation	%	Test Violation Total	Total Volume (Gals)	Total in Violation
Marina	_			_		_		
	D	2D	14	3	21.43	3	27,164	4,998
	D	2D LS	7	0	0.00	0	9,523	0
		Subtotal:	21	3	14.29	3	36,687	4,998
	G	MG	64	4	6.25	4	131,024	5,263
	G	PU	36	4	11.11	4	54,397	3,383
	G	RU	35	0	0.00	0	47,671	0
		Subtotal:	135	8	5.93	8	233,092	8,646
	LPG	SD	1	0	0.00	0	3,300	0
		Subtotal:	1	0	0.00		3,300	0
		Total:	157	11	7.01	11	273,079	13,644
			Test V	iolation De	tail Listi	ng		— — -
	6		Octane				55%	
	3		Flash Po		>		27%	
	1 1		vvorkma Distillation	inship (Appearan on	ce)		9% 9%	

Data Sorted with All Parameters

PULL DATE ranges from 7/1/2004 TO 6/30/2005

Bus Type	Prod Code	Grade	Total Samples	Samples in Violation	%	Test Violation Total	Total Volume (Gals)	Total in Violation
Other	D	2D LS	4	0	0.00	0	6,878	0
		Subtotal:	4	0	0.00	0	6,878	0
	G	RU	1	0	0.00	0	584	0
		Subtotal:	1	0	0.00	0	584	0
	LPG	Pro.	3	0	0.00	0	42,182	0
		Subtotal:	3	0	0.00	0	42,182	0
		Total:	8	0	0.00	0	49.644	

Data Sorted with All Parameters

PULL DATE ranges from 7/1/2004 TO 6/30/2005

Total in Violation	Total Volume (Gals)	Test Violation Total	%	Samples in Violation	Total Samples	Grade	Prod Code	Bus Type
								Retailer
2,396	181,470	2	3.33	2	60	2D	D	
104,665	6,099,910	79	5.04	79	1,569	2D LS	D	
107,061	6,281,380	81	4.97	81	1,629	- Subtotal:		
0	4,470	0	0.00	0	2	1	FO	
0	4,470	0	0.00	0	2	- Subtotal:		
83,649	4,511,030	37	2.12	32	1,509	MG	G	
133,621	4,575,362	55	2.89	47	1,626	PU	G	
26,536	7,890,975	19	0.88	16	1,815	RU	G	
243,806	16,977,367	111	1.92	95	4,950	- Subtotal:		
0	257,176	0	0.00	0	1	JA	JF	
0	257,176	0	0.00	0	1	- Subtotal:		
37,291	666,913	70	8.41	64	761	1K	K	
0	126	0	0.00	0	1	2K	K	
37,291	667,039	70	8.40	64	762	- Subtotal:		
0	1,470	0	0.00	0	1	SD	LPG	
0	1,470		0.00	0	1	Subtotal:		
388,158	24,188,903	262	3.27	240	7,345	Total:		
			— — — ail Listin	 olation Det	 Test Vi	_ — — — -		
	5.27%				Octane		40	
	2.82%				Flash Po		86	
	76% 40%				Oxygena Vapor Pr		2 22	
			٥)		Vapor Pr		22 12	
	58% ).23%		<del>-</del> )	ship (Appearanc	Saybolt (		53	
	44%				Sedimen		9	
	38%			. G TTUIOI	Sulfur		1	
	00,0	0.			Juliui			

Data Sorted with All Parameters

PULL DATE ranges from 7/1/2004 TO 6/30/2005

Bus Type	Prod Code	Grade	Total Samples	Samples in Violation	%	Test Violation Total	Total Volume (Gals)	Total in Violation
Terminal	AG	100LL	0	0	0.00	0	3,383,485	
	AG	TOOLL	9	0	0.00	U	ა,აია, <del>4</del> ინ	0
		Subtotal:	9	0	0.00	0	3,383,485	0
	D	2D	23	0	0.00	0	13,340,007	0
	D	2D LS	74	1	1.35	1	56,744,699	287,397
		Subtotal:	97	1	1.03	1	70,084,706	287,397
	G	PU	95	2	2.11	3	63,976,551	544,471
	G	RU	100	1	1.00	1	105,198,916	500,000
		Subtotal:	195	3	1.54	4	169,175,467	1,044,471
	JF	JA	10	0	0.00	0	7,065,679	0
		Subtotal:	10	0	0.00	0	7,065,679	0
	K	1K	7	0	0.00	0	1,744,100	0
		Subtotal:	7	0	0.00	0	1,744,100	0
		Total:	318	4	1.26	5	251,453,436	1,331,868
			Test V	iolation De	tail Listi	ng		
				anship (Appearance	ce)		40.00%	
	1 2		Sedimei Distillati	nt & Water on			20.00% 40.00%	

PULL DATE ranges from 7/1/2004 TO 6/
--------------------------------------

Insp Type	Prod Code	Grade	Total Samples	Samples in Violation	%	Test Violation Total	Total Volume (Gals)	Total in Violation
Complaint	D	2D LS	7	2	28.57	2	57,226	3,725
		Subtotal:	7	2	28.57	2	57,226	3,725
	G	MG	13	2	15.38	4	38,239	6,055
	G	PU	9	1	11.11	5	35,612	934
	G	RU	30	0	0.00	0	167,119	0
		Subtotal:	52	3	5.77	9	240,970	6,989
	κ	1K	1	0	0.00	0	959	0
		Subtotal:	1	0	0.00	0	959	0
		Total:	60	5	8.33	11	299,155	10,714
			Test V	iolation De	tail Listin			
	3 1 1 1 5			oint anship (Appearan nt & Water	ce)	27.27° 9.09% 9.09% 9.09% 45.45°		

PULL DATE ranges from	om 7/1/2004 TO 6/30/2005
-----------------------	--------------------------

Insp Type	Prod Code	Grade	Total Samples	Samples in Violation	%	Test Violation Total	Total Volume (Gals)	Total in Violation
Follow	<i>y</i> -Up AG	100LL	1	0	0.00	0	5,621	0
		Subtotal:	1	0	0.00	0	5,621	0
	D	2D	2	1	50.00	1	2,550	1,800
	D	2D LS	50	7	14.00	7	145,413	5,266
		Subtotal:	52	8	15.38	8	147,963	7,066
	FO	1	1	0	0.00	0	2,758	0
		Subtotal:	1	0	0.00	0	2,758	0
	G	MG	32	2	6.25	2	105,409	6,901
	G	PU	50	8	16.00	10	412,678	30,649
	G	RU	29	2	6.90	2	2,525,015	1,645
		Subtotal:	111	12	10.81	14	3,043,102	39,195
	К	1K	19	2	10.53	2	14,775	2,256
		Subtotal:	19	2	10.53	2	14,775	2,256
		Total:	184	22	11.96	24	3,214,219	48,517
_			Test \	/iolation De	etail Listin			
_	10 8 1 2 3		Octane Flash F Vapor I Saybol Distillat	Point Pressure t Color		41.67 33.33 4.179 8.339 12.50	3% % %	

PULL DATE ranges from 7/1/2004 TO 6/30/2005

1

Insp Type	Prod Code	Grade	Total Samples	Samples in Violation	%	Test Violation Total	Total Volume (Gals)	Total in Violation
Office Reques	st D	2D	4	0	0.00	0	675,147	0
	D	2D LS	9	0	0.00	0	48,589	0
		Subtotal:	13	0	0.00	0	723,736	0
	G	MG	3	0	0.00	0	6,782	0
	G	PU	6	1	16.67	1	313,964	146
	G	RU	7	0	0.00	0	570,255	0
		Subtotal:	16	1	6.25	1	891,001	146
	JF	JA	1	0	0.00	0	257,176	0
		Subtotal:	1	0	0.00	0	257,176	0
	К	1K	2	0	0.00	0	10,533	0
		Subtotal:	2	0	0.00	0	10,533	0
		Total:	32	1	3.13	1	1,882,446	146
			Test \	/iolation De	etail Listin			 

Distillation

100.00%

PULL DATE ranges from 7/1/2004 TO 6/30/2005

Total in Violation	Total Volume (Gals)	Test Violation Total	%	Samples in Violation	Total Samples	Grade	Prod Code	Insp Type
0	3,604,585	0	0.00	0	64	100LL	AG	Random
0	3,604,585	0	0.00	0	64	Subtotal:		
5,594	13,398,670	4	2.37	4	169	2D	D	
390,696	63,155,471	72	4.29	72	1,678	2D LS	D	
396,290	76,554,141	76	4.11	76	1847	Subtotal:		
0	1,712	0	0.00	0	1	1	FO	
0	1,712	0	0.00	0	1	Subtotal:		
75,956	4,563,512	35	2.08	32	1,540	MG	G	
649,746	68,043,645	46	2.47	43	1,742	PU	G	
525,450	110,379,275	19	0.82	16	1,948	RU	G	
1,251,152	182,986,432	100	1.74	91	5230	Subtotal:		
0	7,423,940	0	0.00	0	52	JA	JF	
0	7,423,940	0	0.00	0	52	Subtotal:		
37,757	2,478,713	70	8.30	64	771	1K	K	
0	126	0	0.00	0	1	2K	К	
37,757	2,478,839	70	8.29	64	772	Subtotal:		
0	42,182	0	0.00	0	3	Pro.	LPG	
0	111,484	0	0.00	0	9	SD	LPG	
0	153,666	0	0.00	0	12	Subtotal:		

PULL DAT	E ranges from	17/1/2004 TO 6	6/30/2005				Toda	y: 01/20/200		
Insp Type	Prod Code	Grade	Total Samples	Samples in Violation	%	Test Violation Total	Total Volume (Gals)	Tota i Violatio		
		Total:	7978	231	2.90	246	273,203,314	1,685,19		
			Test V	/iolation De	tail Listin	 g 	. — — — —	— — - — — -		
	33		Octane			13.4	11%			
	81		Flash F	Point		32.93%				
	2		Oxyger	nates		0.81	1%			
	21		Vapor F	Pressure		8.54	1%			
	14		Workm	anship (Appearanc	e)	5.69	9%			
		Saybolt Color				21.5	54%			
	53		,	Sediment & Water			3.66%			
	53 9		-	ent & Water		3.66	6%			
			-	ent & Water		3.66 0.41				

PULL DATE ran	nges from 7/1/2004	10 6/30/2005				Toda	ıy: 01/20/2006
County	Prod Code	Total Samples	Samples in Violation	%	Test Violation Total	Total Volume (Gals)	Total in Violation
Anderson							
	D	17	1	5.88	1	70,598.00	1,897
	G	67	1	1.49	1	235,249.00	4,213
	К	8	0	0.00	0	12,729.00	0
	Total:	92	2	2.17	2	318,576.00	6,110
Bedford							
	AG	1	0	0.00	0	4,000.00	0
	D	24	1	4.17	1	70,081.90	356
	G	49	0	0.00	0	138,832.20	0
	JF	1	0	0.00	0	11,778.00	0
	к	11	4	36.36	6	6,033.00	667
	Total:	86	5	5.81	7	230,725.10	1,023
Benton	D	7	0	0.00	0	18,589.00	0
	G	25	0	0.00	0	64,401.00	0
	к	2	0	0.00	0	7,104.00	0
	LPG	1	0	0.00	0	250.00	0
	Total:	35	0	0.00	0	90,344.00	0
Bledsoe							
	D	7	1	14.29	1	23,281.00	425
	G	17	0	0.00	0	47,047.00	0
	K	3	0	0.00	0	2,102.00	0
	Total:	27	1	3.70	1	72,430.00	425
Blount							
	D	34	0	0.00	0	77,566.00	0

PULL DATE rar	nges from 7/1/2004	TO 6/30/2005				Toda	y: 01/20/2006
County	Prod Code	Total Samples	Samples in Violation	%	Test Violation Total	Total Volume (Gals)	Total in Violation
	G	99	1	1.01	1	366,160.00	7,121
	K	14	1	7.14	1	16,416.00	1,887
	LPG	1	0	0.00		7,582.00	0
	Total:	148	2	1.35	2	467,724.00	9,008
Bradley							
	AG	1	0	0.00	0	4,329.00	0
	D	32	3	9.38	3	92,201.00	3,588
	G	88	4	4.55	4	387,447.00	6,268
	K	13	0	0.00	0	14,424.00	0
	Total:	134	7	5.22	7	498,401.00	9,856
Campbell							
	D	16	2	12.50	2	87,325.00	2,376
	G	67	7	10.45	7	280,309.00	34,181
	K	9	0	0.00	0	13,222.00	0
	Total:	92	9	9.78	9	380,856.00	36,557
Cannon							
	D	4	0	0.00	0	9,756.00	0
	G	13	0	0.00	0	30,864.00	0
	K	2	0	0.00	0	2,189.00	0
	Total:	19	0	0.00	0	42,809.00	0
Carroll	AG	1	0	0.00	0	5,979.00	0
	D	6	0	0.00	0	62,626.00	0
	G	38	1	2.63	1	95,553.00	1,428

PULL DATE rar	nges from 7/1/2004	10 6/30/2005				Toda	y: 01/20/2006
County	Prod Code	Total Samples	Samples in Violation	%	Test Violation Total	Total Volume (Gals)	Total in Violation
	JF	1	0	0.00	0	5,725.00	0
	К	3	1	33.33	2	576.00	253
	Total:	49	2	4.08	3	170,459.00	1,681
Carter	D	14	0	0.00	0	22,143.00	0
	G	48	3	6.25	3	159,839.00	3,311
	К	7	1	14.29	1	4,543.00	297
	Total:	69	4	5.80	4	186,525.00	3,608
Cheatham	D	15	0	0.00	0	25,096.51	0
	D	15	U	0.00	U	25,090.51	U
	G	30	0	0.00	0	79,607.00	0
	K	12	0	0.00	0	8,879.00	0
	Total:	57	0	0.00	0	113,582.51	0
Chester	D	9	0	0.00	0	23,933.00	0
	G	16	0	0.00	0	41,038.00	0
	К	1	0	0.00	0	784.00	0
	Total:	26	0	0.00	0	65,755.00	0
Claiborne							
	D	11	0	0.00	0	18,248.00	0
	G	38	0	0.00	0	108,590.00	0
	К	8	0	0.00	0	7,266.00	0
	Total:	57	0	0.00	0	134,104.00	0
Clay	D	13	1	7.69	1	17,765.00	686

JF

County	Prod	Total	Samples	%	Test	Total	Total
-	Code	Samples	in Violation		Violation Total	Volume (Gals)	in Violation
						(04.0)	
	G	21	0	0.00	0	33,219.00	0
	К	5	1	20.00	1	1,608.00	474
	Total:	39	2	5.13	2	52,592.00	1,160
Cocke	D	15	2	13.33	2	51,702.00	4,290
	D	10	2	10.00	2	31,702.00	4,230
	G	64	0	0.00	0	222,769.00	0
	К	3	1	33.33	1	2,114.00	1,467
	Total:	82	3	3.66	3	276,585.00	5,757
Coffee							
	AG	1	0	0.00	0	1,349.00	0
	D	28	3	10.71	3	133,467.00	2,251
	G	61	1	1.64	1	198,195.00	2,698
	К	19	0	0.00	0	17,543.00	0
	Total:	109	4	3.67	4	350,554.00	4,949
Crockett							
	D	6	0	0.00	0	21,984.00	0
	G	23	3	13.04	3	50,911.00	1,746
	К	1	0	0.00	0	350.00	0
	Total:	30	3	10.00	3	73,245.00	1,746
Cumberland							
	AG	4	0	0.00	0	7,185.00	0
	D	29	2	6.90	2	79,997.00	2,668
	G	73	0	0.00	0	216,189.00	0

0.00

15,164.00

Tota	Total	Test	%	Samples	Total	Prod	County				
iı Violatior	Volume (Gals)	Violation Total		in Violation	Samples	Code					
21	19,117.00	3	10.53	2	19	K					
(	66,550.00		0.00	0	2	LPG					
2,879	404,202.00	5	3.08	4	130	Total:					
							Davidson				
(	20,510.00	0	0.00	0	4	AG					
4,193	32,954,878.00	3	1.74	3	172	D					
1,076,039	69,276,214.00	10	1.74	8	461	G					
(	1,354,834.00	0	0.00	0	5	JF					
918	324,121.00	2	4.44	2	45	К					
(	650.00		0.00	0	1	LPG					
1,081,150	103,931,207.00	15	1.89	13	688	Total:					
							Decatur				
(	766.00	0	0.00	0	1	AG					
698	18,138.00	1	14.29	1	7	D					
(	70,429.00	0	0.00	0	26	G					
(	2,467.00	0	0.00	0	1	JF					
(	1,737.00	0	0.00	0	2	κ					
698	93,537.00	1	2.70	1	37	Total:					
							Dekalb				
(	4,805.00	0	0.00	0	1	AG					
327	11,181.00	1	11.11	1	9	D					
2,674	93,184.00	1	2.94	1	34	G					
(	1,688.00	0	0.00	0	4	K					

PULL DATE ranges from 7/1/2004 TO 6/30/2005

Prod	Total	Samples	%	Test	Total	Total
Code	Samples	in Violation		Violation Total	Volume (Gals)	in Violation
Total:	48	2	4.17	2	110,858.00	3,001
A.C.	1	0	0.00	0	2 560 00	0
AG	1	0	0.00	U	2,569.00	0
D	32	2	6.25	2	69,334.00	1,826
G	62	7	11.29	11	153,751.00	9,964
JF	1	0	0.00	0	1,515.00	0
K	16	1	6.25	2	20,135.00	182
LPG	1	0	0.00		1,470.00	0
Total:	113	10	8.85	15	248,774.00	11,972
AG	2	0	0.00	0	15,944.00	0
D	13	0	0.00	0	38,007.00	0
G	50	1	2.00	2	114,618.00	846
JF	2	0	0.00	0	14,894.00	0
К	6	0	0.00	0	2,030.00	0
Total:	73	1	1.37	2	185,493.00	846
D	12	0	0.00	0	57,453.00	0
G	33	1	3.03	1	78,602.00	1,654
K	3	0	0.00	0	2,741.00	0
Total:	48	1	2.08	1	138,796.00	1,654
AG	1	0	0.00	0	3,000.00	0
D	13	0	0.00	0	44,907.00	0
	Total:  AG  D  G  JF  K  LPG  Total:  AG  D  G  JF  K  Total:  AG  AG  AG	Total: 48  AG 1  D 32  G 62  JF 1  K 16  LPG 1  Total: 113  AG 2  D 13  G 50  JF 2  K 6  Total: 73  D 12  G 33  K 3  Total: 48  AG 1	Total:         48         2           AG         1         0           D         32         2           G         62         7           JF         1         0           K         16         1           LPG         1         0           Total:         113         10           AG         2         0           D         13         0           G         50         1           JF         2         0           K         6         0           Total:         73         1           D         12         0           G         33         1           K         3         0           Total:         48         1           AG         1         0	Total:         48         2         4.17           AG         1         0         0.00           D         32         2         6.25           G         62         7         11.29           JF         1         0         0.00           K         16         1         6.25           LPG         1         0         0.00           Total:         113         10         8.85           AG         2         0         0.00           D         13         0         0.00           G         50         1         2.00           JF         2         0         0.00           K         6         0         0.00           Total:         73         1         1.37           D         12         0         0.00           G         33         1         3.03           K         3         0         0.00           Total:         48         1         2.08           AG         1         0         0.00	Total:         48         2         4.17         2           AG         1         0         0.00         0           D         32         2         6.25         2           G         62         7         11.29         11           JF         1         0         0.00         0           K         16         1         6.25         2           LPG         1         0         0.00         0           Total:         113         10         8.85         15           AG         2         0         0.00         0           D         13         0         0.00         0           G         50         1         2.00         2           JF         2         0         0.00         0           K         6         0         0.00         0           Total:         73         1         1.37         2           D         12         0         0.00         0           G         33         1         3.03         1           K         3         0         0.00         0 <t< td=""><td>Violation         Total         (Gals)           Total:         48         2         4.17         2         110,858,00           AG         1         0         0.00         0         2,569,00           D         32         2         6.25         2         69,334,00           G         62         7         11.29         11         153,751.00           JF         1         0         0.00         0         1,515.00           K         16         1         6.25         2         20,135.00           LPG         1         0         0.00         1,470.00           Total:         113         10         8.85         15         248,774.00           AG         2         0         0.00         0         15,944.00           D         13         0         0.00         0         38,007.00           G         50         1         2.00         2         114,618.00           JF         2         0         0.00         0         14,894.00           K         6         0         0.00         0         2,030.00           Total:         73         1</td></t<>	Violation         Total         (Gals)           Total:         48         2         4.17         2         110,858,00           AG         1         0         0.00         0         2,569,00           D         32         2         6.25         2         69,334,00           G         62         7         11.29         11         153,751.00           JF         1         0         0.00         0         1,515.00           K         16         1         6.25         2         20,135.00           LPG         1         0         0.00         1,470.00           Total:         113         10         8.85         15         248,774.00           AG         2         0         0.00         0         15,944.00           D         13         0         0.00         0         38,007.00           G         50         1         2.00         2         114,618.00           JF         2         0         0.00         0         14,894.00           K         6         0         0.00         0         2,030.00           Total:         73         1

PULL DATE ra	nges from 7/1/2004	TO 6/30/2005				Toda	y: 01/20/2006
County	Prod Code	Total Samples	Samples in Violation	%	Test Violation Total	Total Volume (Gals)	Total in Violation
	G	24	0	0.00	0	55,303.00	0
	К	6	0	0.00	0	4,040.00	0
	LPG	1	0	0.00	0	13,200.00	0
	Total:	45	0	0.00	0	120,450.00	0
Franklin	AG	2	0	0.00	0	7,971.00	0
	D	14	0	0.00	0	40,446.00	0
	FO	1	0	0.00	0	2,758.00	0
	G	50	0	0.00	0	158,140.00	0
	JF	1	0	0.00	0	2,554.00	0
	К	14	2	14.29	2	5,500.00	822
	Total:	82	2	2.44	2	217,369.00	822
Gibson	D	16	2	12.50	2	56,741.00	862
	G	46	0	0.00	0	236,379.00	0
	K	3	0	0.00	0	1,198.00	0
	Total:	65	2	3.08	2	294,318.00	862
Giles	AG	1	0	0.00	0	1,600.00	0
	D	22	1	4.55	1	93,887.00	2,646
	G	46	2	4.35	2	145,339.22	3,882
	JF	1	0	0.00	0	3,500.00	0
	K	7	1	14.29	2	3,572.00	302

PULL DATE rar	nges from 7/1/2004	TO 6/30/2005				Toda	y: 01/20/2006
County	Prod Code	Total Samples	Samples in Violation	%	Test Violation Total	Total Volume (Gals)	Total in Violation
	Total:	77	4	5.19	5	247,898.22	6,830
Grainger	D	6	0	0.00	0	12,170.00	0
	G	23	2	8.70	2	55,994.00	898
	K	3	0	0.00	0	2,247.00	0
	Total:	32	2	6.25	2	70,411.00	898
Greene	D	38	1	2.63	1	98,532.00	1,506
	G	82	2	2.44	2	275,841.00	6,716
	К	9	2	22.22	2	6,578.00	449
	LPG	1	0	0.00		3,300.00	0
	Total:	130	5	3.85	5	384,251.00	8,671
Grundy	D	8	0	0.00	0	11,007.00	0
	G	20	0	0.00	0	52,998.00	0
	K	5	1	20.00	1	2,327.00	456
	Total:	33	1	3.03	1	66,332.00	456
Hamblen	D	20	1	5.00	1	50,169.00	2,790
	G	53	1	1.89	1	172,239.00	6,129
	К	6	2	33.33	2	7,371.00	2,474
	Total:	79	4	5.06	4	229,779.00	11,393
Hamilton	AG	4	0	0.00	0	14,511.00	0
	D	73	4	5.48	4	9,246,235.00	15,255

PULL DATE ran	ges from 7/1/2004	TO 6/30/2005				Toda	y: 01/20/2006
County	Prod Code	Total Samples	Samples in Violation	%	Test Violation Total	Total Volume (Gals)	Total in Violation
	G	310	4	1.29	4	18,395,719.00	19,731
	JF	1	0	0.00	0	2,600.00	0
	K	20	0	0.00	0	29,926.00	0
	Total:	408	8	1.96	8	27,688,991.00	34,986
Hancock	D	4	1	25.00	1	4,277.00	1,728
	G	10	0	0.00	0	26,182.00	0
	K	4	0	0.00	0	2,115.00	0
	Total:	18	1	5.56	1	32,574.00	1,728
Hardeman							
	AG	1	0	0.00	0	422.00	0
	D	17	0	0.00	0	56,509.00	0
	G	48	1	2.08	1	100,936.00	920
	К	2	0	0.00	0	677.00	0
	Total:	68	1	1.47	1	158,544.00	920
Hardin	AG	1	0	0.00	0	2,546.00	0
	D	17	2	11.76	2	74,099.00	8,376
	G	39	0	0.00	0	104,796.00	0
	K	3	0	0.00	0	3,346.00	0
	Total:	60	2	3.33	2	184,787.00	8,376
Hawkins	D	14	1	7.14	1	30,342.00	540
	G	41	1	2.44	1	142,236.00	3,062

PULL DATE ran	PULL DATE ranges from 7/1/2004 TO 6/30/2005 Today: 01/20/2006									
County	Prod Code	Total Samples	Samples in Violation	%	Test Violation Total	Total Volume (Gals)	Total in Violation			
	K	8	1	12.50	1	8,105.00	1,201			
	Total:	63	3	4.76	3	180,683.00	4,803			
Haywood	D	8	0	0.00	0	38,463.00	0			
	G	21	2	9.52	2	81,318.00	146			
	K	2	0	0.00	0	3,158.00	0			
	Total:	31	2	6.45	2	122,939.00	146			
Henderson										
	AG	1	0	0.00	0	3,687.00	0			
	D	12	0	0.00	0	56,958.00	0			
	G	31	1	3.23	1	100,523.00	650			
	JF	1	0	0.00	0	5,642.00	0			
	К	3	0	0.00	0	5,518.00	0			
	Total:	48	1	2.08	1	172,328.00	650			
Henry	AG	1	0	0.00	0	0.00	0			
	D	14	0	0.00	0	44,321.00	0			
	G	44	0	0.00	0	108,764.00	0			
	JF	1	0	0.00	0	0.00	0			
	Κ	5	1	20.00	1	7,714.00	764			
	Total:	65	1	1.54	1	160,799.00	764			
Hickman	AG	1	0	0.00	0	1,865.00	0			
	D	10	0	0.00	0	36,152.00	0			

PULL DATE ranges from 7/1/2004 TO 6/30/2005

County	Prod Code	Total Samples	Samples in Violation	%	Test Violation Total	Total Volume (Gals)	Total in Violation
	G	29	1	3.45	1	122,675.00	328
	κ	5	0	0.00	0	2,253.00	0
	Total:	45	1	2.22	1	162,945.00	328
Houston	D	3	0	0.00	0	6,056.00	0
	G	10	1	10.00	1	20,012.00	3,759
	К	4	1	25.00	1	1,625.00	179
	Total:	17	2	11.76	2	27,693.00	3,938
Humphreys	D	13	0	0.00	0	36,155.25	0
	G	27	0	0.00	0	88,768.00	0
	К	2	0	0.00	0	1,048.00	0
	Total:	42	0	0.00	0	125,971.25	0
Jackson	D	4	0	0.00	0	1,231.00	0
	G	21	0	0.00	0	35,912.00	0
	К	1	0	0.00	0	509.00	0
	Total:	26	0	0.00	0	37,652.00	0
Jefferson	D	15	0	0.00	0	160,726.00	0
	G	37	0	0.00	0	175,141.00	0
	κ	4	0	0.00	0	2,596.00	0
	Total:	56	0	0.00	0	338,463.00	0
Johnson	D	4	1	25.00	1	4,174.00	505

Today: 01/20/2006

PULL DATE ran	ges from 7/1/2004	TO 6/30/2005				Toda	y: 01/20/2006
County	Prod Code	Total Samples	Samples in Violation	%	Test Violation Total	Total Volume (Gals)	Total in Violation
	G	17	0	0.00	0	27,278.00	0
	K	4	0	0.00	0	6,392.00	0
	Total:	25	1	4.00	1	37,844.00	505
Knox							
	D	137	4	2.92	4	13,642,097.00	7,038
	G	299	4	1.34	5	38,776,192.00	11,926
	K	45	0	0.00	0	1,515,857.00	0
	Total:	481	8	1.66	9	53,934,146.00	18,964
Lake							
	D	3	1	33.33	1	7,186.00	769
	G	6	1	16.67	1	16,569.00	707
	K	1	0	0.00	0	445.00	0
	Total:	10	2	20.00	2	24,200.00	1,476
Lauderdale							
	D	8	0	0.00	0	16,597.00	0
	G	33	2	6.06	4	70,776.00	2,854
	K	1	0	0.00	0	916.00	0
	Total:	42	2	4.76	4	88,289.00	2,854
Lawrence							
	AG	1	0	0.00	0	2,852.00	0
	D	20	3	15.00	3	48,304.00	4,675
	G	57	0	0.00	0	196,601.70	0
	JF	1	0	0.00	0	2,600.00	0
	K	6	1	16.67	1	3,098.00	306

County	Prod Code	Total Samples	Samples in Violation	%	Test Violation Total	Total Volume (Gals)	Total in Violation
	Total:	85	4	4.71	4	253,455.70	4,981
Lewis	D	5	0	0.00	0	11,277.00	C
	G	11	0	0.00	0	37,225.00	(
	K	2	0	0.00	0	1,584.00	(
	Total:	18	0	0.00	0	50,086.00	C
Lincoln	AG	1	0	0.00	0	4,152.00	C
	D	20	1	5.00	1	57,868.00	229
	G	48	2	4.17	2	124,495.60	2,974
	JF	1	0	0.00	0	35,715.00	C
	К	8	2	25.00	2	5,037.00	349
	Total:	78	5	6.41	5	227,267.60	3,552
Loudon	D	18	3	16.67	3	45,468.00	5,000
	G	47	0	0.00	0	132,401.00	C
	К	9	1	11.11	1	14,738.00	1,470
	LPG	1	0	0.00		21,600.00	C
	Total:	75	4	5.33	4	214,207.00	6,470
McMinn	AG	1	0	0.00	0	4,300.00	C
	D	18	0	0.00	0	64,562.00	C
	G	56	1	1.79	1	217,977.00	4,276
	_		_				_

0.00

JF

8,400.00

PULL DATE ranges from 7/1/2004 TO 6/30/2005

County	Prod Code	Total Samples	Samples in Violation	%	Test Violation Total	Total Volume (Gals)	Total in Violation
	K	11	4	36.36	4	7,709.00	3,815
	Total:	87	5	5.75	5	302,948.00	8,091
McNairy	AG	1	0	0.00	0	1,951.00	0
	D	11	0	0.00	0	37,859.00	0
	G	27	0	0.00	0	65,583.00	0
	JF	1	0	0.00	0	2,000.00	0
	Total:	40	0	0.00	0	107,393.00	0
Macon	D	10	0	0.00	0	18,126.00	0
	G	19	0	0.00	0	51,412.00	0
	К	3	0	0.00	0	4,605.00	0
	Total:	32	0	0.00	0	74,143.00	0
Madison	AG	1	0	0.00	0	9,271.00	0
	D	28	3	10.71	3	163,075.71	4,578
	G	92	2	2.17	2	317,019.00	8,492
	JF	1	0	0.00	0	1,250.00	0
	К	9	0	0.00	0	9,940.00	0
	Total:	131	5	3.82	5	500,555.71	13,070
Marion	AG	1	0	0.00	0	2,387.00	0
	D	10	0	0.00	0	43,588.00	0
	G	38	0	0.00	0	116,570.00	0

Today: 01/20/2006

PULL DATE ranges from 7/1/2004 TO 6/30/2005

County	Prod Code	Total Samples	Samples in Violation	%	Test Violation Total	Total Volume (Gals)	Total in Violation
	JF	1	0	0.00	0	3,926.00	0
	К	15	2	13.33	2	10,441.00	1,847
	Total:	65	2	3.08	2	176,912.00	1,847
Marshall	AG	1	0	0.00	0	1,496.00	0
	D	22	1	4.55	1	52,415.00	381
	G	36	0	0.00	0	98,323.00	0
	JF	1	0	0.00	0	7,522.00	0
	К	5	0	0.00	0	4,019.00	0
	Total:	65	1	1.54	1	163,775.00	381
Maury	AG	1	0	0.00	0	2,300.00	0
	D	27	1	3.70	1	102,622.20	1,872
	G	73	1	1.37	1	233,104.75	656
	JF	1	0	0.00	0	2,500.00	0
	К	12	0	0.00	0	11,054.00	0
	LPG	1	0	0.00	0	85.00	0
	Total:	115	2	1.74	2	351,665.95	2,528
Meigs	D	3	0	0.00	0	5,300.00	0
	G	14	0	0.00	0	35,664.00	0
	К	4	0	0.00	0	4,005.00	0
	Total:	21	0	0.00	0	44,969.00	0

Today: 01/20/2006

Today:	01/20/2006	ì

County	Prod Code	Total Samples	Samples in Violation	%	Test Violation Total	Total Volume (Gals)	Total in Violation
Monroe							
	AG	1	0	0.00	0	2,694.00	0
	D	17	0	0.00	0	47,939.00	0
	G	50	1	2.00	1	159,633.00	1,800
	Κ	14	3	21.43	3	15,580.00	4,143
	Total:	82	4	4.88	4	225,846.00	5,943
Montgomery	_	_					
	D	47	3	6.38	3	157,616.00	4,853
	FO	1	0	0.00	0	1,712.00	0
	G	97	0	0.00	0	335,804.00	0
	Κ	20	4	20.00	4	9,941.00	776
	Total:	165	7	4.24	7	505,073.00	5,629
Moore							
	D	4	0	0.00	0	13,247.00	0
	G	6	0	0.00	0	17,812.00	0
	K	1	0	0.00	0	371.00	0
	Total:	11	0	0.00	0	31,430.00	0
Morgan							
	D	2	0	0.00	0	2,414.00	0
	G	26	0	0.00	0	46,489.00	0
	K	4	0	0.00	0	2,179.00	0
	Total:	32	0	0.00	0	51,082.00	0
Obion	AG	1	0	0.00	0	7,062.00	0
	D	10	1	10.00	1	33,998.00	374

County	Prod	Total	Samples	%	Test	Total	Total
County	Code	Samples	in Violation	70	Violation Total	Volume (Gals)	in Violation
	G	28	1	3.57	2	90,361.00	4,890
	JF	1	0	0.00	0	3,349.00	0
	К	7	0	0.00	0	2,798.00	0
	Total:	47	2	4.26	3	137,568.00	5,264
Overton							
	D	16	1	6.25	1	45,198.00	164
	G	48	1	2.08	1	100,825.00	1,687
	К	4	0	0.00	0	3,335.00	0
	Total:	68	2	2.94	2	149,358.00	1,851
Perry							
	D	6	0	0.00	0	11,608.63	0
	G	14	0	0.00	0	19,541.64	0
	К	1	0	0.00	0	1,005.00	0
	Total:	21	0	0.00	0	32,155.27	0
Pickett							
	D	5	0	0.00	0	11,583.00	0
	G	14	0	0.00	0	25,600.00	0
	К	2	0	0.00	0	718.00	0
	Total:	21	0	0.00	0	37,901.00	0
Polk							
	D	13	0	0.00	0	36,287.00	0
	G	20	0	0.00	0	56,075.00	0
	К	2	1	50.00	1	955.00	344
	Total:	35	1	2.86	1	93,317.00	344

PULL DATE ran	ges from 7/1/2004	TO 6/30/2005				Toda	y: 01/20/2006
County	Prod Code	Total Samples	Samples in Violation	%	Test Violation Total	Total Volume (Gals)	Total in Violation
Putnam							
	D	33	0	0.00	0	133,543.00	0
	G	73	0	0.00	0	206,256.00	0
	K	18	4	22.22	4	13,656.00	2,973
	LPG	1	0	0.00		25,979.00	0
	Total:	125	4	3.20	4	379,434.00	2,973
Rhea							
	AG	1	0	0.00	0	3,936.00	0
	D	15	0	0.00	0	45,829.00	0
	G	42	3	7.14	3	102,391.00	2,176
	JF	1	0	0.00	0	5,228.00	0
	K	4	0	0.00	0	4,142.00	0
	Total:	63	3	4.76	3	161,526.00	2,176
Roane							
	D	21	0	0.00	0	52,202.00	0
	G	57	4	7.02	4	169,026.00	3,798
	K	17	0	0.00	0	19,411.00	0
	Total:	95	4	4.21	4	240,639.00	3,798
Robertson							
	AG	1	0	0.00	0	8,198.00	0
	D	31	1	3.23	1	124,071.00	688
	G	59	2	3.39	2	185,419.00	2,371
	JF	1	0	0.00	0	5,181.00	0

12.00

Κ

25

1,172

13,165.00

PULL DATE ranges from 7/1/2004 TO 6/30/2005

County	Prod Code	Total Samples	Samples in Violation	%	Test Violation Total	Total Volume (Gals)	Total in Violation
	Total:	117	6	5.13	6	336,034.00	4,231
Rutherford	AG	3	0	0.00	0	17,967.60	0
	D	39	4	10.26	4	259,342.00	3,571
	G	129	2	1.55	2	505,406.00	1,116
	JF	3	0	0.00	0	34,797.50	0
	К	34	1	2.94	1	31,648.00	428
	Total:	208	7	3.37	7	849,161.10	5,115
Scott	AG	1	0	0.00	0	4,267.00	0
	D	10	1	10.00	1	32,867.00	1,082
	G	27	0	0.00	0	80,149.00	0
	JF	1	0	0.00	0	10,512.00	0
	К	7	1	14.29	1	4,608.00	361
	Total:	46	2	4.35	2	132,403.00	1,443
Sequatchie							
	D	10	1	10.00	1	33,752.00	1,282
	G	21	0	0.00	0	57,974.00	0
	К	3	0	0.00	0	2,557.00	0
	Total:	34	1	2.94	1	94,283.00	1,282
Sevier							
	D	37	0	0.00	0	103,271.00	0
	G	110	0	0.00	0	433,856.00	0
	К	5	0	0.00	0	4,889.00	0

Today: 01/20/2006

County	Prod Code	Total Samples	Samples in Violation	%	Test Violation Total	Total Volume (Gals)	Total in Violation
	Total:	152	0	0.00	0	542,016.00	0
Shelby	AG	12	0	0.00	0	3,400,699.00	0
	D	88	4	4.55	4	16,762,556.50	295,136
	G	456	8	1.75	12	48,476,563.80	16,306
	JF	13	0	0.00	0	6,109,279.00	0
	К	5	0	0.00	0	14,415.00	0
	Total:	574	12	2.09	16	74,763,513.30	311,442
Smith	D	15	0	0.00	0	41,304.00	C
	G	24	0	0.00	0	69,962.00	C
	К	2	0	0.00	0	444.00	C
	Total:	41	0	0.00	0	111,710.00	a
Stewart	D	11	1	9.09	1	8,842.00	250
	G	23	2	8.70	2	37,279.00	3,322
	К	5	0	0.00	0	2,068.00	C
	Total:	39	3	7.69	3	48,189.00	3,572
Sullivan	D	29	1	3.45	1	90,319.00	1,872
	G	105	2	1.90	2	348,225.00	854
	К	22	2	9.09	2	16,259.00	1,052
	LPG	1	0	0.00		13,000.00	C
					_		

5

3.18

157

Total:

3,778

467,803.00

5

Today:	01/20/2006	

County	Prod Code	Total Samples	Samples in Violation	%	Test Violation Total	Total Volume (Gals)	Total in Violation
Sumner							
	AG	2	0	0.00	0	9,192.00	0
	D	36	1	2.78	1	88,756.00	1,784
	G	100	0	0.00	0	267,709.00	0
	JF	2	0	0.00	0	9,124.00	0
	К	23	2	8.70	2	16,558.00	1,795
	Total:	163	3	1.84	3	391,339.00	3,579
Tipton	AG	1	0	0.00	0	6,000.00	0
	D	11	0	0.00	0	38,268.00	0
	G	37	0	0.00	0	108,619.00	0
	JF	1	0	0.00	0	2,500.00	0
	К	4	0	0.00	0	4,308.00	0
	Total:	54	0	0.00	0	159,695.00	0
Trousdale	D	3	0	0.00	0	13,722.00	0
	G	6	0	0.00	0	24,345.00	0
	Total:	9	0	0.00	0	38,067.00	0
Unicoi	D	7	1	14.29	1	12,587.00	199
	G	16	0	0.00	0	43,354.00	0
	К	4	0	0.00	0	1,613.00	0
	Total:	27	1	3.70	1	57,554.00	199
Union	D	8	0	0.00	0	11,788.00	0

Total:

PULL DATE ranges from 7/1/2004 TO 6/30/2005  Today:							
County	Prod Code	Total Samples	Samples in Violation	%	Test Violation Total	Total Volume (Gals)	Total in Violation
	G	24	1	4.17	1	56,716.00	200
	К	5	0	0.00	0	3,661.00	0
	Total:	37	1	2.70	1	72,165.00	200
Van Buren							
	D	4	0	0.00	0	10,199.00	0
	G	9	0	0.00	0	18,490.00	0
	К	2	1	50.00	1	853.00	505
	Total:	15	1	6.67	1	29,542.00	505
Warren							
	AG	1	0	0.00	0	1,979.00	0
	D	19	3	15.79	3	84,097.00	5,541
	G	56	3	5.36	3	185,169.00	3,434
	К	13	1	7.69	1	9,539.00	888
	Total:	89	7	7.87	7	280,784.00	9,863
Washington							
	D	40	1	2.50	1	175,749.00	2,893
	G	94	2	2.13	2	354,539.00	9,226
	К	23	3	13.04	3	79,010.00	1,635
	Total:	157	6	3.82	6	609,298.00	13,754
Wayne							
	D	10	1	10.00	1	20,687.00	357
	G	28	0	0.00	0	55,367.60	0
	К	2	0	0.00	0	504.00	0
		40		0.50			

1

40

2.50

357

76,558.60

Today: 01/20/2006	
-------------------	--

County	Prod Code	Total Samples	Samples in Violation	%	Test Violation Total	Total Volume (Gals)	Total in Violation
Weakley							
	D	24	2	8.33	2	56,301.00	724
	G	32	0	0.00	0	127,848.00	0
	K	1	0	0.00	0	145.00	0
	Total:	57	2	3.51	2	184,294.00	724
White							
	AG	2	0	0.00	0	12,230.00	0
	D	20	3	15.00	3	53,364.00	1,580
	G	33	1	3.03	1	98,351.00	1,045
	JF	2	0	0.00	0	8,420.00	0
	к	6	1	16.67	1	3,539.00	725
	Total:	63	5	7.94	5	175,904.00	3,350
Williamson							
	D	32	0	0.00	0	125,234.00	0
	G	84	2	2.38	2	337,227.60	9,273
	K	28	2	7.14	2	21,432.00	356
	Total:	144	4	2.78	4	483,893.60	9,629
Wilson							
	AG	1	0	0.00	0	4,234.00	0
	D	29	2	6.90	2	169,272.00	400
	G	73	2	2.74	4	243,699.00	5,735
	JF	1	0	0.00	0	8,139.00	0
	к	14	2	14.29	2	9,086.00	2,070
	Total:	118	6	5.08	8	434,430.00	8,205

### Kerosene and Motor Fuel Enforcement Summary July 1, 2004 – June 30, 2005

#### **Civil Penalties:**

Total Penalties Issued: 153

Amount Issued: \$82,605

Total Collections: \$86,280

#### **Product Stop Sales:**

Total Stop-Sales: 254

Total Gallons Stop-Sold: 1,638,960

#### **Administrative Hearings**

There were no administrative hearings held in FY '05; all cases were settled without a

formal legal hearing.

#### RUN DATE/TIME 09/16/05 06:32 REPORT # 971 KEROSENE & MOTOR FUEL INSPECTION SUMMARY

ETWM15 VA 1 600000 CLIENT 25 - TENNESSEE DEPT OF AGRICULTURE REGION 1 - WEST TENNESSEE FROM 07/01/04 - THRU 06/30/05

		FRO	OM 07/01/04	- THRU	06/30	/05	
COUNTY: 3 - BENTON TOTAL ESTABLISHMENTS:	25	TYPE TEST	NO. PERFORMED	NO. FAIL	% FAIL	LABEL VERIFICATIONS	FILL ID VERIFICATIONS
INSPECTED:	25	=======	=======	====	====	===========	=======================================
VIOLATION NOTICES: STOP SALES:	1 0	ALCOHOL VISUAL WATER	0 70 66	0 0 0	0.0 0.0 0.0	NO. PERFORMED: 285 NO. VIOLATIONS: 0	NO. PERFORMED: 70 NO. VIOLATIONS: 1
COUNTY: 9 - CARROL	Ь						
TOTAL ESTABLISHMENTS:	35 35	TYPE TEST	NO. PERFORMED	NO. FAIL	% FAIL ====	LABEL VERIFICATIONS	FILL ID VERIFICATIONS
VIOLATION NOTICES: STOP SALES:	14	ALCOHOL VISUAL WATER	0 102 98	0 0 0	0.0 0.0 0.0	NO. PERFORMED: 359 NO. VIOLATIONS: 0	NO. PERFORMED: 102 NO. VIOLATIONS: 14
COUNTY: 12 - CHESTE	R						
TOTAL ESTABLISHMENTS:	17 17	TYPE TEST	NO. PERFORMED	NO. FAIL	% FAIL ====	LABEL VERIFICATIONS	FILL ID VERIFICATIONS
VIOLATION NOTICES: STOP SALES:	9	ALCOHOL VISUAL WATER	0 53 51	0 0 0	0.0 0.0 0.0	NO. PERFORMED: 225 NO. VIOLATIONS: 0	NO. PERFORMED: 53 NO. VIOLATIONS: 9
COUNTY: 17 - CROCKE	ГТ						
TOTAL ESTABLISHMENTS: INSPECTED: VIOLATION NOTICES: STOP SALES:	19 19 0	TYPE TEST ======= ALCOHOL VISUAL WATER	NO. PERFORMED ======= 0 57 46	NO. FAIL ==== 0 0	% FAIL ==== 0.0 0.0 0.0	LABEL VERIFICATIONS NO. PERFORMED: 175 NO. VIOLATIONS: 0	FILL ID VERIFICATIONS NO. PERFORMED: 57 NO. VIOLATIONS: 0
COUNTY: 20 - DECATU							
TOTAL ESTABLISHMENTS: INSPECTED: VIOLATION NOTICES:	21 21 3	TYPE TEST ====== ALCOHOL VISUAL	NO. PERFORMED ====== 0 65	NO. FAIL ==== 0 0	% FAIL ==== 0.0 0.0	LABEL VERIFICATIONS ====================================	FILL ID VERIFICATIONS ====================================
STOP SALES:	0	WATER	57	0	0.0		

COUNTY: 23 - DYER

TOTAL ESTABLISHMENTS: INSPECTED:  VIOLATION NOTICES: 11 STOP SALES: 0	46 TYPE TEST 46 ======= ALCOHOL VISUAL WATER	NO. PERFORMED ======= 0 146 139	NO. FAIL ==== 0 0	% FAIL ==== 0.0 0.0 0.0	LABEL VERIFICATIONS NO. PERFORMED: 650 NO. VIOLATIONS: 0	FILL ID VERIFICATIONS NO. PERFORMED: 146 NO. VIOLATIONS: 11
COUNTY: 24 - FAYETTE  TOTAL ESTABLISHMENTS:	32 TYPE TEST 32 ======= ALCOHOL VISUAL WATER	NO. PERFORMED ====== 0 98 96	NO. FAIL ==== 0 0	% FAIL ==== 0.0 0.0 0.0	LABEL VERIFICATIONS ====================================	FILL ID VERIFICATIONS ====================================
COUNTY: 27 - GIBSON  TOTAL ESTABLISHMENTS:     INSPECTED:  VIOLATION NOTICES: 12     STOP SALES: 0	45 TYPE TEST 45 ======= ALCOHOL VISUAL WATER	NO. PERFORMED ======= 0 151 144	NO. FAIL ==== 0 0 0	% FAIL ==== 0.0 0.0 0.0	LABEL VERIFICATIONS ====================================	FILL ID VERIFICATIONS ====================================
COUNTY: 35 - HARDEMAN  TOTAL ESTABLISHMENTS:	43 TYPE TEST 42 ======= ALCOHOL VISUAL WATER	NO. PERFORMED ====== 0 136 131	NO. FAIL ==== 0 0	% FAIL ==== 0.0 0.0 0.0	LABEL VERIFICATIONS ====================================	FILL ID VERIFICATIONS NO. PERFORMED: 136 NO. VIOLATIONS: 17
COUNTY: 36 - HARDIN  TOTAL ESTABLISHMENTS:	39 TYPE TEST 39 ======= ALCOHOL VISUAL WATER	NO. PERFORMED ======= 0 122 118	NO. FAIL ==== 0 0	% FAIL ==== 0.0 0.0 0.0	LABEL VERIFICATIONS ====================================	FILL ID VERIFICATIONS ====================================
COUNTY: 38 - HAYWOOD  TOTAL ESTABLISHMENTS:     INSPECTED:  VIOLATION NOTICES: 15     STOP SALES: 0	21 TYPE TEST 20 ======= ALCOHOL VISUAL WATER	NO. PERFORMED ======= 0 64 61	NO. FAIL ==== 0 0 0	% FAIL ==== 0.0 0.0 0.0	LABEL VERIFICATIONS ====================================	FILL ID VERIFICATIONS

			NO.	NO.	%		
TOTAL ESTABLISHMENTS:		TYPE TEST	PERFORMED	FAIL	FAIL	LABEL VERIFICATIONS	FILL ID VERIFICATION
INSPECTED:	32	=======	=======	====	====		
		ALCOHOL	0	0	0.0	NO. PERFORMED: 550	NO. PERFORMED: 11
VIOLATION NOTICES:	4	VISUAL	113	0	0.0	NO. VIOLATIONS: 4	NO. VIOLATIONS:
STOP SALES:	0	WATER	104	0	0.0		
COUNTY: 40 - HENRY							
			NO.	NO.	%		
TOTAL ESTABLISHMENTS:	40	TYPE TEST	PERFORMED	FAIL	FAIL	LABEL VERIFICATIONS	FILL ID VERIFICATION
INSPECTED:	40	=======	=======	====	====	============	=======================================
		ALCOHOL	0	0	0.0	NO. PERFORMED: 417	NO. PERFORMED: 11
VIOLATION NOTICES:	0	VISUAL	118	0	0.0	NO. VIOLATIONS: 0	NO. VIOLATIONS:
STOP SALES:	0	WATER	112	0	0.0		
COUNTY: 48 - LAKE							
			NO.	NO.	%		
TOTAL ESTABLISHMENTS:	6	TYPE TEST	PERFORMED	FAIL	FAIL	LABEL VERIFICATIONS	FILL ID VERIFICATION
INSPECTED:	6	=======	=======	====	====	==============	=======================================
		ALCOHOL	0	0	0.0	NO. PERFORMED: 90	NO. PERFORMED: 2
VIOLATION NOTICES:	0	VISUAL	23	0	0.0	NO. VIOLATIONS: 0	NO. VIOLATIONS:
STOP SALES:	0	WATER	22	0	0.0		
COUNTY: 49 - LAUDER	DALE						
			NO.	NO.	%		
	29	TYPE TEST	PERFORMED	FAIL	FAIL	LABEL VERIFICATIONS	FILL ID VERIFICATION
TOTAL ESTABLISHMENTS:	29	=======	=======	====	====	=======================================	=======================================
TOTAL ESTABLISHMENTS: INSPECTED:	22						
	20	ALCOHOL	0	0	0.0	NO. PERFORMED: 377	NO. PERFORMED: 8
	20	ALCOHOL VISUAL	0 87	0 0	0.0	NO. PERFORMED: 377 NO. VIOLATIONS: 2	
INSPECTED:			-	-			
INSPECTED: VIOLATION NOTICES:	20	VISUAL	87	0	0.0		
INSPECTED: VIOLATION NOTICES: STOP SALES:	20	VISUAL	87	0	0.0		
INSPECTED: VIOLATION NOTICES: STOP SALES:	20 0	VISUAL	87 81	0	0.0		NO. VIOLATIONS: 1
INSPECTED:  VIOLATION NOTICES:     STOP SALES:  COUNTY: 55 - MCNAIR	20 0	VISUAL WATER	87 81 NO.	0 1 NO.	0.0 1.2	NO. VIOLATIONS: 2	NO. VIOLATIONS: 1
INSPECTED:  VIOLATION NOTICES:     STOP SALES:  COUNTY: 55 - MCNAIR  TOTAL ESTABLISHMENTS:	20 0 .Y	VISUAL WATER  TYPE TEST	87 81 NO. PERFORMED	0 1 NO. FAIL	0.0 1.2 % FAIL	NO. VIOLATIONS: 2	NO. VIOLATIONS: 1  FILL ID VERIFICATION
INSPECTED:  VIOLATION NOTICES:     STOP SALES:  COUNTY: 55 - MCNAIR  TOTAL ESTABLISHMENTS:	20 0 .Y	VISUAL WATER  TYPE TEST	87 81 NO. PERFORMED	0 1 NO. FAIL	0.0 1.2 % FAIL ====	NO. VIOLATIONS: 2  LABEL VERIFICATIONS ====================================	NO. VIOLATIONS: 1

COUNTY: 57 - MADISON					
TOTAL ESTABLISHMENTS: 88 INSPECTED: 87		NO. NO. RFORMED FAIL	% FAIL ====	LABEL VERIFICATIONS	FILL ID VERIFICATIONS
VIOLATION NOTICES: 12 STOP SALES: 1	ALCOHOL VISUAL WATER	0 0 312 1 288 0	0.0 0.3 0.0	NO. PERFORMED: 1948 NO. VIOLATIONS: 6	NO. PERFORMED: 312 NO. VIOLATIONS: 6
COUNTY: 66 - OBION					
TOTAL ESTABLISHMENTS: 29 INSPECTED: 29 VIOLATION NOTICES: 16		NO. NO. GRFORMED FAIL  O 0  106  0	% FAIL ==== 0.0 0.0	LABEL VERIFICATIONS  NO. PERFORMED: 484 NO. VIOLATIONS: 1	FILL ID VERIFICATIONS ====================================
STOP SALES: 0	WATER	99 0	0.0	NO. VIOLATIONS:	NO. VIOLATIONS: 15
COUNTY: 79 - SHELBY  TOTAL ESTABLISHMENTS: 400 INSPECTED: 390		NO. NO.	% FAIL ====	LABEL VERIFICATIONS	FILL ID VERIFICATIONS
VIOLATION NOTICES: 232 STOP SALES: 0	ALCOHOL VISUAL	0 0 1195 0 1183 7	0.0 0.0 0.6	NO. PERFORMED: 10171 NO. VIOLATIONS: 16	NO. PERFORMED: 1195 NO. VIOLATIONS: 209
COUNTY: 84 - TIPTON					
TOTAL ESTABLISHMENTS: 37 INSPECTED: 37		NO. NO.	% FAIL ====	LABEL VERIFICATIONS	FILL ID VERIFICATIONS
VIOLATION NOTICES: 14 STOP SALES: 0	ALCOHOL VISUAL WATER	0 0 133 0 115 1	0.0 0.0 0.9	NO. PERFORMED: 728 NO. VIOLATIONS: 0	NO. PERFORMED: 133 NO. VIOLATIONS: 13
COUNTY: 92 - WEAKLEY					
TOTAL ESTABLISHMENTS: 29 INSPECTED: 29		NO. NO. ERFORMED FAIL	% FAIL ====	LABEL VERIFICATIONS	FILL ID VERIFICATIONS
VIOLATION NOTICES: 18 STOP SALES: 1	ALCOHOL VISUAL WATER	0 0 86 0 82 1	0.0 0.0 1.2	NO. PERFORMED: 387 NO. VIOLATIONS: 16	NO. PERFORMED: 86 NO. VIOLATIONS: 2

## CLIENT 25 - TENNESSEE DEPT OF AGRICULTURE REGION 1 - WEST TENNESSEE FROM 07/01/04 - THRU 06/30/05

			NO.	NO.	용		
TOTAL ESTABLISHMENTS	1062	TYPE TEST	PERFORMED	FAIL	FAIL	LABEL VERIFICATIONS	FILL ID VERIFICATIONS
INSPECTED:	1047	=======	=======	====	====	============	=======================================
		ALCOHOL	0	0	0.0	NO. PERFORMED: 19835	NO. PERFORMED: 3323
VIOLATION NOTICES:	456	VISUAL	3323	1	0.0	NO. VIOLATIONS: 58	NO. VIOLATIONS: 389
STOP SALES:	2	WATER	3175	10	0.3		

# KEROSENE & MOTOR FUEL INSPECTION SUMMARY CLIENT 25 - TENNESSEE DEPT OF AGRICULTURE REGION 2 - MIDDLE TENNESSEE FROM 07/01/04 - THRU 06/30/05

COUNTY: 2 - BEDFORI	)			170	0		
TOTAL ESTABLISHMENTS:	45 45	TYPE TEST	NO. PERFORMED	NO. FAIL	% FAIL ====	LABEL VERIFICATIONS	FILL ID VERIFICATIONS
VIOLATION NOTICES: STOP SALES:	9	ALCOHOL VISUAL WATER	0 181 171	0 0 1	0.0 0.0 0.6	NO. PERFORMED: 700 NO. VIOLATIONS: 1	NO. PERFORMED: 181 NO. VIOLATIONS: 8
COUNTY: 8 - CANNON							
TOTAL ESTABLISHMENTS: INSPECTED:	14 14	TYPE TEST	NO. PERFORMED	NO. FAIL	% FAIL ====	LABEL VERIFICATIONS	FILL ID VERIFICATIONS
VIOLATION NOTICES: STOP SALES:	2	ALCOHOL VISUAL WATER	0 49 48	0 0 0	0.0 0.0 0.0	NO. PERFORMED: 171 NO. VIOLATIONS: 1	NO. PERFORMED: 49 NO. VIOLATIONS: 1
COUNTY: 11 - CHEATHA	ΔM						
TOTAL ESTABLISHMENTS:	33 32	TYPE TEST	NO. PERFORMED	NO. FAIL	% FAIL ====	LABEL VERIFICATIONS	FILL ID VERIFICATIONS
VIOLATION NOTICES: STOP SALES:	0	ALCOHOL VISUAL WATER	0 137 134	0 0 1	0.0 0.0 0.7	NO. PERFORMED: 447 NO. VIOLATIONS: 0	NO. PERFORMED: 137 NO. VIOLATIONS: 0

COUNTY: 16 - COFFEE

TOTAL ESTABLISHMENTS: INSPECTED:  VIOLATION NOTICES: STOP SALES:	58 56 20 5	TYPE TEST ======= ALCOHOL VISUAL WATER	NO. PERFORMED ======= 0 229 222	NO. FAIL ==== 0 0 5	% FAIL ==== 0.0 0.0 2.3	LABEL VERIFICATIONS NO. PERFORMED: 1137 NO. VIOLATIONS: 18	FILL ID VERIFICATIONS NO. PERFORMED: 229 NO. VIOLATIONS: 2
COUNTY: 19 - DAVIDSO  TOTAL ESTABLISHMENTS:     INSPECTED:  VIOLATION NOTICES: 1     STOP SALES:	N 332 326 44 14	TYPE TEST ===================================	NO. PERFORMED ====== 0 1301 1227	NO. FAIL ==== 0 0 21	% FAIL ==== 0.0 0.0 1.7	LABEL VERIFICATIONS ====================================	FILL ID VERIFICATIONS NO. PERFORMED: 1301 NO. VIOLATIONS: 93
COUNTY: 21 - DEKALB  TOTAL ESTABLISHMENTS:     INSPECTED:  VIOLATION NOTICES:     STOP SALES:	29 29 5 4	TYPE TEST ======= ALCOHOL VISUAL WATER	NO. PERFORMED ======= 0 95 92	NO. FAIL ==== 0 0 4	% FAIL ==== 0.0 0.0 4.3	LABEL VERIFICATIONS ====================================	FILL ID VERIFICATIONS  NO. PERFORMED: 95 NO. VIOLATIONS: 2
COUNTY: 22 - DICKSON  TOTAL ESTABLISHMENTS:	49	TYPE TEST	NO. PERFORMED	NO. FAIL	% FAIL ====	LABEL VERIFICATIONS	FILL ID VERIFICATIONS
INSPECTED:	49	=======	=======	====			
VIOLATION NOTICES: STOP SALES:	0 4	ALCOHOL VISUAL WATER	0 205 204	0 2 2	0.0 1.0 1.0	NO. PERFORMED: 902 NO. VIOLATIONS: 0	NO. PERFORMED: 205 NO. VIOLATIONS: 0
	4	VISUAL	205 204	2 2	0.0 1.0 1.0	NO. PERFORMED: 902	NO. PERFORMED: 205
STOP SALES:  COUNTY: 26 - FRANKLI  TOTAL ESTABLISHMENTS: INSPECTED:	4 N 49 47	VISUAL WATER TYPE TEST ====== ALCOHOL	205 204 NO. PERFORMED ======0	2 2 NO. FAIL ==== 0	0.0 1.0 1.0 % FAIL ==== 0.0	NO. PERFORMED: 902 NO. VIOLATIONS: 0  LABEL VERIFICATIONS ====================================	NO. PERFORMED: 205 NO. VIOLATIONS: 0  FILL ID VERIFICATIONS ====================================
STOP SALES:  COUNTY: 26 - FRANKLI  TOTAL ESTABLISHMENTS:	4 N 49	VISUAL WATER TYPE TEST	205 204 NO. PERFORMED	2 2 NO. FAIL ====	0.0 1.0 1.0 % FAIL ====	NO. PERFORMED: 902 NO. VIOLATIONS: 0  LABEL VERIFICATIONS	NO. PERFORMED: 205 NO. VIOLATIONS: 0  FILL ID VERIFICATIONS
STOP SALES:  COUNTY: 26 - FRANKLI  TOTAL ESTABLISHMENTS:     INSPECTED:  VIOLATION NOTICES:     STOP SALES:  COUNTY: 28 - GILES	49 47 0	VISUAL WATER TYPE TEST ======= ALCOHOL VISUAL WATER	205 204 NO. PERFORMED ======= 0 154 152	2 2 NO. FAIL ==== 0 0 1	0.0 1.0 1.0 % FAIL ==== 0.0 0.0 0.7	NO. PERFORMED: 902 NO. VIOLATIONS: 0  LABEL VERIFICATIONS ====================================	NO. PERFORMED: 205 NO. VIOLATIONS: 0  FILL ID VERIFICATIONS ====================================
STOP SALES:  COUNTY: 26 - FRANKLI  TOTAL ESTABLISHMENTS:     INSPECTED:  VIOLATION NOTICES:     STOP SALES:	4 NN 49 47	VISUAL WATER  TYPE TEST ====== ALCOHOL VISUAL	205 204 NO. PERFORMED ======= 0 154 152	2 2 NO. FAIL ==== 0 0	0.0 1.0 1.0 % FAIL ==== 0.0 0.0 0.7	NO. PERFORMED: 902 NO. VIOLATIONS: 0  LABEL VERIFICATIONS ====================================	NO. PERFORMED: 205 NO. VIOLATIONS: 0  FILL ID VERIFICATIONS ====================================

COUNTY: 31 - GRUNDY							
TOTAL ESTABLISHMENTS:	21 21	TYPE TEST	NO. PERFORMED	NO. FAIL	% FAIL ====	LABEL VERIFICATIONS	FILL ID VERIFICATIONS
VIOLATION NOTICES: STOP SALES:	0 2	ALCOHOL VISUAL WATER	0 79 77	0 0 2	0.0 0.0 2.6	NO. PERFORMED: 247 NO. VIOLATIONS: 0	NO. PERFORMED: 79 NO. VIOLATIONS: 0
COUNTY: 41 - HICKMA	N						
TOTAL ESTABLISHMENTS: INSPECTED:	26 24	TYPE TEST	NO. PERFORMED	NO. FAIL	% FAIL ====	LABEL VERIFICATIONS	FILL ID VERIFICATIONS
VIOLATION NOTICES: STOP SALES:	5 2	ALCOHOL VISUAL WATER	0 87 80	0 0 2	0.0 0.0 2.5	NO. PERFORMED: 270 NO. VIOLATIONS: 0	NO. PERFORMED: 87 NO. VIOLATIONS: 5
COUNTY: 42 - HOUSTO	N						
TOTAL ESTABLISHMENTS: INSPECTED:	9	TYPE TEST	NO. PERFORMED	NO. FAIL	% FAIL ====	LABEL VERIFICATIONS	FILL ID VERIFICATIONS
VIOLATION NOTICES: STOP SALES:	0	ALCOHOL VISUAL WATER	0 37 37	0 0 0	0.0 0.0 0.0	NO. PERFORMED: 97 NO. VIOLATIONS: 0	NO. PERFORMED: 37 NO. VIOLATIONS: 0
COUNTY: 43 - HUMPHR	EYS						
TOTAL ESTABLISHMENTS: INSPECTED:	24 24	TYPE TEST	NO. PERFORMED	NO. FAIL	% FAIL ====	LABEL VERIFICATIONS	FILL ID VERIFICATIONS
VIOLATION NOTICES: STOP SALES:	0 1	ALCOHOL VISUAL WATER	0 81 78	0 0 1	0.0 0.0 1.3	NO. PERFORMED: 405 NO. VIOLATIONS: 0	NO. PERFORMED: 81 NO. VIOLATIONS: 0
COUNTY: 50 - LAWREN	CE						
TOTAL ESTABLISHMENTS: INSPECTED:	55 55	TYPE TEST	NO. PERFORMED	NO. FAIL	% FAIL ====	LABEL VERIFICATIONS	FILL ID VERIFICATIONS
VIOLATION NOTICES: STOP SALES:	0 1	ALCOHOL VISUAL WATER	0 260 228	0 0 1	0.0 0.0 0.4	NO. PERFORMED: 800 NO. VIOLATIONS: 0	NO. PERFORMED: 260 NO. VIOLATIONS: 0
COUNTY: 51 - LEWIS							
TOTAL ESTABLISHMENTS:	10 10	TYPE TEST	NO. PERFORMED	NO. FAIL	% FAIL ====	LABEL VERIFICATIONS	FILL ID VERIFICATIONS
VIOLATION NOTICES: STOP SALES:	0	ALCOHOL VISUAL WATER	0 42 33	0 0 0	0.0 0.0 0.0	NO. PERFORMED: 127 NO. VIOLATIONS: 0	NO. PERFORMED: 42 NO. VIOLATIONS: 0

COUNTY: 52 - LINCOLN	Г		NO.	NO.	ૄ		
TOTAL ESTABLISHMENTS: INSPECTED:		13 TYPE TEST	PERFORMED	FAIL	FAIL	LABEL VERIFICATIONS	FILL ID VERIFICATIONS
VIOLATION NOTICES: STOP SALES:	1 0	ALCOHOL VISUAL WATER	0 147 144	0 0 0	0.0	NO. PERFORMED: 561 NO. VIOLATIONS: 0	NO. PERFORMED: 147 NO. VIOLATIONS: 1
COUNTY: 56 - MACON			MO		0		
TOTAL ESTABLISHMENTS: INSPECTED:	2	TYPE TEST  =======  ALCOHOL	NO. PERFORMED ====== 0	NO. FAIL ====	% FAIL ==== 0.0	LABEL VERIFICATIONS NO. PERFORMED: 231	FILL ID VERIFICATIONS ====================================
VIOLATION NOTICES: STOP SALES:	7 1	VISUAL WATER	88 81	0 1	0.0	NO. VIOLATIONS: 4	NO. VIOLATIONS: 3
COUNTY: 58 - MARION			NO.	NO.	%		
TOTAL ESTABLISHMENTS: INSPECTED:		39 TYPE TEST 37 =======	PERFORMED	FAIL	FAIL	LABEL VERIFICATIONS	FILL ID VERIFICATIONS
VIOLATION NOTICES: STOP SALES:	3	ALCOHOL VISUAL WATER	0 142 132	0 0 3	0.0 0.0 2.3	NO. PERFORMED: 654 NO. VIOLATIONS: 0	NO. PERFORMED: 142 NO. VIOLATIONS: 3
COUNTY: 59 - MARSHAL	ıL						
TOTAL ESTABLISHMENTS: INSPECTED:		35 TYPE TEST 35 ======	NO. PERFORMED	NO. FAIL	% FAIL ====	LABEL VERIFICATIONS	FILL ID VERIFICATIONS
VIOLATION NOTICES: STOP SALES:	3	ALCOHOL VISUAL WATER	0 133 121	0 0 0	0.0 0.0 0.0	NO. PERFORMED: 559 NO. VIOLATIONS: 0	NO. PERFORMED: 133 NO. VIOLATIONS: 3
COUNTY: 60 - MAURY							
TOTAL ESTABLISHMENTS: INSPECTED:		TYPE TEST  S9 =======  ALCOHOL	NO. PERFORMED ======= 0	NO. FAIL ====	% FAIL ==== 0.0	LABEL VERIFICATIONS NO. PERFORMED: 1293	FILL ID VERIFICATIONS NO. PERFORMED: 281
VIOLATION NOTICES: STOP SALES:	10 4	VISUAL WATER	281 248	0 4	0.0 1.6	NO. VIOLATIONS: 1	NO. VIOLATIONS: 9

COUNTY: 63 - MONTGON  TOTAL ESTABLISHMENTS:  INSPECTED:	93 93	TYPE TEST	NO. PERFORMED	NO. FAIL	% FAIL ====	LABEL VERIFICATIONS	FILL ID VERIFICATIONS
VIOLATION NOTICES: STOP SALES:	18 8	ALCOHOL VISUAL WATER	0 344 343	0 1 7	0.0 0.3 2.0	NO. PERFORMED: 2012 NO. VIOLATIONS: 6	NO. PERFORMED: 344 NO. VIOLATIONS: 12
COUNTY: 64 - MOORE  TOTAL ESTABLISHMENTS: INSPECTED:	5 5	TYPE TEST	NO. PERFORMED	NO. FAIL	% FAIL ====	LABEL VERIFICATIONS	FILL ID VERIFICATIONS
VIOLATION NOTICES: STOP SALES:	1	ALCOHOL VISUAL WATER	0 22 22	0 0 0	0.0 0.0 0.0	NO. PERFORMED: 59 NO. VIOLATIONS: 1	NO. PERFORMED: 22 NO. VIOLATIONS: 0
COUNTY: 68 - PERRY TOTAL ESTABLISHMENTS:	14	TYPE TEST	NO. PERFORMED	NO. FAIL	% FAIL	LABEL VERIFICATIONS	FILL ID VERIFICATIONS
INSPECTED:  VIOLATION NOTICES:  STOP SALES:	14 7 0	====== ALCOHOL VISUAL WATER	======= 0 49 40	0 0 0	0.0 0.0 0.0	NO. PERFORMED: 154 NO. VIOLATIONS: 0	NO. PERFORMED: 49 NO. VIOLATIONS: 7
COUNTY: 74 - ROBERTS  TOTAL ESTABLISHMENTS: INSPECTED:	59 59	TYPE TEST	NO. PERFORMED	NO. FAIL	% FAIL ====	LABEL VERIFICATIONS	FILL ID VERIFICATIONS
VIOLATION NOTICES: STOP SALES:	2 2	ALCOHOL VISUAL WATER	0 228 227	0 2 2	0.0 0.9 0.9	NO. PERFORMED: 989 NO. VIOLATIONS: 0	NO. PERFORMED: 228 NO. VIOLATIONS: 0
COUNTY: 75 - RUTHERE	FORD		NO	NO.	<b>ે</b>		
TOTAL ESTABLISHMENTS: INSPECTED:	123 122	TYPE TEST	NO. PERFORMED ======= 0	FAIL	FAIL ==== 0.0	LABEL VERIFICATIONS NO. PERFORMED: 2765	FILL ID VERIFICATIONS NO. PERFORMED: 463
VIOLATION NOTICES: STOP SALES:	10	VISUAL WATER	463 449	0	0.0	NO. VIOLATIONS: 1	NO. VIOLATIONS: 9

COUNTY: 80 - SMITH							
TOTAL ESTABLISHMENTS:	23 23	TYPE TEST	NO. PERFORMED	NO. FAIL	% FAIL ====	LABEL VERIFICATIONS	FILL ID VERIFICATIONS
VIOLATION NOTICES: STOP SALES:	3 0	ALCOHOL VISUAL WATER	0 85 79	0 0 0	0.0	NO. PERFORMED: 266 NO. VIOLATIONS: 1	NO. PERFORMED: 85 NO. VIOLATIONS: 2
COUNTY: 81 - STEWAR	Γ						
TOTAL ESTABLISHMENTS: INSPECTED: VIOLATION NOTICES: STOP SALES:	22 22 0 1	TYPE TEST ======= ALCOHOL VISUAL WATER	NO. PERFORMED 0 78 78	NO. FAIL ==== 0 0	% FAIL ==== 0.0 0.0 1.3	LABEL VERIFICATIONS NO. PERFORMED: 232 NO. VIOLATIONS: 0	FILL ID VERIFICATIONS ====================================
COUNTY: 83 - SUMNER							
TOTAL ESTABLISHMENTS: INSPECTED:	97 96	TYPE TEST	NO. PERFORMED	NO. FAIL	% FAIL ====	LABEL VERIFICATIONS	FILL ID VERIFICATIONS
VIOLATION NOTICES: STOP SALES:	11 7	ALCOHOL VISUAL WATER	0 368 360	0 0 7	0.0 0.0 1.9	NO. PERFORMED: 1746 NO. VIOLATIONS: 9	NO. PERFORMED: 368 NO. VIOLATIONS: 2
COUNTY: 85 - TROUSDA	ALE						
TOTAL ESTABLISHMENTS: INSPECTED: VIOLATION NOTICES: STOP SALES:	6 6 5 0	TYPE TEST ======= ALCOHOL VISUAL WATER	NO. PERFORMED ====== 0 21 21	NO. FAIL ==== 0 0 0	% FAIL ==== 0.0 0.0 0.0	LABEL VERIFICATIONS NO. PERFORMED: 102 NO. VIOLATIONS: 2	FILL ID VERIFICATIONS ====================================
COUNTY: 89 - WARREN							
TOTAL ESTABLISHMENTS: INSPECTED:	49 49	TYPE TEST ======= ALCOHOL	NO. PERFORMED ====== 0	NO. FAIL ==== 0	% FAIL ==== 0.0	LABEL VERIFICATIONS NO. PERFORMED: 684	FILL ID VERIFICATIONS ====================================
VIOLATION NOTICES: STOP SALES:	9 4	VISUAL WATER	188 182	0 4	0.0 2.2	NO. VIOLATIONS: 6	NO. VIOLATIONS: 3

COUNTY: 91 - WAYNE

TOTAL ESTABLISHMENTS: INSPECTED: VIOLATION NOTICES: STOP SALES:	28 28 0	TYPE TEST ======= ALCOHOL VISUAL WATER	NO. PERFORMED ======= 0 107 90	NO. FAIL ==== 0 0 0	% FAIL ==== 0.0 0.0 0.0	LABEL VERIFICATIONS ====================================	FILL ID VERIFICATIONS  NO. PERFORMED: 107 NO. VIOLATIONS: 0
COUNTY: 94 - WILLIAM	SON						
TOTAL ESTABLISHMENTS: INSPECTED: VIOLATION NOTICES: STOP SALES:	78 77 0 3	TYPE TEST ======= ALCOHOL VISUAL WATER	NO. PERFORMED ======= 0 317 314	NO. FAIL ==== 0 0 3	% FAIL ==== 0.0 0.0 1.0	LABEL VERIFICATIONS ====================================	FILL ID VERIFICATIONS  NO. PERFORMED: 317 NO. VIOLATIONS: 0
COUNTY: 95 - WILSON							
TOTAL ESTABLISHMENTS: INSPECTED: VIOLATION NOTICES: STOP SALES:	69 68 4 7	TYPE TEST ======= ALCOHOL VISUAL WATER	NO. PERFORMED ======= 0 256 239	NO. FAIL ==== 0 0 7	% FAIL ==== 0.0 0.0 2.9	LABEL VERIFICATIONS  NO. PERFORMED: 1491 NO. VIOLATIONS: 3	FILL ID VERIFICATIONS  NO. PERFORMED: 256  NO. VIOLATIONS: 1

## CLIENT 25 - TENNESSEE DEPT OF AGRICULTURE REGION 2 - MIDDLE TENNESSEE FROM 07/01/04 - THRU 06/30/05

			NO.	NO.	8		
TOTAL ESTABLISHMENTS	: 1667	TYPE TEST	PERFORMED	FAIL	FAIL	LABEL VERIFICATIONS	FILL ID VERIFICATIONS
INSPECTED:	1646	=======	=======	====	====	=======================================	=======================================
		ALCOHOL	0	0	0.0	NO. PERFORMED: 30939	NO. PERFORMED: 6420
VIOLATION NOTICES:	281	VISUAL	6420	5	0.1	NO. VIOLATIONS: 103	NO. VIOLATIONS: 169
STOP SALES:	84	WATER	6090	88	1.4		

#### KEROSENE & MOTOR FUEL INSPECTION SUMMARY

#### CLIENT 25 - TENNESSEE DEPT OF AGRICULTURE

REGION 3 - EAST TENNESSEE

FROM 07/01/04 - THRU 06/30/05

COUNTY: 1 - ANDERSON  TOTAL ESTABLISHMENTS: INSPECTED:	58 58	TYPE TEST	NO. PERFORMED =======0	NO. FAIL ==== 0	% FAIL ==== 0.0	LABEL VERIFICATIONS NO. PERFORMED: 1120	FILL ID VERIFICATIONS NO. PERFORMED: 199
VIOLATION NOTICES: STOP SALES:	6 0	VISUAL WATER	199 199	0 0	0.0	NO. VIOLATIONS: 6	NO. VIOLATIONS: 0
COUNTY: 4 - BLEDSOE			NO.	NO.	96		
TOTAL ESTABLISHMENTS: INSPECTED:	16 14	TYPE TEST	PERFORMED	FAIL	FAIL ==== 0.0	LABEL VERIFICATIONS  NO. PERFORMED: 90	FILL ID VERIFICATIONS NO. PERFORMED: 53
VIOLATION NOTICES: STOP SALES:	2	VISUAL WATER	53 53	0	0.0	NO. VIOLATIONS: 2	NO. VIOLATIONS: 0
COUNTY: 5 - BLOUNT			NO.	NO.	%		
TOTAL ESTABLISHMENTS: INSPECTED:	80 75	TYPE TEST	PERFORMED	FAIL	FAIL	LABEL VERIFICATIONS	FILL ID VERIFICATIONS
VIOLATION NOTICES: STOP SALES:	12	ALCOHOL VISUAL WATER	0 285 285	0 0 0	0.0 0.0 0.0	NO. PERFORMED: 1549 NO. VIOLATIONS: 0	NO. PERFORMED: 285 NO. VIOLATIONS: 12
COUNTY: 6 - BRADLEY	7		MO		0		
TOTAL ESTABLISHMENTS: INSPECTED:	69 69	TYPE TEST	NO. PERFORMED	NO. FAIL	% FAIL ====	LABEL VERIFICATIONS	FILL ID VERIFICATIONS
VIOLATION NOTICES:	6	ALCOHOL VISUAL	0 246	0 0	0.0	NO. PERFORMED: 1435 NO. VIOLATIONS: 6	NO. PERFORMED: 246 NO. VIOLATIONS: 0

0.0

246

STOP SALES:

0

WATER

COUNTY: 7 - CAMPBEI	ıL						
TOTAL ESTABLISHMENTS: INSPECTED:	40 40	TYPE TEST	NO. PERFORMED	NO. FAIL	% FAIL ====	LABEL VERIFICATIONS	FILL ID VERIFICATIONS
VIOLATION NOTICES: STOP SALES:	0	ALCOHOL VISUAL WATER	0 124 122	0 0 0	0.0 0.0 0.0	NO. PERFORMED: 701 NO. VIOLATIONS: 0	NO. PERFORMED: 124 NO. VIOLATIONS: 0
TOTAL ESTABLISHMENTS: INSPECTED:	46 46	TYPE TEST	NO. PERFORMED	NO. FAIL	% FAIL ====	LABEL VERIFICATIONS	FILL ID VERIFICATIONS
VIOLATION NOTICES: STOP SALES:	1	ALCOHOL VISUAL WATER	0 175 78	0 0 0	0.0 0.0 0.0	NO. PERFORMED: 713 NO. VIOLATIONS: 0	NO. PERFORMED: 175 NO. VIOLATIONS: 1
COUNTY: 13 - CLAIBOR	NE				•		
TOTAL ESTABLISHMENTS: INSPECTED:	33 33	TYPE TEST	NO. PERFORMED	NO. FAIL	% FAIL ====	LABEL VERIFICATIONS	FILL ID VERIFICATIONS
VIOLATION NOTICES: STOP SALES:	8	ALCOHOL VISUAL WATER	0 110 110	0 0 0	0.0	NO. PERFORMED: 408 NO. VIOLATIONS: 0	NO. PERFORMED: 110 NO. VIOLATIONS: 8
COUNTY: 14 - CLAY							
TOTAL ESTABLISHMENTS: INSPECTED:	20 19	TYPE TEST	NO. PERFORMED	NO. FAIL	% FAIL ====	LABEL VERIFICATIONS	FILL ID VERIFICATIONS
VIOLATION NOTICES: STOP SALES:	5	ALCOHOL VISUAL WATER	0 71 62	0 0 0	0.0	NO. PERFORMED: 170 NO. VIOLATIONS: 5	NO. PERFORMED: 71 NO. VIOLATIONS: 0
COUNTY: 15 - COCKE							
TOTAL ESTABLISHMENTS: INSPECTED:	48 47	TYPE TEST	NO. PERFORMED	NO. FAIL	% FAIL ====	LABEL VERIFICATIONS	FILL ID VERIFICATIONS
VIOLATION NOTICES: STOP SALES:	5 0	ALCOHOL VISUAL WATER	0 157 157	0 0 0	0.0 0.0 0.0	NO. PERFORMED: 759 NO. VIOLATIONS: 0	NO. PERFORMED: 157 NO. VIOLATIONS: 5
COUNTY: 18 - CUMBERI	AND						
TOTAL ESTABLISHMENTS:	66 64	TYPE TEST	NO. PERFORMED	NO. FAIL	% FAIL ====	LABEL VERIFICATIONS	FILL ID VERIFICATIONS
VIOLATION NOTICES: STOP SALES:	15 2	ALCOHOL VISUAL WATER	0 246 245	0 1 2	0.0 0.4 0.8	NO. PERFORMED: 1079 NO. VIOLATIONS: 2	NO. PERFORMED: 246 NO. VIOLATIONS: 12

COUNTY: 25 - FENTRES	SS		NO.	NO.	્ર		
TOTAL ESTABLISHMENTS: INSPECTED:	22 22	TYPE TEST	PERFORMED	FAIL	FAIL ====	LABEL VERIFICATIONS	FILL ID VERIFICATIONS
VIOLATION NOTICES: STOP SALES:	5	ALCOHOL VISUAL WATER	0 86 83	0 0 3	0.0 0.0 3.6	NO. PERFORMED: 260 NO. VIOLATIONS: 0	NO. PERFORMED: 86 NO. VIOLATIONS: 5
COUNTY: 29 - GRAINGE	ER		NO	110	%		
TOTAL ESTABLISHMENTS: INSPECTED:	25 25	TYPE TEST	NO. PERFORMED	NO. FAIL	FAIL	LABEL VERIFICATIONS	FILL ID VERIFICATIONS
VIOLATION NOTICES: STOP SALES:	5 0	ALCOHOL VISUAL WATER	0 67 67	0 0 0	0.0 0.0 0.0	NO. PERFORMED: 212 NO. VIOLATIONS: 0	NO. PERFORMED: 67 NO. VIOLATIONS: 5
COUNTY: 30 - GREENE							
TOTAL ESTABLISHMENTS:	69 68	TYPE TEST	NO. PERFORMED	NO. FAIL	% FAIL ====	LABEL VERIFICATIONS	FILL ID VERIFICATIONS
VIOLATION NOTICES: STOP SALES:	5	ALCOHOL VISUAL WATER	0 253 253	0 0 0	0.0	NO. PERFORMED: 1111 NO. VIOLATIONS: 0	NO. PERFORMED: 253 NO. VIOLATIONS: 5
SIOF SALES:	O	WAILK	233	U	0.0		
			NO	NO	<u>ૄ</u>		
TOTAL ESTABLISHMENTS:	54 53	TYPE TEST	NO. PERFORMED	NO. FAIL	% FAIL ====	LABEL VERIFICATIONS	FILL ID VERIFICATIONS
TOTAL ESTABLISHMENTS: INSPECTED: VIOLATION NOTICES: STOP SALES:	54 53 0 0	TYPE TEST ===================================		FAIL		LABEL VERIFICATIONS ====================================	FILL ID VERIFICATIONS NO. PERFORMED: 177 NO. VIOLATIONS: 0
INSPECTED: VIOLATION NOTICES:	53	====== ALCOHOL VISUAL	PERFORMED ====== 0 177	FAIL ==== 0 0	FAIL ==== 0.0 0.0	NO. PERFORMED: 871	NO. PERFORMED: 177
INSPECTED: VIOLATION NOTICES: STOP SALES:	53	ALCOHOL VISUAL WATER	PERFORMED ======= 0 177 166 NO. PERFORMED =======	FAIL ==== 0 0 0 0 NO. FAIL	FAIL ==== 0.0 0.0 0.0 0.0 % FAIL ====	NO. PERFORMED: 871 NO. VIOLATIONS: 0  LABEL VERIFICATIONS	NO. PERFORMED: 177 NO. VIOLATIONS: 0  FILL ID VERIFICATIONS
INSPECTED:  VIOLATION NOTICES:     STOP SALES:  COUNTY: 33 - HAMILTO  TOTAL ESTABLISHMENTS:	53 0 0 0	ALCOHOL VISUAL WATER	PERFORMED  0 177 166  NO. PERFORMED	FAIL ==== 0 0 0 0 NO. FAIL	FAIL ==== 0.0 0.0 0.0	NO. PERFORMED: 871 NO. VIOLATIONS: 0	NO. PERFORMED: 177 NO. VIOLATIONS: 0  FILL ID VERIFICATIONS
INSPECTED:  VIOLATION NOTICES: STOP SALES:  COUNTY: 33 - HAMILTO  TOTAL ESTABLISHMENTS: INSPECTED:  VIOLATION NOTICES:	53 0 0 0 DN 201 198 0 0	ALCOHOL VISUAL WATER  TYPE TEST ======= ALCOHOL VISUAL	PERFORMED ======= 0 177 166  NO. PERFORMED ======= 0 711 708	FAIL ==== 0 0 0 NO. FAIL === 0 0 0	FAIL ==== 0.0 0.0 0.0 % FAIL ==== 0.0 0.0 0.0	NO. PERFORMED: 871 NO. VIOLATIONS: 0  LABEL VERIFICATIONS	NO. PERFORMED: 177 NO. VIOLATIONS: 0  FILL ID VERIFICATIONS
INSPECTED:  VIOLATION NOTICES:     STOP SALES:  COUNTY: 33 - HAMILTO  TOTAL ESTABLISHMENTS:     INSPECTED:  VIOLATION NOTICES:     STOP SALES:	53 0 0 0 DN 201 198 0 0	ALCOHOL VISUAL WATER  TYPE TEST ======= ALCOHOL VISUAL	PERFORMED ======= 0 177 166  NO. PERFORMED ======= 0 711	FAIL ==== 0 0 0 NO. FAIL ==== 0 0	FAIL ==== 0.0 0.0 % FAIL ==== 0.0 0.0	NO. PERFORMED: 871 NO. VIOLATIONS: 0  LABEL VERIFICATIONS	NO. PERFORMED: 177 NO. VIOLATIONS: 0  FILL ID VERIFICATIONS

COUNTY: 37 - HAWKINS				
	NO.	NO. %		
TOTAL ESTABLISHMENTS: 40	TYPE TEST PERFORMED		LABEL VERIFICATIONS	FILL ID VERIFICATIONS
INSPECTED: 40	ALCOHOL 0	0 0.0	NO. PERFORMED: 622	======================================
VIOLATION NOTICES: 0	VISUAL 145	0 0.0	NO. VIOLATIONS: 0	NO. VIOLATIONS: 0
STOP SALES: 0	WATER 107	0 0.0		
COUNTY: 44 - JACKSON	MO	370 0		
TOTAL ESTABLISHMENTS: 14	NO. TYPE TEST PERFORMED	NO. % FAIL FAIL	LABEL VERIFICATIONS	FILL ID VERIFICATIONS
INSPECTED: 14	=======================================		==============	=======================================
	ALCOHOL 0	0.0	NO. PERFORMED: 104	NO. PERFORMED: 49
VIOLATION NOTICES: 0	VISUAL 49	0 0.0	NO. VIOLATIONS: 0	NO. VIOLATIONS: 0
STOP SALES: 0	WATER 48	0 0.0		
COUNTY: 45 - JEFFERSON				
	NO.	NO. %		
TOTAL ESTABLISHMENTS: 40	TYPE TEST PERFORMED	FAIL FAIL	LABEL VERIFICATIONS	FILL ID VERIFICATIONS
INSPECTED: 38	=======================================		=======================================	
VIOLATION NOTICES: 2	ALCOHOL 0	0 0.0	NO. PERFORMED: 814	NO. PERFORMED: 140 NO. VIOLATIONS: 2
VIOLATION NOTICES: 2 STOP SALES: 0	VISUAL 140 WATER 139	0 0.0	NO. VIOLATIONS: 0	NO. VIOLATIONS: 2
BIOI BALLBY	WATER	0 0.0		
COUNTY: 46 - JOHNSON				
	NO.	NO. %		
TOTAL ESTABLISHMENTS: 16 INSPECTED: 16	TYPE TEST PERFORMED		LABEL VERIFICATIONS	FILL ID VERIFICATIONS
INSPECTED: 10	ALCOHOL 0	0 0.0	NO. PERFORMED: 236	NO. PERFORMED: 66
VIOLATION NOTICES: 0	VISUAL 66	0.0	NO. VIOLATIONS: 0	NO. VIOLATIONS: 0
STOP SALES: 0	WATER 26	0 0.0		
COLIMINA 47 IZMOV				
COUNTY: 47 - KNOX	NO.	NO. %		
TOTAL ESTABLISHMENTS: 271	TYPE TEST PERFORMED		LABEL VERIFICATIONS	FILL ID VERIFICATIONS
INSPECTED: 265			DADED VERTICATIONS	
	=======================================	==== ====	======================================	=======================================
	ALCOHOL 0	0 0.0	======================================	NO. PERFORMED: 957
VIOLATION NOTICES: 79	ALCOHOL 0 VISUAL 957	0 0.0 0 0.0	=======================================	
VIOLATION NOTICES: 79 STOP SALES: 22	ALCOHOL 0	0 0.0	======================================	NO. PERFORMED: 957
	ALCOHOL 0 VISUAL 957 WATER 956	0 0.0 0 0.0 23 2.4	======================================	NO. PERFORMED: 957
STOP SALES: 22 COUNTY: 53 - LOUDON	ALCOHOL 0 VISUAL 957 WATER 956	0 0.0 0 0.0 23 2.4	NO. PERFORMED: 5898 NO. VIOLATIONS: 48	NO. PERFORMED: 957 NO. VIOLATIONS: 30
STOP SALES: 22  COUNTY: 53 - LOUDON  TOTAL ESTABLISHMENTS: 44	ALCOHOL 0 VISUAL 957 WATER 956  NO. TYPE TEST PERFORMED	0 0.0 0 0.0 23 2.4 NO. % FAIL FAIL	NO. PERFORMED: 5898 NO. VIOLATIONS: 48  LABEL VERIFICATIONS	NO. PERFORMED: 957 NO. VIOLATIONS: 30  FILL ID VERIFICATIONS
STOP SALES: 22 COUNTY: 53 - LOUDON	ALCOHOL 0 VISUAL 957 WATER 956  NO. TYPE TEST PERFORMED	NO. % FAIL FAIL ====	NO. PERFORMED: 5898 NO. VIOLATIONS: 48  LABEL VERIFICATIONS	NO. PERFORMED: 957 NO. VIOLATIONS: 30  FILL ID VERIFICATIONS
STOP SALES: 22  COUNTY: 53 - LOUDON  TOTAL ESTABLISHMENTS: 44	ALCOHOL 0 VISUAL 957 WATER 956  NO. TYPE TEST PERFORMED	0 0.0 0 0.0 23 2.4 NO. % FAIL FAIL	NO. PERFORMED: 5898 NO. VIOLATIONS: 48  LABEL VERIFICATIONS	NO. PERFORMED: 957 NO. VIOLATIONS: 30  FILL ID VERIFICATIONS
STOP SALES: 22  COUNTY: 53 - LOUDON  TOTAL ESTABLISHMENTS: 44 INSPECTED: 43	ALCOHOL 0 VISUAL 957 WATER 956  NO. TYPE TEST PERFORMED ======= ALCOHOL 0	0 0.0 0 0.0 23 2.4 NO. % FAIL FAIL ==== 0 0.0	NO. PERFORMED: 5898 NO. VIOLATIONS: 48  LABEL VERIFICATIONS  NO. PERFORMED: 733	NO. PERFORMED: 957 NO. VIOLATIONS: 30  FILL ID VERIFICATIONS NO. PERFORMED: 137

COUNTY: 54 - MCMINN			NO.	NO.	%		
TOTAL ESTABLISHMENTS:	5(	TYPE TEST	PERFORMED	FAIL	FAIL	LABEL VERIFICATIONS	FILL ID VERIFICATIONS
INSPECTED:	49	) ======	=======	====	====	============	=======================================
		ALCOHOL	0	0	0.0	NO. PERFORMED: 908	NO. PERFORMED: 166
VIOLATION NOTICES:	0	VISUAL	166	0	0.0	NO. VIOLATIONS: 0	NO. VIOLATIONS: 0
STOP SALES:	0	WATER	166	0	0.0		
COUNTY: 61 - MEIGS							
			NO.	NO.	8		
TOTAL ESTABLISHMENTS: INSPECTED:	15 14	· · · · · · · · · · · · · · · · · · ·	PERFORMED	FAIL	FAIL	LABEL VERIFICATIONS	FILL ID VERIFICATIONS
INSPECTED:	1.	ALCOHOL	0	0	0.0	NO. PERFORMED: 137	NO. PERFORMED: 47
VIOLATION NOTICES:	24	VISUAL	47	0	0.0	NO. VIOLATIONS: 24	NO. VIOLATIONS: 0
STOP SALES:	0	WATER	47	0	0.0		
COUNTY: 62 - MONROE							
000111 02 110111102			NO.	NO.	%		
TOTAL ESTABLISHMENTS:	49	TYPE TEST	PERFORMED	FAIL	FAIL	LABEL VERIFICATIONS	FILL ID VERIFICATIONS
INSPECTED:	49	) ======	=======	====	====	=======================================	=======================================
		ALCOHOL	0	0	0.0	NO. PERFORMED: 859	NO. PERFORMED: 155
VIOLATION NOTICES:	0	VISUAL	155	0	0.0	NO. VIOLATIONS: 0	NO. VIOLATIONS: 0
STOP SALES:	0	WATER	155	0	0.0		
COUNTY: 65 - MORGAN							
			NO.	NO.	용		
TOTAL ESTABLISHMENTS:	23		PERFORMED	FAIL	FAIL	LABEL VERIFICATIONS	FILL ID VERIFICATIONS
INSPECTED:	22	2 ======	=======	====	====	=======================================	=======================================
		ALCOHOL	0	0	0.0	NO. PERFORMED: 136	NO. PERFORMED: 69
VIOLATION NOTICES:	7	VISUAL	69	0	0.0	NO. VIOLATIONS: 3	NO. VIOLATIONS: 4
STOP SALES:	0	WATER	65	0	0.0		
COUNTY: 67 - OVERTOR	1						
			NO.	NO.	용		
TOTAL ESTABLISHMENTS:	33		PERFORMED	FAIL	FAIL	LABEL VERIFICATIONS	FILL ID VERIFICATIONS
INSPECTED:	32	=	=======	====	====	=======================================	=======================================
	_	ALCOHOL	0	0	0.0	NO. PERFORMED: 347	NO. PERFORMED: 108
VIOLATION NOTICES:	2	VISUAL WATER	108 108	0	0.0	NO. VIOLATIONS: 0	NO. VIOLATIONS: 2
STOP SALES:							

COUNTY: 69 - PICKET	Γ		MO	NO	%		
TOTAL ESTABLISHMENTS: INSPECTED:	12 12	TYPE TEST	NO. PERFORMED	NO. FAIL	FAIL	LABEL VERIFICATIONS	FILL ID VERIFICATIONS
VIOLATION NOTICES: STOP SALES:	0	ALCOHOL VISUAL WATER	0 36 36	0 0 1	0.0 0.0 2.8	NO. PERFORMED: 159 NO. VIOLATIONS: 0	NO. PERFORMED: 36 NO. VIOLATIONS: 0
COUNTY: 70 - POLK			NO.	NO.	%		
TOTAL ESTABLISHMENTS: INSPECTED:	21 20	TYPE TEST	PERFORMED	FAIL ====	FAIL ==== 0.0	LABEL VERIFICATIONS  NO. PERFORMED: 305	FILL ID VERIFICATIONS NO. PERFORMED: 73
VIOLATION NOTICES: STOP SALES:	0	ALCOHOL VISUAL WATER	73 73	0	0.0	NO. PERFORMED: 305 NO. VIOLATIONS: 0	NO. VIOLATIONS: 0
COUNTY: 71 - PUTNAM							
TOTAL ESTABLISHMENTS: INSPECTED:	70 70	TYPE TEST	NO. PERFORMED	NO. FAIL	% FAIL ====	LABEL VERIFICATIONS	FILL ID VERIFICATIONS
VIOLATION NOTICES: STOP SALES:	11 3	ALCOHOL VISUAL WATER	0 264 263	0 0 3	0.0 0.0 1.1	NO. PERFORMED: 1371 NO. VIOLATIONS: 7	NO. PERFORMED: 264 NO. VIOLATIONS: 4
COUNTY: 72 - RHEA							
TOTAL ESTABLISHMENTS: INSPECTED:	38 37	TYPE TEST	NO. PERFORMED	NO. FAIL	% FAIL ====	LABEL VERIFICATIONS	FILL ID VERIFICATIONS
VIOLATION NOTICES: STOP SALES:	0	ALCOHOL VISUAL WATER	0 112 112	0 0 0	0.0 0.0 0.0	NO. PERFORMED: 470 NO. VIOLATIONS: 0	NO. PERFORMED: 112 NO. VIOLATIONS: 0
COUNTY: 73 - ROANE							
TOTAL ESTABLISHMENTS: INSPECTED:	54 52	TYPE TEST	NO. PERFORMED	NO. FAIL	FAIL	LABEL VERIFICATIONS	FILL ID VERIFICATIONS
VIOLATION NOTICES: STOP SALES:	12	ALCOHOL VISUAL WATER	0 174 173	0 0 3	0.0 0.0 1.7	NO. PERFORMED: 828 NO. VIOLATIONS: 9	NO. PERFORMED: 174 NO. VIOLATIONS: 3
COUNTY: 76 - SCOTT							
TOTAL ESTABLISHMENTS: INSPECTED:	27 27	TYPE TEST	NO. PERFORMED	NO. FAIL	% FAIL ====	LABEL VERIFICATIONS	FILL ID VERIFICATIONS
VIOLATION NOTICES: STOP SALES:	0 0	ALCOHOL VISUAL WATER	0 94 94	0 0 0	0.0 0.0 0.0	NO. PERFORMED: 302 NO. VIOLATIONS: 0	NO. PERFORMED: 94 NO. VIOLATIONS: 0

COUNTY: 77 - SEQUATO	HIE		NO	110	0		
TOTAL ESTABLISHMENTS: INSPECTED:	13 13	TYPE TEST	NO. PERFORMED	NO. FAIL	% FAIL ====	LABEL VERIFICATIONS	FILL ID VERIFICATIONS
VIOLATION NOTICES: STOP SALES:	0	ALCOHOL VISUAL WATER	0 54 54	0 0	0.0	NO. PERFORMED: 167 NO. VIOLATIONS: 0	NO. PERFORMED: 54 NO. VIOLATIONS: 0
	U	WAIER	54	U	0.0		
COUNTY: 78 - SEVIER			NO.	NO.	%		
TOTAL ESTABLISHMENTS: INSPECTED:	86 82	TYPE TEST	PERFORMED	FAIL	FAIL	LABEL VERIFICATIONS	FILL ID VERIFICATIONS
VIOLATION NOTICES: STOP SALES:	3	ALCOHOL VISUAL WATER	0 294 294	0 0 0	0.0 0.0 0.0	NO. PERFORMED: 1748 NO. VIOLATIONS: 0	NO. PERFORMED: 294 NO. VIOLATIONS: 3
COUNTY: 82 - SULLIVA	N						
TOTAL ESTABLISHMENTS:	98	TYPE TEST	NO. PERFORMED	NO. FAIL	% FAIL	LABEL VERIFICATIONS	FILL ID VERIFICATIONS
INSPECTED: VIOLATION NOTICES:	96	ALCOHOL VISUAL	====== 0 377	0	0.0	NO. PERFORMED: 1796 NO. VIOLATIONS: 0	NO. PERFORMED: 377 NO. VIOLATIONS: 2
STOP SALES:	0	WATER	133	0	0.0	NO. VIOLATIONS.	NO. VIOLATIONS: Z
COUNTY: 86 - UNICOI							
TOTAL ESTABLISHMENTS: INSPECTED:	16 16	TYPE TEST	NO. PERFORMED	NO. FAIL	FAIL	LABEL VERIFICATIONS	FILL ID VERIFICATIONS
VIOLATION NOTICES: STOP SALES:	9	ALCOHOL VISUAL WATER	0 72 31	0 0 0	0.0 0.0 0.0	NO. PERFORMED: 241 NO. VIOLATIONS: 0	NO. PERFORMED: 72 NO. VIOLATIONS: 9
COUNTY: 87 - UNION							
TOTAL ESTABLISHMENTS: INSPECTED:	23 23	TYPE TEST	NO. PERFORMED	NO. FAIL	% FAIL ====	LABEL VERIFICATIONS	FILL ID VERIFICATIONS
VIOLATION NOTICES: STOP SALES:	0	ALCOHOL VISUAL WATER	0 65 63	0 0 3	0.0 0.0 4.8	NO. PERFORMED: 245 NO. VIOLATIONS: 0	NO. PERFORMED: 65 NO. VIOLATIONS: 0

COUNTY: 88 - VAN BUR	EN						
			NO.	NO.	용		
TOTAL ESTABLISHMENTS:	7	TYPE TEST	PERFORMED	FAIL	FAIL	LABEL VERIFICATIONS	FILL ID VERIFICATIONS
INSPECTED:	7	=======	=======	====	====	==============	=======================================
		ALCOHOL	0	0	0.0	NO. PERFORMED: 71	NO. PERFORMED: 24
VIOLATION NOTICES:	0	VISUAL	24	0	0.0	NO. VIOLATIONS: 0	NO. VIOLATIONS: 0
STOP SALES:	1	WATER	24	1	4.2		
COUNTY: 90 - WASHING	TON						
			NO.	NO.	용		
TOTAL ESTABLISHMENTS:	86	TYPE TEST	PERFORMED	FAIL	FAIL	LABEL VERIFICATIONS	FILL ID VERIFICATIONS
INSPECTED:	85	=======	=======	====	====	==============	=======================================
		ALCOHOL	0	0	0.0	NO. PERFORMED: 1480	NO. PERFORMED: 337
VIOLATION NOTICES:	5	VISUAL	337	0	0.0	NO. VIOLATIONS: 0	NO. VIOLATIONS: 5
STOP SALES:	0	WATER	122	0	0.0		
COUNTY: 93 - WHITE							
			NO.	NO.	용		
TOTAL ESTABLISHMENTS:	29	TYPE TEST	PERFORMED	FAIL	FAIL	LABEL VERIFICATIONS	FILL ID VERIFICATIONS
INSPECTED:	28	=======	=======	====	====	=======================================	=======================================
		ALCOHOL	0	0	0.0	NO. PERFORMED: 465	NO. PERFORMED: 102
VIOLATION NOTICES:	6	VISUAL	102	1	1.0	NO. VIOLATIONS: 1	NO. VIOLATIONS: 5
STOP SALES:	4	WATER	98	3	3.1		2.2.1

KEROSENE & MOTOR FUEL INSPECTION SUMMARY
CLIENT 25 - TENNESSEE DEPT OF AGRICULTURE
REGION 3 - EAST TENNESSEE
FROM 07/01/04 - THRU 06/30/05

TOTAL ESTABLISHMENTS:	2032 1991	TYPE TEST	NO. PERFORMED	NO. FAIL	% FAIL ====	LABEL VERIFICATIONS	FILL ID VERIFICATIONS
		ALCOHOL	0	0	0.0	NO. PERFORMED: 35107	NO. PERFORMED: 7118
VIOLATION NOTICES:	237	VISUAL	7118	2	0.0	NO. VIOLATIONS: 113	NO. VIOLATIONS: 122
STOP SALES:	42	WATER	6395	42	0.7		

## KEROSENE & MOTOR FUEL INSPECTION SUMMARY CLIENT 25 - TENNESSEE DEPT OF AGRICULTURE FROM 07/01/04 - THRU 06/30/05

		NO.	NO.	%		
TOTAL ESTABLISHMENTS: 4761	TYPE TEST	PERFORMED	FAIL	FAIL	LABEL VERIFICATIONS	FILL ID VERIFICATIONS
INSPECTED: 4684	=======	=======	====	====	=======================================	=======================================
	ALCOHOL	0	0	0.0	NO. PERFORMED: 85881	NO. PERFORMED: 16861
VIOLATION NOTICES: 974	VISUAL	16861	8	0.0	NO. VIOLATIONS: 274	NO. VIOLATIONS: 680
STOP SALES: 128	WATER	15660	140	0.9		